

25 November 2020

| | Total | City | | | | | | | | | |
|------------|----------|---------|---------------|---------------|--------------|--------------|----------------|----------------|--------|--|--|
| | TOLAI | Seoul | Busan | Daegu | Incheon | Gwangju | Daejeon | Ulsan | Sejong | | |
| New | 363 | 139 | 18 | 5 | 39 | 14 | 4 | 3 | 0 | | |
| Cumulative | 27,263 | 7,375 | 595 | 7,125 | 1,158 | 558 | 426 | 127 | 69 | | |
| | | | | | Province | | | | | | |
| | Gyeonggi | Gangwon | Chung- buk | Chung- nam | Jeon- buk | Jeon- nam | Gyeong- buk | Gyeong- nam | Jeju | | |
| New | 77 | 12 | 3 | 18 | 8 | 8 | 2 | 10 | 3 | | |
| Cumulative | 5,822 | 538 | 179 | 733 | 195 | 323 | 1,594 | 396 | 50 | | |

Local transmission cases as of 0:00 today (cumulative since 3 January 2020)

Imported cases, as of 0:00 today (cumulative since 3 January 2020)

| | Region/Country | | | | | | | | confirmed | Nationality | |
|-------|----------------|--------|------------------|---------|---------|--------|---------|-------------------|-----------|-------------|---------|
| | Total | China | Asia ex-China | Europe | America | Africa | Oceania | Point of Entry | Community | Korean | Other |
| New | 19 | 0 | 6 | 3 | 9 | 1 | 0 | 7 | 12 | 9 | 10 |
| Tatal | 4 470 | 27 | 2,198 | 795 | 1,302 | 132 | 18 | 2,132 | 2,340 | 2,405 | 2,067 |
| Total | 4,472 | (0.6%) | (49.1%) | (17.8%) | (29.1%) | (3.0%) | (0.4%) | (47.7%) | (52.3%) | (53.8%) | (46.2%) |

* Asia excluding China: Russia 2, Azerbaijan 2, Indonesia 1, UAE 1

Europe: Denmark 2, Hungary 1

America: US 8, Canada 1

Africa: Ethiopia 1

Case status, as of 0:00 today (cumulative since 3 January 2020)

| | Discharged from isolation | Under isolation | Severe/critical cases | Deceased | |
|----------------------------------|---------------------------|-----------------|-----------------------|----------|--|
| As of 0:00 24 November (Tues) | 26,722 | 4,121 | 79 | 510 | |
| As of 0:00 25 November (Wed) | 26,825 | 4,397 | 81 | 513 | |
| Difference | (+)103 | (+)276 | (+)2 | (+)3 | |

* Based on case data reported to the KDCA

** Severe/Critical: patients treated with high flow oxygen therapy, mechanical ventilator, ECMO (Extracorporeal Membrane Oxygenation), CRRT (Continuous Renal Replacement Therapy)

X Figures subject to correction based on findings from epidemiological investigations



25 November 2020

Recent major local clusters as of 12:00 today

| Location | Cluster | New cases | Total cases |
|----------------------------------|----------------------|-----------|-------------|
| Seoul Seocho-gu | Sauna II | 16 | 39 |
| Seoul Dongdaemun-gu / Mapo-gu | High school / church | 15 | 114 |
| Seoul Seocho-gu | Sauna I | 9 | 71 |
| Seoul Seocho-gu | Religious facility | 13 | 25 |
| Seoul Gangseo-gu | Hospital/clinic | 5 | 39 |
| Incheon Yeonsu-gu | Night pub | 9 | 36 |
| Gyeonggi Yongin-si | Kids cafe | 7 | 80 |
| Gyeonggi | Social travel group | 10 | 11 |
| Jeonbuk Iksan-si | University hospital | 5 | 39 |
| Gwanju | Prison | 16 | 17 |
| Busan/Ulsan | Jangu lessons | 23 | 47 |
| Gyeongnam Jinju-si | Group training | 18 | 19 |

* The specific figures may differ from the daily reported statistics or figures disclosed by local municipalities due to factors such as report timing and differences in the time period considered

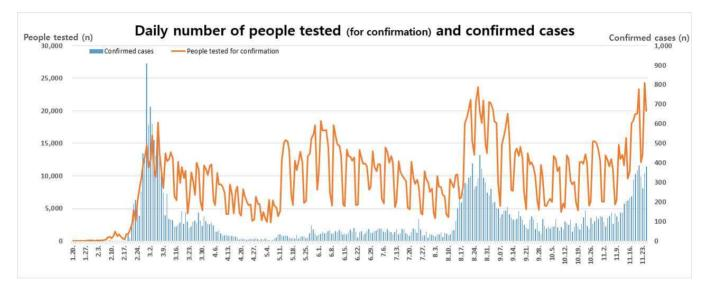


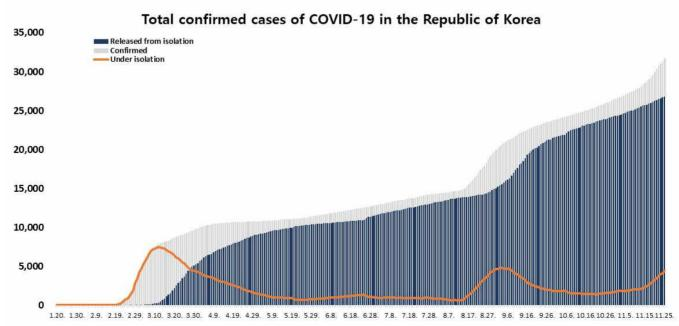
| Period | | | Tested positiv | e (PCR) | | Tocting in | Tested negative | |
|----------------------------------|-----------|-----------|---------------------------|--------------------|----------|------------|-----------------|--|
| (since 3 Jan) | Total | Confirmed | Discharged from isolation | Under isolation | Deceased | | (PCR) | |
| As of 0:00 24 November (Tues) | 2,946,399 | 31,353 | 26,722 | 4,121 | 510 | 57,769 | 2,857,277 | |
| As of 0:00 25 November (Wed) | 2,966,405 | 31,735 | 26,825 | 4,397 | 513 | 55,838 | 2,878,832 | |
| Difference | +20,006 | +382 | +103 | +276 | +3 | -1,931 | +21,555 | |

Overall case and test status as of 0:00 today (cumulative since 3 January 2020)

* Based on case data reported to the KDCA

** Testing in progress includes number of completed tests with negative results that are being recorded with delays % Figures subject to correction based on findings from epidemiological investigations







| Region | New | cases | Total cases | (%) | Incidence rate* | | |
|---------------------|--------|----------|-------------|------------|-----------------|--|--|
| | Local | Imported | | (10) | (per 100,000) | | |
| Seoul | 139 | 3 | 7,900 | (24.89) | 81.16 | | |
| Busan | 18 | 0 | 661 | (2.08) | 19.37 | | |
| Daegu | 5 | 0 | 7,223 | (22.76) | 296.45 | | |
| Incheon | 39 | 1 | 1,286 | (4.05) | 43.50 | | |
| Gwangju | 14 0 | | 632 | (1.99) | 43.39 | | |
| Daejeon | on 4 0 | | 464 | (1.46) | 31.48 | | |
| Ulsan | in 3 0 | | 178 | (0.56) | 15.52 | | |
| Sejong | ng 0 0 | | 89 | (0.28) | 26.00 | | |
| Gyeonggi | 77 | 5 | 6,681 | (21.05) | 50.42 | | |
| Gangwon | 12 | 1 | 575 | (1.81) | 37.32 | | |
| Chungbuk | 3 | 0 | 231 | 231 (0.73) | | | |
| Chungnam | 18 | 0 | 817 | (2.57) | 38.49 | | |
| Jeonbuk | 8 | 0 | 252 | (0.79) | 13.87 | | |
| Jeonnam | 8 | 0 | 373 | (1.18) | 20.00 | | |
| Gyeongbuk | 2 | 1 | 1,679 | (5.29) | 63.06 | | |
| Gyeongnam | 10 | 1 | 492 | (1.55) | 14.64 | | |
| Jeju | 3 | 0 | 70 | (0.22) | 10.44 | | |
| Border Screening | 0 | 7 | 2,132 | (6.72) | - | | |
| Total | 363 | 19 | 31,735 | (100) | 61.21 | | |

Regional distribution of cases as of 0:00 today (cumulative since 3 January 2020)

* Total (cumulative) number of cases reported since January 2020 of region / Population of region (based on resident registration data of the Ministry of the Interior as of January 2020)

* Incidence rate based on the number of confirmed cases with the address of the reporting institution



25 November 2020

| | | New cases | (%) | Total cases | (%) | Incidence rate* (per 100,000) |
|-------|-------------|-----------|---------|-------------|---------|----------------------------------|
| Total | | 382 | (100) | 31,735 | (100) | 61.21 |
| Sex | Male | 206 | (53.93) | 15,079 | (47.52) | 58.30 |
| Sex | Female | 176 | (46.07) | 16,656 | (52.48) | 64.10 |
| | 80 or above | 10 | (2.62) | 1,344 | (4.24) | 70.77 |
| | 70-79 | 24 | (6.28) | 2,487 | (7.84) | 68.95 |
| | 60-69 | 46 | (12.04) | 4,915 | (15.49) | 77.47 |
| | 50-59 | 72 | (18.85) | 5,770 | (18.18) | 66.57 |
| Age | 40-49 | 75 | (19.63) | 4,406 | (13.88) | 52.52 |
| | 30-39 | 61 | (15.97) | 4,044 | (12.74) | 57.40 |
| | 20-29 | 52 | (13.61) | 6,040 | (19.03) | 88.74 |
| | 10-19 | 31 | (8.12) | 1,825 | (5.75) | 36.94 |
| | 0-9 | 11 | (2.88) | 904 | (2.85) | 21.79 |

Confirmed cases by gender and age group

* Total (cumulative) number of cases reported since January 2020 by sex and age / Population by sex and age (based on resident registration data of the Ministry of the Interior as of January 2020)

| Deaths by gender and age group | | | | | | | | | |
|--------------------------------|-------------|--------|---------|--------|---------|---------------|--|--|--|
| | | New | (%) | Total | (%) | Case fatality | | | |
| | | deaths | () | deaths | () | rate (%) | | | |
| Total | | 3 | (100) | 513 | (100) | 1.62 | | | |
| Sex | Male | 1 | (33.33) | 269 | (52.44) | 1.78 | | | |
| Sex | Female | 2 | (66.67) | 244 | (47.56) | 1.46 | | | |
| | 80 or above | 0 | (0.00) | 256 | (49.90) | 19.05 | | | |
| | 70-79 | 2 | (66.67) | 165 | (32.16) | 6.63 | | | |
| | 60-69 | 1 | (33.33) | 62 | (12.09) | 1.26 | | | |
| | 50-59 | 0 | (0.00) | 24 | (4.68) | 0.42 | | | |
| Age | 40-49 | 0 | (0.00) | 4 | (0.78) | 0.09 | | | |
| | 30-39 | 0 | (0.00) | 2 | (0.39) | 0.05 | | | |
| | 20-29 | 0 | (0.00) | 0 | (0.00) | 0.00 | | | |
| | 10-19 | 0 | (0.00) | 0 | (0.00) | 0.00 | | | |
| | 0-9 | 0 | (0.00) | 0 | (0.00) | 0.00 | | | |

Deaths by gender and age group

* Case fatality rate (CFR) = Number of deaths / Number of confirmed cases x 100



25 November 2020

| | AGE DISTRIBUTION OF SEVERE/CRITICAL CASES | | | | | | | | | | | | | |
|-------|---|--------|--------|--------|--------|--------|--------|--------|--------|--------|--------|--------|--------|--------|
| | 11.12. | 11.13. | 11.14. | 11.15. | 11.16. | 11.17. | 11.18. | 11.19. | 11.20. | 11.21. | 11.22. | 11.23. | 11.24. | 11.25. |
| Total | 53 | 50 | 54 | 56 | 55 | 60 | 67 | 79 | 84 | 86 | 87 | 79 | 79 | 81 |

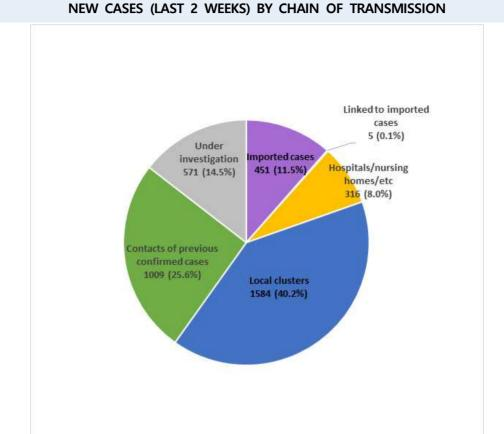
| | Severe/Critical | (| % |) |
|--------------|-----------------|---|-------|---|
| Total | 81 | (| 100.0 |) |
| 80 and above | 18 | (| 22.2 |) |
| 70-79 | 29 | (| 35.8 |) |
| 60-69 | 25 | (| 30.9 |) |
| 50-59 | 4 | (| 4.9 |) |
| 40-49 | 3 | (| 3.7 |) |
| 30-39 | 2 | (| 2.5 |) |
| 20-29 | 0 | (| 0.0 |) |
| 10-19 | 0 | (| 0.0 |) |
| 0-9 | 0 | (| 0.0 |) |

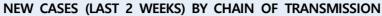
* Severe/Critical: patients treated with high flow oxygen therapy, mechanical ventilator, ECMO (Extracorporeal Membrane Oxygenation), CRRT (Continuous Renal Replacement Therapy)

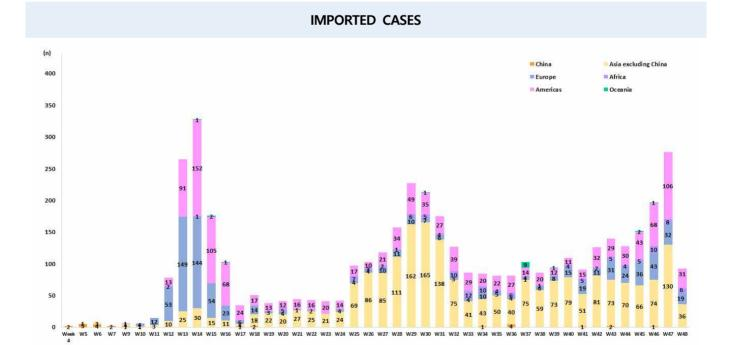
* ICU treatment is decided based on the need for intensive care based on factors such as clinical condition and presence of any underlying medical condition and may differ from severe and critical case classification criteria. The number of severe/critical cases may not match the number of patients in ICU.



25 November 2020









25 November 2020

REGIONAL DISTRIBUTION AND EPIDEMIOLOGICAL LINKS OF CONFIRMED CASES

| | | | | Cl | usters | 1 | | | | |
|-------------------|---------------|-------------------|------------------|-----------------------------|----------------------------|---------------------|-----------------|------------------------|--------------|--|
| Region | Total | Imported cases | Sub- total | Shin- cheonji cluster | Other local clusters | Imported related | Other* | Under investigation | New cases | Other major clusters |
| Seoul | 7,900 | 527 | 4,250 | 8 | 4,163 | 79 | 1,685 | 1,438 | 142 | Past large clusters: • Sarang Jeil Church (1173) |
| Busan | 661 | 66 | 442 | 12 | 375 | 55 | 86 | 67 | 18 | Aug 15 Seoul rallies (650) Nightclubs (277) |
| Daegu | 7,223 | 98 | 5,429 | 4,512 | 910 | 7 | 938 | 758 | 5 | Yongjin Woori Jeil Church (221) |
| Incheon | 1,286 | 128 | 830 | 2 | 819 | 9 | 183 | 145 | 40 | Richway (210) Guro-gu call center |
| Gwangju | 632 | 74 | 472 | 9 | 457 | 6 | 45 | 41 | 14 | (170) • Coupang fulfillment center (152) |
| Daejeon | 464 | 38 | 275 | 2 | 273 | 0 | 95 | 56 | 4 | • Gwangju door-to-door sales (150) |
| Ulsan | 178 | 51 | 84 | 16 | 64 | 4 | 27 | 16 | 3 | Newly planted churches group (119) |
| Sejong | 89 | 20 | 53 | 1 | 51 | 1 | 11 | 5 | 0 | |
| Gyeonggi | 6,681 | 859 | 3,811 | 29 | 3,714 | 68 | 1,172 | 839 | 82 | |
| Gangwon | 575 | 37 | 397 | 17 | 379 | 1 | 82 | 59 | 13 | |
| Chung- buk | 231 | 52 | 99 | 6 | 86 | 7 | 54 | 26 | 3 | |
| Chung- nam | 817 | 84 | 474 | 0 | 473 | 1 | 156 | 103 | 18 | |
| Jeonbuk | 252 | 57 | 123 | 1 | 122 | 0 | 47 | 25 | 8 | |
| Jeonnam | 373 | 50 | 241 | 1 | 238 | 2 | 56 | 26 | 8 | |
| Gyeong- buk | 1,679 | 85 | 1,244 | 565 | 679 | 0 | 205 | 145 | 3 | |
| Gyeong- nam | 492 | 96 | 333 | 32 | 298 | 3 | 27 | 36 | 11 | |
| Jeju | 70 | 20 | 16 | 0 | 15 | 1 | 24 | 10 | 3 | |
| Ports of Entry | 2,132 | 2,132 | 0 | 0 | 0 | 0 | 0 | 0 | 7 | |
| Total | 31,735 (%) | 4,474 (14.1) | 18,573 (58.5) | 5,213 (16.4) | 13,116 (41.3) | 244 (0.8) | 4,893 (15.4) | 3,795 (12.0) | 382 | |

* Includes contacts of confirmed cases X The interim classification is based on the reporting location, which may change depending on further epidemiological investigation.