

11 December 2020

Local transmission cases as of 0:00 today (cumulative since 3 January 2020)

	Total	City								
	iotai	Seoul	Busan	Daegu	Incheon	Gwangju	Daejeon	Ulsan	Sejong	
New	673	250	26	6	37	3	8	47	0	
Cumulative	35,944	10,852	1,043	7,185	1,595	690	551	341	101	
	Province									
	Gyeonggi	Gangwon	Chung- buk	Chung- nam	Jeon- buk	Jeon- nam	Gyeong- buk	Gyeong- nam	Jeju	
New	225	11	20	9	7	4	3	12	5	
Cumulative	8,175	713	436	949	421	412	1,703	698	79	

Imported cases, as of 0:00 today (cumulative since 3 January 2020)

	Region/Country							Where	confirmed	Nationality	
	Total	China	Asia ex-China	Europe	America Africa Ocean		Oceania	Point of Entry	Community	Korean	Other
New	16	0	5	3	4	4	0	7	9	5	11
Total	4.842	30	2,307**	881	1,460	146	18	2,247	2,595**	2,632	2,210**
iotai	4,042	(0.6%)	(47.6%)	(18.2%)	(30.2%)	(3.0%)	(0.4%)	(46.4%)	(53.6%)	(54.4%)	(45.6%)

^{*} Asia excluding China: Philippines 1, Indonesia 3, Russia 1, Europe: Ukraine 2, UK 1, America: US 4, Africa: Nigeria 2, Malawi 2

Case status, as of 0:00 today (cumulative since 3 January 2020)

	Discharged from isolation	Under isolation	Severe/critical cases	Deceased
As of 0:00 10 December (Thur)	30,637	8,896 ¹	172	564
As of 0:00 11 December (Fri)	31,157	9,057	169	572
Difference	(+)520	(+)161	(-)3	8(+)

^{*} Based on case data reported to the KDCA

^{**} Correction: December 10, 0:00, 1 local case (Gyeongbuk) → imported case (Asia +1 / Community +1 / Other +1)

^{**} Severe/Critical: patients treated with high flow oxygen therapy, mechanical ventilator, ECMO (Extracorporeal Membrane Oxygenation), CRRT (Continuous Renal Replacement Therapy)

^{**} Figures subject to correction based on findings from epidemiological investigations



11 December 2020

Recent major local clusters as of 12:00 today

Location	Cluster	New cases	Total cases
Seoul Eunpyeong-gu	Train station	9	10
Seoul Jongno-gu	Restaurant/singing class	12	216
Gyeonggi Suwon-si	Nursing home	7	28
Gyeonggi Anyang-si	Religious facility	39	40
Gyeonggi Bucheon-si	University hospital	10	40
Gyeonggi Gunpo-si	Day care center	26	26
Incheon Bupyeong-gu	Family / securities brokerage company	26	27
Gangwon Gangneung-si	Guitar lessons	10	11
Ulsan Nam-gu	Convalescent hospital	47	157
Gyeongnam Changwon-si	Restaurant	9	10
Gyeongnam Changwon-si	Music club	10	11

^{*} The specific figures may differ from the daily reported statistics or figures disclosed by local municipalities due to factors such as report timing and differences in the time period considered

Weekly risk assessment indicators

		Week 46 (11.8.~11.14.)	Week 47 (11.15.~11.21.)	Week 48 (11.22.~11.28.)	Week 49 (11.29.~12.05.)	
D-11	Local	122.4	255.6	400.1	487.9	
Daily average confirmed cases (n)	Imported	28.1	30.7	24.3	26.7	
commined cases (ii)	Total	150.6	286.3	424.4	514.6	
Cases with chain of tra under investigation (%)		12.7(134/1,054)	13.1(263/2,004)	14.4(428/2,971)	17.9 (643/3,602)	
Percentage under mar (Percent of new cases while under self-quara	confirmed	58.1	45.5	41.4	42.9	
New clusters		37(-3)	45(+3)	37(+20)	15	
Reproduction number	(Rt)	1.12	1.52	1.43	1.23	
Average critical/severe patients (n)		54	70	80	101	
Number of deaths (n)		15	11	19	18	
Number of ICU availal	ole	131	113	86	55	

^{*} Figures subject to change upon new findings from investigation



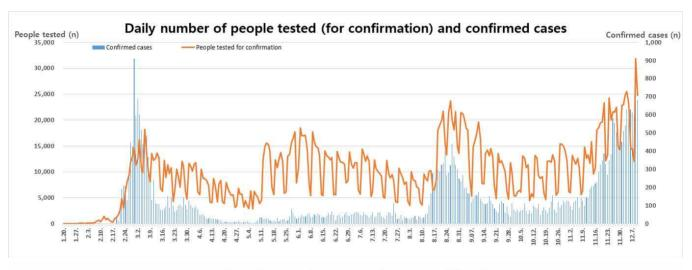
11 December 2020

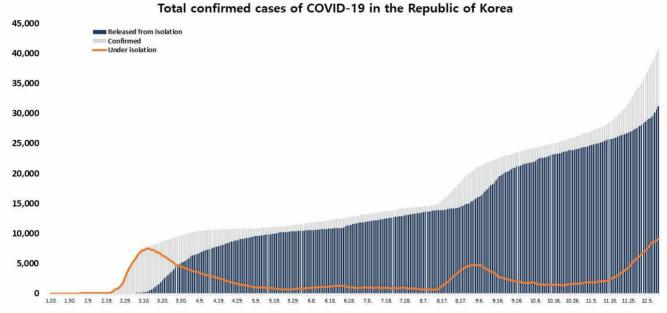
Overall case and test status as of 0:00 today (cumulative since 3 January 2020)

Period			Tested positiv	Tosting in	Tested negative			
(since 3 Jan)	Total	Confirmed	Discharged from isolation	Under isolation	Deceased		(PCR)	
As of 0:00 10 December (Thur)	3,277,948 ¹	40,097 ¹	30,637	8,896 ¹	564	72,764	3,165,087 ¹	
As of 0:00 11 December (Fri)	3,311,213	40,786	31,157	9,057	572	77,688	3,192,739	
Difference	+33,265	+689	+520	+161	+8	+4,924	+27,652	

^{*} Based on case data reported to the KDCA

^{**} Testing in progress includes number of completed tests with negative results that are being recorded with delays ** Figures subject to correction based on findings from epidemiological investigations







11 December 2020

Regional distribution of cases as of 0:00 today (cumulative since 3 January 2020)

Davien	New	cases	Total cases	(0/)	Incidence rate*
Region	Local	Imported	lotal cases	(%)	(per 100,000)
Seoul	250	2	11,426	(28.01)	117.39
Busan	26	0	1,119	(2.74)	32.80
Daegu	6	0	7,286	(17.86)	299.04
Incheon	37	0	1,737	(4.26)	58.76
Gwangju	3	0	776	(1.90)	53.27
Daejeon	8	2	592	(1.45)	40.16
Ulsan	47	0	398	(0.98)	34.70
Sejong	0	0	123	(0.30)	35.93
Gyeonggi	225	4	9,134	(22.39)	68.93
Gangwon	11	0	753	(1.85)	48.88
Chungbuk	20	0	498	(1.22)	31.14
Chungnam	9	1	1,044	(2.56)	49.19
Jeonbuk	7	0	483	(1.18)	26.58
Jeonnam	4	0	465	(1.14)	24.94
Gyeongbuk	3	0	1,797	(4.41)	67.49
Gyeongnam	12	0	801	(1.96)	23.83
Jeju	5	0	107	(0.26)	15.95
Border Screening	0	7	2,247	(5.51)	-
Total	673	16	40,786 ¹	(100)	78.67

^{*} Total (cumulative) number of cases reported since January 2020 of region / Population of region (based on resident registration data of the Ministry of the Interior as of January 2020)

^{*} Incidence rate based on the number of confirmed cases with the address of the reporting institution



11 December 2020

Confirmed cases by gender and age group

		New cases (%)		Total cases	(%)	Incidence rate*
				Total Cases	(70)	(per 100,000)
Total		689	(100)	40,786	(100)	78.67
Sex	Male	336	(48.77)	19,593	(48.04)	75.76
Sex	Female	353	(51.23)	21,193	(51.96)	81.56
	80 or above	55	(7.98)	1,786	(4.38)	94.04
	70-79	63	(9.14)	3,162	(7.75)	87.66
	60-69	102	(14.80)	6,237	(15.29)	98.31
	50-59	123	(17.85)	7,445	(18.25)	85.90
Age	40-49	102	(14.80)	5,714	(14.01)	68.11
	30-39	82	(11.90)	5,277	(12.94)	74.90
	20-29	83	(12.05)	7,395	(18.13)	108.65
	10-19	44	(6.39)	2,512	(6.16)	50.85
	0-9	35	(5.08)	1,258	(3.08)	30.32

^{*} Total (cumulative) number of cases reported since January 2020 by sex and age / Population by sex and age (based on resident registration data of the Ministry of the Interior as of January 2020)

Deaths by gender and age group

		New deaths	(%)	Total deaths	(%)	Case fatality rate (%)
Total		8	(100)	572	(100)	1.40
Cov	Male	3	(37.50)	292	(51.05)	1.49
Sex	Female	5	(62.50)	280	(48.95)	1.32
	80 or above	4	(50.00)	294	(51.40)	16.46
	70-79	1	(12.50)	178	(31.12)	5.63
	60-69	3	(37.50)	68	(11.89)	1.09
	50-59	0	(0.00)	25	(4.37)	0.34
Age	40-49	0	(0.00)	5	(0.87)	0.09
	30-39	0	(0.00)	2	(0.35)	0.04
	20-29	0	(0.00)	0	(0.00)	0.00
	10-19	0	(0.00)	0	(0.00)	0.00
	0-9	0	(0.00)	0	(0.00)	0.00

^{*} Case fatality rate (CFR) = Number of deaths / Number of confirmed cases x 100



11 December 2020

AGE DISTRIBUTION OF SEVERE/CRITICAL CASES

11.28. 11.29. 11.30. 12.1. 12.2. 12.3. 12.4. 12.5. 12.6. 12.7. 12.8. 12.9. 12.10. 12.11.

Total 78 76 76 97 101 117 116 121 125 126 134 149 172 169

	Severe/Critical	(%)
Total	169	(100.0)
80 and above	35	(20.7)
70-79	68	(40.2)
60-69	38	(22.5)
50-59	24	(14.2)
40-49	3	(1.8)
30-39	1	(0.6)
20-29	0	(0.0)
10-19	0	(0.0)
0-9	0	(0.0)

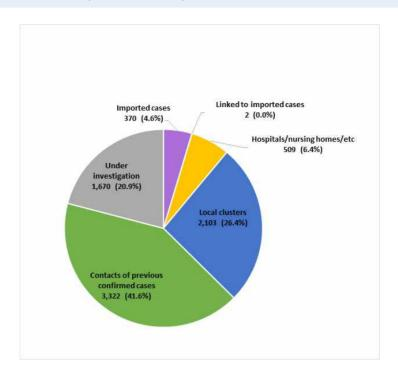
^{*} Severe/Critical: patients treated with high flow oxygen therapy, mechanical ventilator, ECMO (Extracorporeal Membrane Oxygenation), CRRT (Continuous Renal Replacement Therapy)

^{*} ICU treatment is decided based on the need for intensive care based on factors such as clinical condition and presence of any underlying medical condition and may differ from severe and critical case classification criteria. The number of severe/critical cases may not match the number of patients in ICU.

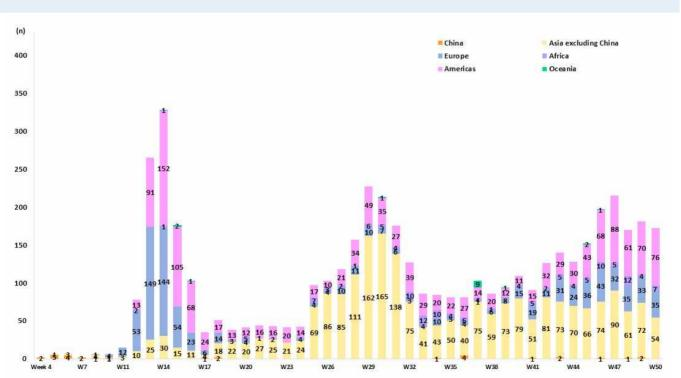
^{*} Figures subject to correction based on findings from epidemiological investigations

11 December 2020

NEW CASES (LAST 2 WEEKS) BY CHAIN OF TRANSMISSION



IMPORTED CASES





11 December 2020

REGIONAL DISTRIBUTION AND EPIDEMIOLOGICAL LINKS OF CONFIRMED CASES

	 	ONAL DIS	וטטוווי		onfirmed		JICAL L	INKS OF CO	I AT TIVIAL	
					usters	i cases				
Region	Total	Imported cases	Sub- total	Shin- cheonji cluster	Other local clusters	Imported related	Other*	Under investigation	New cases	Other major clusters
Seoul	11,426	574	5,488	8	5,400	80	3,126	2,238	252	Past large clusters: • Sarang Jeil Church (1173)
Busan	1,119	76	749	12	682	55	168	126	26	• Aug 15 Seoul rallies (650) • Nightclubs (277)
Daegu	7,286	101	5,470	4,512	951	7	948	767	6	Yongjin Woori Jeil Church (221)
Incheon	1,737	142	1,013	2	1,002	9	355	227	37	Richway (210) Guro-gu call center (170)
Gwangju	776	86	571	9	556	6	64	55	3	(170) • Gyeonggi SRC Convalescent Hospital
Daejeon	592	41	337	2	334	1	142	72	10	(163) • Coupang fulfillment
Ulsan	398	57	279	16	259	4	37	25	47	center (152) Gwangju door-to-door sales (150) Newly planted churches group (119)
Sejong	123	22	68	1	66	1	20	13	0	
Gyeonggi	9,134	959	4,319	29	4,222	68	2,472	1,384	229	
Gangwon	753	40	519	17	501	1	114	80	11	
Chung- buk	498	62	201	6	188	7	151	84	20	
Chung- nam	1,044	95	575	0	574	1	237	137	10	
Jeonbuk	483	62	296	1	294	1	82	43	7	
Jeonnam	465	53	325	1	322	2	56	31	4	
Gyeong- buk	1,797	94	1,319	565	754	0	224	160	3	
Gyeong- nam	801	103	538	32	503	3	93	67	12	
Jeju	107	28	31	0	30	1	30	18	5	
Ports of Entry	2,247	2,247	0	0	0	0	0	0	7	
Total	40,786 (%)	4,842 (11.9)	22,098 (54.2)	5,213 (12.8)	16,638 (40.8)	247 (0.6)	8,319 (20.4)	5,527 (13.6)	689	

^{*} Includes contacts of confirmed cases

^{**} The interim classification is based on the reporting location, which may change depending on further epidemiological investigation.