

**Updates on COVID-19 in Republic of Korea** 

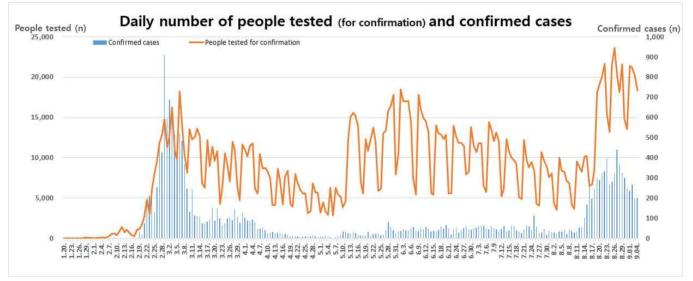
□ As of 0:00, 6 September 2020, the total number of confirmed cases is 21,177 (including 2,892 imported cases), of which 16,146 cases have been discharged from isolation. There are 152 new local cases, 15 new imported cases, and 1 new death.

Period			Tested positive (PCR)			Tosting in	Tested negative	
(since 3 Jan)	Total	Confirmed	Discharged from isolation	Under isolation	Deceased	progress	(PCR)	
As of 0:00 5 September (Sat)	2,037,045	21,010	16,009	4,668	333	52,077	1,963,958	
As of 0:00 6 September (Sun)	2,045,935	21,177	16,146	4,697	334	49,621	1,975,137	
Difference	+8,890	+167	+137	+29	+1	-2,456	+11,179	

Overall case and test status, as of 0:00, 6 September (cumulative since 3 January 2020)

\* Based on case data reported to the KCDC

\*\* Testing in progress includes number of completed tests with negative results that are being recorded with delays X Figures subject to correction based on findings from epidemiological investigations



□ Major local clusters as of 12:00 today (6 September):

- \* The specific figures below may differ from the daily reported statistics or figures disclosed by local municipalities due to factors such as report timing and differences in the time period considered
- Related to Sarang Jeil Church in Seongbuk-gu, Seoul City, 6 additional cases were confirmed from contact investigation. In total, 1,162 cases have been confirmed.
- 1,078 cases total in capital area (Seoul, Incheon, and Gyeonggi)
- 84 cases total in other areas
- Related to August 15 Seoul rallies, 17 additional cases were confirmed from investigation. In total, 527 cases have been confirmed.
- Rally related (208), further transmissions (256), police (8), under investigation (55)
- 260 cases total in capital area (Seoul, Incheon, and Gyeonggi)
- 267 cases total in other areas



**Updates on COVID-19 in Republic of Korea** 

- Related to Jinheung Global in Dongjak-gu, Seoul City, 2 additional cases were confirmed from contact investigation. In total, 41 cases have been confirmed.
- Related to Seoul BF Mobile Tele-marketing Call Center, first case was confirmed on 4 September and 15 additional cases were confirmed. In total, 16 cases have been confirmed. Further investigation is underway.
- Related to Pyeongtaek-si Seohaero Church, Gyeonggi, 5 additional cases, who are medical staff at Good Morning Hospital in Pyeongtaek, were confirmed. In total, 21 cases have been confirmed.
- Related to Buk-gu Jungheoung Training Center, Kwangjoo, first case was confirmed on 25 August and 6 additional cases were confirmed. In total, 7 cases have been confirmed. Further investigation is underway.
- Related to officetel related to real estate auction in Yeonje-gu, Busan City, 6 additional cases were confirmed from contact investigation. In total, 25 cases have been confirmed.
- □ Imported cases as of 0:00, 6 September:
- $\bigcirc$  15 new imported cases
  - 4 confirmed at the point of entry and 11 were confirmed in the community while in mandatory self-quarantine after arrival
  - 9 Korean nationals and 6 foreign nationals
- $\bigcirc$  Infection acquisition location (presumed):
  - Asia excluding China: Bangladesh 1, Indonesia 1, India 1, Kazakhstan 1, Philippines 6, Thailand 1
  - Americas: US 2, Mexico 1
  - Europe: Turkey 1



# **Updates on COVID-19 in Republic of Korea**

6 September 2020

### **REGIONAL DISTRIBUTION AND EPIDEMIOLOGICAL LINKS OF CONFIRMED CASES**

Confirmed cases Clusters										
Region	Total	Imported cases	Sub- total	Shin- cheonji cluster	Other local clusters	Related to imported cases	Other*	Under investigation	New cases	Other major clusters
Seoul	4,314	392	2,472	8	2,393	71	694	756	63	Large clusters: • Nightclubs (277) • Richway (208)
Busan	331	46	214	12	148	54	34	37	2	<ul> <li>Guro-gu call center (170)</li> <li>Coupang fulfillment</li> </ul>
Daegu	7,082	72	5,338	4,512	822	4	928	744	5	center (152) • Gwangju door-to-door
Incheon	796	92	547	2	537	8	85	72	12	sales (150) • Fitness/sport facility in Cheonan (123)
Gwangju	420	45	297	9	282	6	51	27	7	Newly planted     churches group (119)
Daejeon	293	25	138	2	136	0	84	46	5	Recent clusters:
Ulsan	113	32	58	16	38	4	16	7	1	<ul> <li>Sarang Jeil Church</li> <li>August 15 Seoul rallies</li> </ul>
Sejong	67	9	45	1	43	1	9	4	0	<ul> <li>Indoor fitness facility in Wonju</li> </ul>
Gyeonggi	3,625	519	2,120	29	2,025	66	545	441	47	<ul> <li>Gwongneung Church</li> <li>Kimchi factory in Cheongyang</li> </ul>
Gangwon	210	25	122	17	104	1	38	25	5	Health supplement     seller group in Daegu
Chung- buk	141	27	67	6	54	7	23	24	2	Champion Table     Tennis in Jungnang-gu
Chung- nam	380	46	236	0	235	1	49	49	2	<ul> <li>Jinheung Global</li> <li>Aviation security company in Gangseo</li> </ul>
Jeonbuk	90	27	33	1	32	0	22	8	1	Education facility for the disabled in
Jeonnam	159	30	72	1	69	2	44	13	3	Seocho • Incheon Seo-gu Office • Nanum Nuriteo
Gyeong- buk	1,475	47	1,097	566	531	0	197	134	2	• BHC Sinheung Sujin Branch
Gyeong- nam	257	66	155	32	120	3	17	19	6	<ul> <li>Darae Auction (real estate auction agency)</li> <li>Seoul Theological</li> </ul>
Jeju	48	16	11	0	10	1	15	6	0	College     Woori Jeil Church
Ports of Entry	1,376	1,376	0	0	0	0	0	0	4	<ul> <li>Yeouido Full Gospel Church</li> <li>Hyundai Commercial</li> </ul>
Total	21,177 (%)	2,892 (13.7)	13,022 (61.5)		7,579 (35.8)	229 (1.1)	2,851 (13.5)	2,412 (11.4)	167	Gangseo • Cheonan Hospital

\* Includes contacts of confirmed cases \* The interim classification is based on the reporting location, which may change depending on further epidemiological investigation.





6 September 2020

AGE DISTRIBUTION OF SEVERE CASES														
	824	8.25	8.26	827	8.28	8.29	8.30	8.31	9.1	9.2	9.3	9.4	9.5	9.6
Total	31	37	42	46	58	64	70	79	104	123	154	157	159	163
Severe	24	24	24	24	32	34	38	47	69	83	101	101	98	101
Very severe	7	13	18	22	26	30	32	32	35	40	53	56	61	62
		Tota	al	Seve	ere	(	%)		Very s	evere	(	%	)	
Total		163	3	10	1	( 1	00)		6	2	(	100	)	
80 and abov	/e	42		27	7	( 2	6.7)		1	5	(	24.2	)	
70-79		66		39	)	(3	8.6 )		2	7	(	43.5	)	
60-69		31		21	l	( 2	0.8)		1	0	(	16.1	)	
50-59		15		11	l	( 1	0.9 )		4	ŀ	(	6.5	)	
40-49		9		3		(	3.0)		6	5	(	9.7	)	
30-39		0		0		( (	).0		С	)	(	0.0	)	
20-29		0		0		( (	).0		С	)	(	0.0	)	
10-19		0		0		( (	).0		С	)	(	0.0	)	
0-9		0		0		( (	).0		С	)	(	0.0	)	



		New	(9/)	Total	(9/)	Incidence rate*		
		cases	(%)	cases	(%)	(per 100,000)		
Total		167	(100)	21,177	(100)	40.84		
Sex	Male	79	(47.31)	9,614	(45.40)	37.17		
Sex	Female	88	(52.69)	11,563	(54.60)	44.50		
	80 or above	7	(4.19)	858	(4.05)	45.18		
	70-79	16	(9.58)	1,612	(7.61)	44.69		
	60-69	39	(23.35)	3,217	(15.19)	50.71		
	50-59	35	(20.96)	3,880	(18.32)	44.77		
Age	40-49	25	(14.97)	2,841	(13.42)	33.86		
	30-39	15	(8.98)	2,619	(12.37)	37.17		
	20-29	19	(11.38)	4,460	(21.06)	65.53		
	10-19	3	(1.80)	1,197	(5.65)	24.23		
	0-9	8	(4.79)	493	(2.33)	11.88		

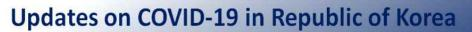
## Confirmed cases by gender and age group

\* Total (cumulative) number of cases reported since January 2020 by sex and age / Population by sex and age (based on resident registration data of the Ministry of the Interior as of January 2020)

		New	(%)	Total	(%)	Case fatality
		deaths	(70)	deaths	(70)	rate (%)
Total		1	(100)	334	(100)	1.58
Sex	Male	0	-	176	(52.69)	1.83
Sex	Female	1	(100)	158	(47.31)	1.37
	80 or above	0	-	169	(50.60)	19.70
	70-79	1	(100)	101	(30.24)	6.27
	60-69	0	-	42	(12.57)	1.31
	50-59	0	-	16	(4.79)	0.41
Age	40-49	0	-	4	(1.20)	0.14
-	30-39	0	-	2	(0.60)	0.08
	20-29	0	-	0	(0.00)	0.00
	10-19	0	-	0	(0.00)	0.00
	0-9	0	-	0	(0.00)	0.00

## Deaths by gender and age group

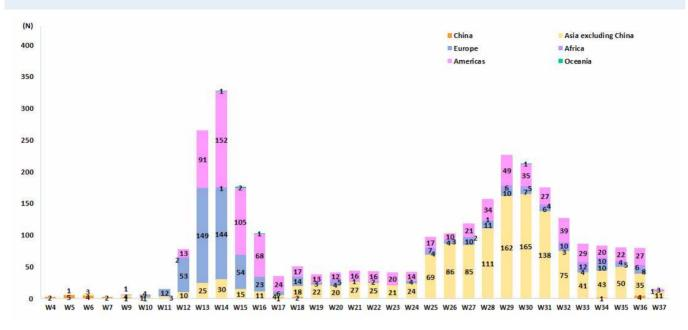
\* Case fatality rate (CFR) = Number of deaths / Number of confirmed cases x 100





6 September 2020

IMPORTED CONFIRMED CASES



#### NEW CASES (LAST 2 WEEKS) BY CHAIN OF TRANSMISSION

