

29 October 2020

☐ As of 0:00, 29 October 2020, the total number of confirmed cases is 26,271 (including 3,705 imported cases), of which 24,168 cases have been discharged from isolation. There are 106 new local cases, 19 new imported cases, and 1 new death.

Local transmission cases, as of 0:00, 29 October (cumulative since 3 January 2020)

	Total				Ci	ity			
	iotai	Seoul	Busan	Daegu	Incheon	Gwangju	Daejeon	Ulsan	Sejong
New	106	36	0	3	5	1	0	0	0
Cumulative	22,566	5,457	532	7,065	933	448	406	119	61
					Province				
	Gyeonggi	Gangwon	Chung- buk	Chung- nam	Jeon- buk	Jeon- nam	Gyeong- buk	Gyeong- nam	Jeju
New	52	7	0	1	1	0	0	0	0
Cumulative	4,651	243	145	462	118	139	1,517	231	39

Imported cases, as of 0:00, 29 October (cumulative since 3 January 2020)

	Region/Country						Where o	confirmed	Nationality		
	Total	China	Asia ex-China	Europe	America	Africa	Oceania	Point of Entry	Community	Korean	Other
New	19	0	10	1	8	0	0	9	10	6	13
Total	3,705	26 (0.7%)	1,860 (50.2%)	661 (17.8%)	1,040 (28.1%)	103 (2.8%)	15 (0.4%)	1,737 (46.9%)	1,968 (53.1%)	2,100 (56.7%)	1,605 (43.3%)

X Asia excluding China: Philippines 2, Uzbekistan 2, Russia 1, India 1, Indonesia 1, Kuwait 3 / Europe: Italy 1 / America: US 8

Case status, as of 0:00, 29 October (cumulative since 3 January 2020)

	Discharged from isolation	Under isolation	Severe/critical cases	Deceased
As of 0:00 28 October (Wed)	24,073	1,612	52	461
As of 0:00 29 October (Thur)	24,168	1,641	53	462
Difference	(+)95	(+)29	(+)1	(+)1

^{*} Based on case data reported to the KDCA

Overall case and test status, as of 0:00, 29 October (cumulative since 3 January 2020)

Period			Tested positiv		Tocting in	Tested negative	
(since 3 Jan)	Total	Confirmed	Discharged from isolation	Under isolation	Deceased		(PCR)
As of 0:00 28 October (Wed)	2,582,960	26,146	24,073	1,612	461	22,904	2,533,910
As of 0:00 29 October (Thur)	2,597,978	26,271	24,168	1,641	462	26,148	2,545,559
Difference	+15,018	+125	+95	+29	+1	+3,244	+11,649

^{*} Based on case data reported to the KDCA

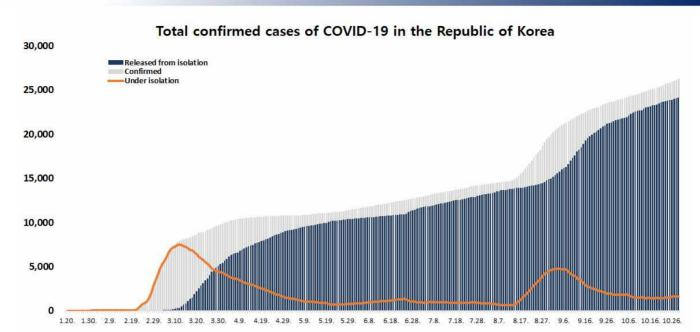
^{**} Severe/Critical: patients treated with high flow oxygen therapy, mechanical ventilator, ECMO (Extracorporeal Membrane Oxygenation), CRRT (Continuous Renal Replacement Therapy)

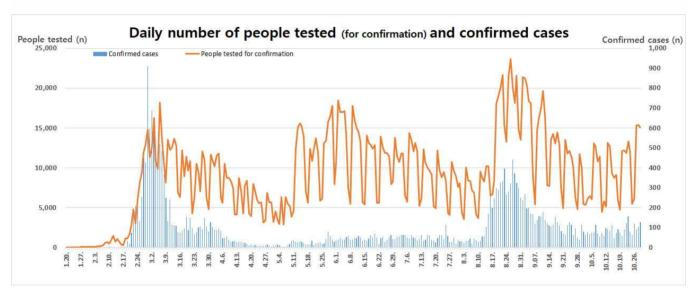
^{*} Figures subject to correction based on findings from epidemiological investigations

^{**} Testing in progress includes number of completed tests with negative results that are being recorded with delays ** Figures subject to correction based on findings from epidemiological investigations



29 October 2020







29 October 2020

Regional distribution of cases, as of 0:00, 29 October (cumulative since 3 January 2020)

Danien	New	cases	Total sassa	(0/)	Incidence rate*
Region	Local	Imported	Total cases	(%)	(per 100,000)
Seoul	36	0	5,912	(22.50)	60.74
Busan	0	0	590	(2.25)	17.29
Daegu	3	0	7,155	(27.24)	293.66
Incheon	5	0	1,039	(3.95)	35.15
Gwangju	1	1	511	(1.95)	35.08
Daejeon	0	0	442	(1.68)	29.98
Ulsan	0	2	161	(0.61)	14.04
Sejong	0	0	79	(0.30)	23.08
Gyeonggi	52	6	5,344	(20.34)	40.33
Gangwon	7	0	273	(1.04)	17.72
Chungbuk	0	0	187	(0.71)	11.69
Chungnam	1	0	533	(2.03)	25.11
Jeonbuk	1	0	164	(0.62)	9.02
Jeonnam	0	0	184	(0.70)	9.87
Gyeongbuk	0	1	1,587	(6.04)	59.61
Gyeongnam	0	0	314	(1.20)	9.34
Jeju	0	0	59	(0.22)	8.80
Border Screening	0	9	1,737	(6.61)	-
Total	106	19	26,271	(100)	50.67

^{*} Total (cumulative) number of cases reported since January 2020 of region / Population of region (based on resident registration data of the Ministry of the Interior as of January 2020)

^{*} Incidence rate based on the number of confirmed cases with the address of the reporting institution



29 October 2020

Major local clusters as of 12:00 today (29 October 2020)

Cluster	Location	New cases	Total cases
Lucky Sauna	Seoul	16	17
Fashion company in Yongsan-gu	Seoul	1	9
Family in Guro-gu	Seoul	1	44
Social gathering in Gangnam/Seocho	Seoul	1	30
Chusan Elementary School	Gyeonggi Province	14	15
Alumni golf group	Gyeonggi Province	9	51
Welfare facility for the disabled in Yeoju-si	Gyeonggi Province	3	35
Haengbokhae Nursing Home in Namyangju-si	Gyeonggi Province	1	72
Bundang Middle School	Gyeonggi Province	5	13
SRC Rehabilitation Hospital	Gyeonggi Province	3	141
Family in Wonju-si	Gangwon Province	7	23
Daegu Yesu Jungsim Church	Daegu	9	10

^{*} The specific figures may differ from the daily reported statistics or figures disclosed by local municipalities due to factors such as report timing and differences in the time period considered



29 October 2020

AGE DISTRIBUTION OF SEVERE/CRITICAL CASES

10.16 10.17 10.18 10.19 10.20 10.21 10.22 10.23 10.24 10.25 10.26 10.27 10.28 10.29

Total 78 78 77 78 71 70 62 62 60 53 53 52 52 53

	Severe/Critical	(%)
Total	53	(100.0)
80 and above	15	(28.3)
70-79	21	(39.6)
60-69	10	(18.9)
50-59	3	(5.7)
40-49	4		7.5)
30-39	0	(0.0)
20-29	0	(0.0)
10-19	0	(0.0)
0-9	0	(0.0)

^{*} Severe/Critical: patients treated with high flow oxygen therapy, mechanical ventilator, ECMO (Extracorporeal Membrane Oxygenation), CRRT (Continuous Renal Replacement Therapy)

^{*} ICU treatment is decided based on the need for intensive care based on factors such as clinical condition and presence of any underlying medical condition and may differ from severe and critical case classification criteria. The number of severe/critical cases may not match the number of patients in ICU.



29 October 2020

Confirmed cases by gender and age group

		Now cocos	(0/)	Total cases	(%)	Incidence rate*
		New cases (%)		Total Cases	(70)	(per 100,000)
Total		125	(100)	26,271	(100)	50.67
Sex	Male	68	(54.40)	12,235	(46.57)	47.31
Sex	Female	57	(45.60)	14,036	(53.43)	54.02
	80 or above	4	(3.20)	1,136	(4.32)	59.81
	70-79	10	(8.00)	2,100	(7.99)	58.22
	60-69	25	(20.00)	4,182	(15.92)	65.92
	50-59	17	(13.60)	4,829	(18.38)	55.72
Age	40-49	14	(11.20)	3,526	(13.42)	42.03
	30-39	23	(18.40)	3,247	(12.36)	46.09
	20-29	13	(10.40)	5,131	(19.53)	75.38
	10-19	8	(6.40)	1,443	(5.49)	29.21
	0-9	0	(0.00)	677	(2.58)	16.32

^{*} Total (cumulative) number of cases reported since January 2020 by sex and age / Population by sex and age (based on resident registration data of the Ministry of the Interior as of January 2020)

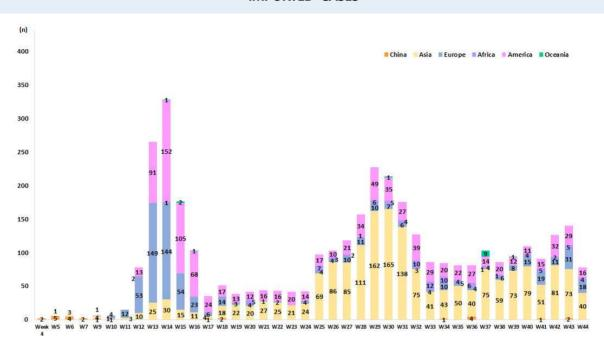
Deaths by gender and age group

		New deaths	(%)	Total deaths	(%)	Case fatality rate (%)
		ueauis	(4.00)		(1.00)	` '
Total		1	(100)	462	(100)	1.76
Sex	Male	0	(0.00)	247	(53.46)	2.02
SEX	Female	1	(100)	215	(46.54)	1.53
	80 or above	0	(0.00)	231	(50.00)	20.33
	70-79	1	(100)	151	(32.68)	7.19
	60-69	0	(0.00)	53	(11.47)	1.27
	50-59	0	(0.00)	21	(4.55)	0.43
Age	40-49	0	(0.00)	4	(0.87)	0.11
	30-39	0	(0.00)	2	(0.43)	0.06
	20-29	0	(0.00)	0	(0.00)	0.00
	10-19	0	(0.00)	0	(0.00)	0.00
	0-9	0	(0.00)	0	(0.00)	0.00

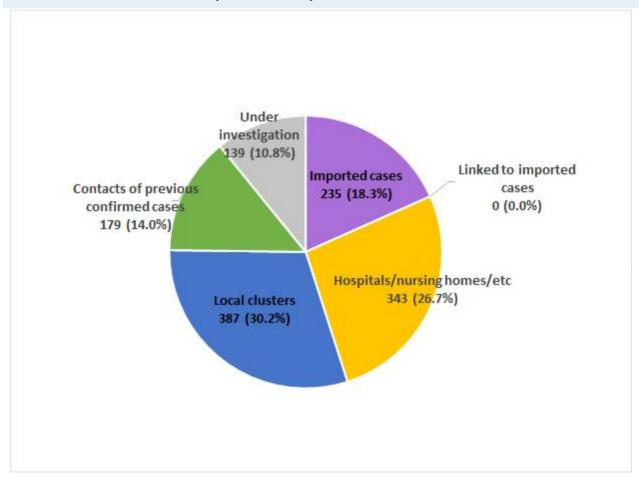
^{*} Case fatality rate (CFR) = Number of deaths / Number of confirmed cases x 100

29 October 2020

IMPORTED CASES



NEW CASES (LAST 2 WEEKS) BY CHAIN OF TRANSMISSION





29 October 2020

REGIONAL DISTRIBUTION AND EPIDEMIOLOGICAL LINKS OF CONFIRMED CASES

	Confirmed cases Clusters										
Region	Total	Imported cases	Sub- total	Shin- cheonji	Other	Imported related	Other*	Under investigation	New cases	Other major clusters	
Seoul	5,912	455	3,241	8	3,160	73	1,159	1,057	36	Past large clusters: • Sarang Jeil Church (1173)	
Busan	590	58	421	12	354	55	54	57	0	• Aug 15 Seoul rallies (647) • Nightclubs (277)	
Daegu 	7,155	90	5,376	4,512	860	4	937	752	3	Richway (210) Guro-gu call center	
Incheon	1,039	106	683	2	673	8	134	116	5	(170) • Coupang fulfillment center (152)	
Gwangju	511	63	383	9	368	6	34	31	2	Gwangju door-to-door sales (150)	
Daejeon	442	36	270	2	268	0	86	50	0	• Fitness/sport facility in Cheonan (123)	
Ulsan	161	42	84	16	64	4	21	14	2	Newly planted churches group (119)	
Sejong	79	18	47	1	45	1	10	4	0	Recent clusters: • SRC Rehabilitation	
Gyeonggi	5,344	693	3,163	29	3,068	66	819	669	58	Hospital Haengbokhae Nursing Home	
Gangwon	273	30	176	17	158	1	37	30	7	Bundang Middle School	
Chung- buk	187	42	91	6	78	7	29	25	0	Care facilities in Gunpo-si Chusan Elementary	
Chung- nam	533	71	329	0	328	1	77	56	1	School • Proverbs Medical	
Jeonbuk	164	46	74	1	73	0	27	17	1	Devices • Family in Guro-gu • Welfare facility for the	
Jeonnam	184	45	104	1	101	2	24	11	0	disabled in Yeoju-si Alumni golf group	
Gyeong- buk	1,587	70	1,176	565	611	0	200	141	1	Master Plus Hospital Chuseok family	
Gyeong- nam	314	83	188	32	153	3	20	23	0	gathering in Daejeon • Social gathering in Gangnam/Seocho	
Jeju	59	20	13	0	12	1	20	6	0	Social gathering in Cheonan	
Ports of Entry	1,737	1,737	0	0	0	0	0	0	9	Family in Wonju-siTextile company in Yangju-si	
	26,271	3,705	15,819	5,213	10,374	232	3,688	3,059		Sammosporex 2 Family gathering in	
Total	(%)	(14.1)	(60.2)	(19.8)	(39.5)	(0.9)	(14.0)	(11.6)	125	Changwon Incheon International Airport Cargo Terminal	

* Includes contacts of confirmed cases

^{- 8 -}** The interim classification is based on the reporting location, which may change depending on further epidemiological investigation.