

28 January 2021

		Local transmission cases as of 0.00 today (culturative since 5 January 2020)										
	Total	City										
	TOLAI	Seoul	Busan	Daegu	Incheon	Gwangju	Daejeon	Ulsan	Sejong			
New	479	102	53	10	40	44	4	5	0			
Cumulative	70,705	23,011	2,570	8,156	3,560	1,572	1,047	847	169			
					Province							
	Gyeonggi	Gangwon	Chung- buk	Chung- nam	Jeon- buk	Jeon- nam	Gyeong- buk	Gyeong- nam	Jeju			
New	116	6	24	4	1	8	43	19	0			
Cumulative	18,079	1,616	1,471	1,866	933	679	2,811	1,831	487			

Local transmission cases as of 0:00 today (cumulative since 3 January 2020)

Imported cases, as of 0:00 today (cumulative since 3 January 2020)

				Region/	Country	Where	confirmed	Nationality			
	Total	China	Asia ex-China	Europe	America	Africa	Oceania	Point of Entry	Community	Korean	Other
New	18	0	3	5	8	2	0	7	11	14	4
-	6.004	35	2,816	1,075	2,030	242	23	2,689	3,532	3,401	2,820
Total	6,221	(0.6%)	(45.3%)	(17.3%)	(32.6%)	(3.9%)	(0.4%)	(43.2%)	(56.8%)	(54.7%)	(45.3%)

* Asia excluding China: Philippines 1, Japan 2 Europe: Hungary 3, France 1, Netherlands 1 America: US 7, Venezuela 1 Africa: Senegal 1, Tunisia 1

Case status, as of 0:00 today (cumulative since 3 January 2020)

	Discharged from isolation	Under isolation	Severe/critical cases	Deceased
As of 0:00 27 January 2021 (Wed)	65,478	9,573	270	1,378
As of 0:00 28 January 2021 (Thur)	66,016	9,524	251	1,386
Difference	(+)538	(-)49	(-)19	(+)8

* Based on case data reported to the KDCA

** Severe/Critical: COVID-19 patients in isolation being treated with high flow oxygen therapy, mechanical ventilator, ECMO (Extracorporeal Membrane Oxygenation), CRRT (Continuous Renal Replacement Therapy)

X Figures subject to correction based on findings from epidemiological investigations



28 January 2021

Recent major local clusters as of 12:00 today

Location	Cluster	New cases	Total cases
Seoul Gangnam-gu	Workplace	6	40
Seoul Jung-gu	Welfare facility	9	21
Gyeonggi Pyeongtaek-si	Family / workplace	9	10
Gyeonggi Pyeongtaek-si	Manufacturing business	17	36
Gyeonggi Gimpo-si	Day care center	8	28
Incheon Yeonsu-gu	Family / friends	21	22
Chungbuk Chungju-si / Gimje-si	Meat processing factory	34	35
Gwangju Buk-gu	Church 2 / International school run by IM Mission Group	6	153
Gwangju Seo-gu	Church	23	24
Gyeongbuk Andong-si	Taekwondo studio	32	33
Busan Seo-gu	Port and transport workers' union	25	26
Busan Geumjeong-gu	Convalescent hospital	15	56

* The specific figures may differ from the daily reported statistics or figures disclosed by local municipalities due to factors such as report timing and differences in the time period considered

Weekly risk assessment indicators

		2020.12.27. ~ 2021.1.2.	2021.1.3. ~ 1.9.	2021.1.10. ~ 1.16.	2021.1.17. ~ 1.23.
Dailes assarana	Local	930.3	738.0	516.1	384.0
Daily average confirmed cases (n)	Imported	24.7	35.3	29.9	26.9
commed cases (II)	Total	955.0	773.3	546.0	410.9
Cases with chain of tra under investigation (%)		24.6(1,646/6,685)	23.0(1,244/5,413)	21.9(836/3,822)	25.1 (722/2,876)
Percentage under mar (Percent of new cases while under self-quara	confirmed	29.0	33.1	36.6	34.5
Reproduction number	(Rt)	1.00	0.88	0.79	0.82
New clusters		54 (▲2 ²⁾)	42 (▲9 ²⁾)	32 (▲22 ²⁾)	13 ³⁾
Average critical/severe	patients (n)	330	388	382	324
Number of deaths (n)		149	158	136	101
Number of ICU availal	ole	191	205	261	410

X Figures subject to change upon new findings from investigation

* Reclassified due to epidemiological link found

** Investigation ongoing



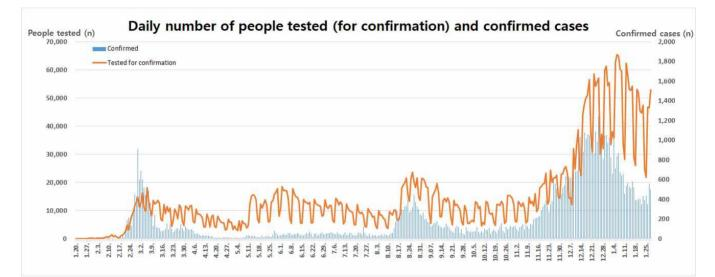
28 January 2021

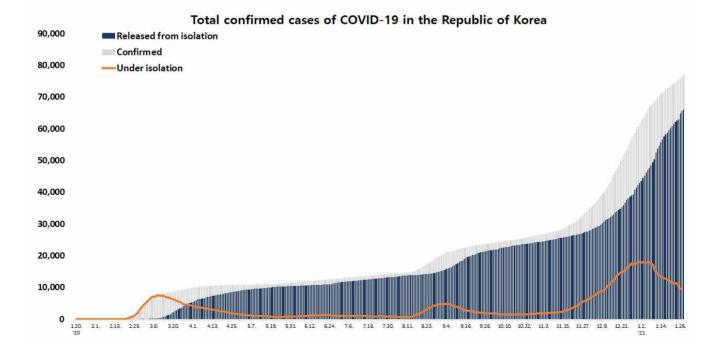
Overall case and test status as of 0:00 today (cumulative since 3 January 2020)

Period			Tested positiv	Tosting in	Tested negative			
(since 3 Jan)	Total	Confirmed	Discharged from isolation	Under isolation	Deceased		(PCR)	
As of 0:00 27 January 2021 (Wed)	5,469,247	76,429	65,478	9,573	1,378	138,427	5,254,391	
As of 0:00 28 January 2021 (Thur)	5,522,189	76,926	66,016	9,524	1,386	139,424	5,305,839	
Difference	+52,942	+497	+538	-49	+8	+997	+51,448	

* Based on case data reported to the KDCA

** Testing in progress includes number of completed tests with negative results that are being recorded with delays *※* Figures subject to correction based on findings from epidemiological investigations







28 January 2021

	New	cases			Incidence rate*
Region	Local	Imported	Total cases	(%)	(per 100,000)
Seoul	102	3	23,797	(30.93)	244.49
Busan	53	1	2,683	(3.49)	78.64
Daegu	10	1	8,280	(10.76)	339.83
Incheon	40	1	3,758	(4.89)	127.13
Gwangju	44	0	1,679	(2.18)	115.26
Daejeon	4	0	1,094	(1.42)	74.21
Ulsan	5	1	927	(1.21)	80.82
Sejong	0	1	194	(0.25)	56.67
Gyeonggi	116	2	19,408	(25.23)	146.47
Gangwon	6	0	1,678	(2.18)	108.92
Chungbuk	24	1	1,553	(2.02)	97.10
Chungnam	4	0	1,996	(2.59)	94.04
Jeonbuk	1	0	1,028	(1.34)	56.57
Jeonnam	8	0	742	(0.96)	39.79
Gyeongbuk	43	0	2,936	(3.82)	110.27
Gyeongnam	19	0	1,966	(2.56)	58.49
Jeju	0	0	518	(0.67)	77.23
Border Screening	0	7	2,689	(3.50)	_
Total	479	18	76,926	(100)	148.37

Regional distribution of cases as of 0:00 today (cumulative since 3 January 2020)

* Total (cumulative) number of cases reported since January 2020 of region / Population of region (based on resident registration data of the Ministry of the Interior as of January 2020)

* Incidence rate based on the number of confirmed cases with the address of the reporting institution



28 January 2021

		New cases	(%)	Total cases	(%)	Incidence rate* (per 100,000)
Total		497	(100)	76,926	(100)	148.37
Sex	Male	274	(55.13)	37,755	(49.08)	145.98
Sex	Female	223	(44.87)	39,171	(50.92)	150.75
	80 or above	25	(5.03)	3,824	(4.97)	201.34
	70-79	33	(6.64)	5,925	(7.70)	164.26
	60-69	69	(13.88)	12,070	(15.69)	190.25
	50-59	88	(17.71)	14,437	(18.77)	166.57
Age	40-49	80	(16.10)	11,026	(14.33)	131.43
	30-39	58	(11.67)	9,823	(12.77)	139.43
	20-29	64	(12.88)	11,807	(15.35)	173.47
	10-19	47	(9.46)	5,096	(6.62)	103.15
	0-9	33	(6.64)	2,918	(3.79)	70.34

Confirmed cases by gender and age group

* Total (cumulative) number of cases reported since January 2020 by sex and age / Population by sex and age (based on resident registration data of the Ministry of the Interior as of January 2020) % Figures subject to correction based on findings from epidemiological investigations

			genaer a	na age group		
		New	(0/)	Total	(0/)	Case fatality
		deaths	(%)	deaths	(%)	rate (%)
Total		8	(100)	1,386	(100)	1.80
Sex	Male	3	(37.50)	686	(49.49)	1.82
Sex	Female	5	(62.50)	700	(50.51)	1.79
	80 or above	7	(87.50)	777	(56.06)	20.32
	70-79	0	(0.00)	383	(27.63)	6.46
	60-69	1	(12.50)	165	(11.90)	1.37
	50-59	0	(0.00)	45	(3.25)	0.31
Age	40-49	0	(0.00)	10	(0.72)	0.09
	30-39	0	(0.00)	6	(0.43)	0.06
	20-29	0	(0.00)	0	(0.00)	0.00
	10-19	0	(0.00)	0	(0.00)	0.00
	0-9	0	(0.00)	0	(0.00)	0.00

Deaths by gender and age group

* Case fatality rate (CFR) (%) = Number of deaths / Number of confirmed cases x 100 % Figures subject to correction based on findings from epidemiological investigations



28 January 2021

	AGE DISTRIBUTION OF SEVERE/CRITICAL CASES											
	1.15. 1.16. 1.17. 1.18. 1.19. 1.20. 1.21. 1.22. 1.23. 1.24. 1.25. 1.26. 1.27. 1.28.											
Total	Total 374 360 352 343 335 323 317 299 297 282 275 270 270 251											

	Severe/Critical	(%)
Total	251	(100.0)
80 and above	60	(23.9)
70-79	100	(39.8)
60-69	69	(27.5)
50-59	15	(6.0)
40-49	4	(1.6)
30-39	2	(0.8)
20-29	1	(0.4)
10-19	0	(0.0)
0-9	0	(0.0)

* Severe/Critical: COVID-19 patients in isolation being treated with high flow oxygen therapy, mechanical ventilator, ECMO (Extracorporeal Membrane Oxygenation), CRRT (Continuous Renal Replacement Therapy)

* ICU treatment is decided based on the need for intensive care based on factors such as clinical condition and presence of any underlying medical condition and may differ from severe and critical case classification criteria. The number of severe/critical cases may not match the number of patients in ICU.

X Figures subject to correction based on findings from epidemiological investigations



150

100

50

0 2

Week 4

(2020)

12

W11

W14

W17

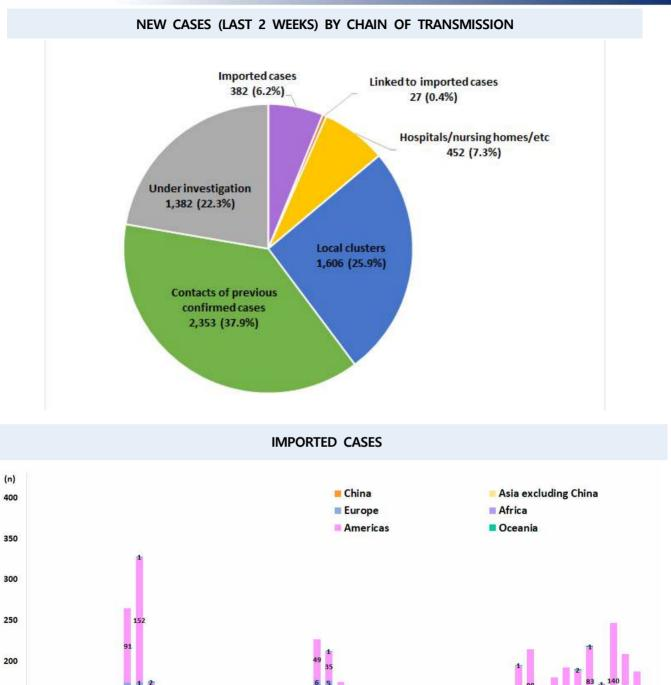
W20

W23

W7

Updates on COVID-19 in Republic of Korea

28 January 2021



16216

W29

W32

W35

W38

W41

W50

W47

W/44

Week 1

(2021)

W4

W26



28 January 2021

REGIONAL DISTRIBUTION AND EPIDEMIOLOGICAL LINKS OF CONFIRMED CASES

Region	Total	Imported cases	Sub-	Cl ı Shin- cheonji	Usters Other local	Imported	Other*	Under investigation	New cases	Other major clusters
			total	cluster	clusters	related				
Seoul	23,797	786	8,728	8	8,633	87	8,061	6,222	105	Past large clusters: • Sarang Jeil Church (1173)
Busan	2,683	113	1,623	12	1,556	55	584	363	54	 Aug 15 Seoul rallies (650) Seoul Gangseo-gu
Daegu	8,280	124	6,118	4,512	1,599	7	1,120	918	11	dance lessons (329) • Nightclubs (277)
Incheon	3,758	198	1,733	2	1,722	9	1,217	610	41	 Yongjin Woori Jeil Church (221) Richway (210)
Gwangju	1,679	107	1,267	9	1,252	6	177	128	44	• Guro-gu call center (170)
Daejeon	1,094	47	593	2	590	1	291	163	4	Coupang fulfillment center (152)
Ulsan	927	80	661	16	641	4	114	72	6	 Gwangju door-to-door sales (150)
Sejong	194	25	88	1	86	1	46	35	1	 Seoul Noryangjin teacher appointment
Gyeonggi	19,408	1,329	7,311	29	7,208	74	6,749	4,019	118	exam preparation classes (112) • Newly planted
Gangwon	1,678	62	942	17	924	1	440	234	6	churches group (119) • Seoul Yongsan-gu
Chung- buk	1,553	82	815	6	802	7	413	243	25	Construction Site (123) • Seoul Gangseo-gu
Chung- nam	1,996	130	964	0	963	1	543	359	4	Religious Facility (258)
Jeonbuk	1,028	95	716	1	714	1	123	94	1	
Jeonnam	742	63	513	1	502	10	97	69	8	
Gyeong- buk	2,936	125	2,033	565	1,468	0	474	304	43	
Gyeong- nam	1,966	135	1,213	33	1,151	29	354	264	19	
Jeju	518	31	336	0	335	1	84	67	0	
Points of Entry	2,689	2,689	0	0	0	0	0	0	7	
Total	76,926 (%)	6,221 (8.1)	35,654 (46.3)	5,214 (6.8)	30,146 (39.2)	294 (0.4)	20,887 (27.2)	14,164 (18.4)	497	

* Includes contacts of confirmed cases

X The interim classification is based on the reporting location, which may change depending on further epidemiological investigation.