

## 3 February 2021

	Total	City									
	Total	Seoul	Busan	Daegu	Incheon	Gwangju	Daejeon	Ulsan	Sejong		
New	433	184	18	9	18	6	7	0	1		
Cumulative	72,908	23,776	2,685	8,211	3,649	1,735	1,056	856	172		
					Province						
	Gyeonggi	Gangwon	Chung- buk	Chung- nam	Jeon- buk	Jeon- nam	Gyeong- buk	Gyeong- nam	Jeju		
New	107	5	8	35	10	6	10	8	1		
Cumulative	18,717	1,652	1,523	1,927	955	694	2,912	1,896	492		

### Local transmission cases as of 0:00 today (cumulative since 3 January 2020)

#### Imported cases, as of 0:00 today (cumulative since 3 January 2020)

				Region/	Country	Where	confirmed	Nationality			
	Total	China	Asia ex-China	Europe	America	Africa	Oceania	Point of Entry	Community	Korean	Other
New	34	3	8	15	5	3	0	17	17	21	13
Tatal	C 402	38	2,884	1,109	2,093	256	23	2,761	3,642	3,512	2,891
Total 6,40	6,403	(0.6%)	(45.0%)	(17.3%)	(32.7%)	(4.0%)	(0.4%)	(43.1%)	(56.9%)	(54.8%)	(45.2%)

\* China: 3,

Asia excluding China: Philippines 1, Russia 1, Myanmar 1, Japan 2, Kazakhstan 1, Pakistan 2, Europe: Hungary 11, Austria 2, Turkey 2,

America: US 5,

Africa: Gana 1, Nigeria 1, Tunisia 1

#### Case status, as of 0:00 today (cumulative since 3 January 2020)

	Discharged from isolation	Under isolation	Severe/critical cases	Deceased						
As of 0:00 2 February 2021 (Thu)	68,775	8,634	224	1,435						
As of 0:00 3 February 2021 (Wed)	69,299	8,571	220	1,441						
Difference	(+)524	(-)63	(-)4	(+)6						

\* Based on case data reported to the KDCA

\*\* Severe/Critical: COVID-19 patients in isolation being treated with high flow oxygen therapy, mechanical ventilator, ECMO (Extracorporeal Membrane Oxygenation), CRRT (Continuous Renal Replacement Therapy)

X Figures subject to correction based on findings from epidemiological investigations



## 3 February 2021

#### Recent major local clusters as of 12:00 today

Location	Cluster	New cases	Total cases
Seoul Gangjin-gu	Restaurant	42	43
Seoul Guro-gu	Correctional facility	8	9
Seoul Dongdemun-gu	Work place	11	12
Seoul Seongdong-gu	Universeity hospital	6	58
Seoul Jung-gu	Welfare facility	8	71
Gyeonggi Gwangju-si	Manufacturing business	10	11
Gyeonggi Anyang-si	Family	10	11
Gyeonggi Namyangju-si	Nursing home2	5	16
Gyeonggi Namyangju-si	Nursery facility	5	19
Gyeonggi Pyeongtaek-si	Manufacturing business	5	49
Chungnam Dangjin-si	Distributing business	33	34
Chungbuk Eumseong-gun	Meat processing factory	12	13
Gwangju Buk-gu	Church 2 / Unaccredited school run by IM Mission Group	3	208
Gwangju Seo-gu	Church	6	125
Daegu Dong-gu	Traing facility	3	11
Gyeongbuk Andong-si			56
Busan Seo-gu	Port transportation union	3	44
Busan Geumjeong-gu	Convalescent hospital	6	90

\* The specific figures may differ from the daily reported statistics or figures disclosed by local municipalities due to factors such as report timing and differences in the time period considered



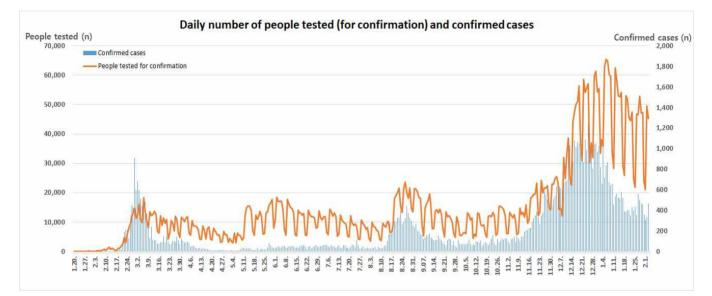
### 3 February 2021

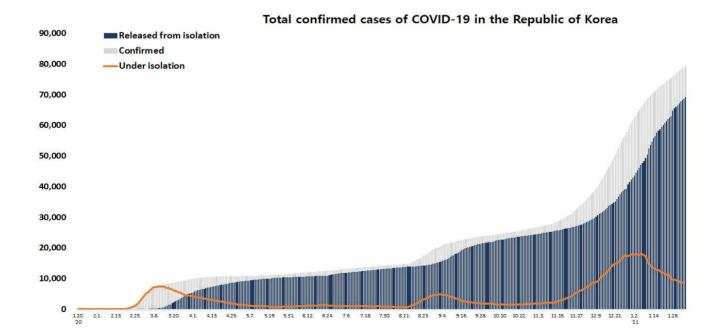
#### Overall case and test status as of 0:00 today (cumulative since 3 January 2020)

Period			Tested positiv	e (PCR)		Tosting in	Tested negative	
(since 3 Jan)	Total	Confirmed	Confirmed Discharged Under from isolation isolation		Deceased		(PCR)	
As of 0:00 2 February 2021 (Thu)	5,711,413	78,844	68,775	8,634	1,435	154,265	5,478,304	
As of 0:00 3 February 2021 (Wed)	5,756,714	79,311	69,299	8,571	1,441	138,849	5,538,554	
Difference	+45,301	+467	+524	-63	+6	-15,416	+60,250	

\* Based on case data reported to the KDCA

\*\* Testing in progress includes number of completed tests with negative results that are being recorded with delays *※* Figures subject to correction based on findings from epidemiological investigations







## 3 February 2021

Deview	New o	cases	Tatal	(0()	Incidence rate*
Region	Local	Imported	Total cases	(%)	(per 100,000)
Seoul	184	4	24,583	(31.00)	252.56
Busan	18	1	2,803	(3.53)	82.16
Daegu	9	0	8,338	(10.51)	342.21
Incheon	18	3	3,853	(4.86)	130.34
Gwangju	6	0	1,845	(2.33)	126.66
Daejeon	7	0	1,105	(1.39)	74.96
Ulsan	0	0	939	(1.18)	81.86
Sejong	1	0	197	(0.25)	57.55
Gyeonggi	107	4	20,088	(25.33)	151.60
Gangwon	5	1	1,716	(2.16)	111.39
Chungbuk	8	1	1,607	(2.03)	100.48
Chungnam	35	1	2,061	(2.60)	97.10
Jeonbuk	10	0	1,054	(1.33)	58.00
Jeonnam	6	0	759	(0.96)	40.70
Gyeongbuk	10	2	3,044	(3.84)	114.33
Gyeongnam	8	0	2,034	(2.56)	60.51
Jeju	1	0	524	(0.66)	78.12
Border Screening	0	17	2,761	(3.48)	-
Total	433	34	79,311	(100)	152.97

#### Regional distribution of cases as of 0:00 today (cumulative since 3 January 2020)

\* Total (cumulative) number of cases reported since January 2020 of region / Population of region (based on resident registration data of the Ministry of the Interior as of January 2020)

\* Incidence rate based on the number of confirmed cases with the address of the reporting institution



### 3 February 2021

		New cases	(%)	Total cases	(%)	Incidence rate* (per 100,000)
Total		467	(100)	79,311	(100)	152.97
Sex	Male	252	(53.96)	38,961	(49.12)	150.64
Sex	Female	215	(46.04)	40,350	(50.88)	155.28
	80 or above	12	(2.57)	3,971	(5.01)	209.08
	70-79	29	(6.21)	6,076	(7.66)	168.45
	60-69	62	(13.28)	12,435	(15.68)	196.00
	50-59	70	(14.99)	14,869	(18.75)	171.56
Age	40-49	92	(19.70)	11,396	(14.37)	135.84
	30-39	64	(13.70)	10,119	(12.76)	143.63
	20-29	75	(16.06)	12,106	(15.26)	177.86
	10-19	41	(8.78)	5,304	(6.69)	107.36
	0-9	22	(4.71)	3,035	(3.83)	73.16

### Confirmed cases by gender and age group

\* Total (cumulative) number of cases reported since January 2020 by sex and age / Population by sex and age (based on resident registration data of the Ministry of the Interior as of January 2020) % Figures subject to correction based on findings from epidemiological investigations

		<b>,</b>	<u> </u>			
		New	(0/)	Total	(0/)	Case fatality
		deaths	(%)	deaths	(%)	rate (%)
Total		6	(100)	1,441	(100)	1.82
Sex	Male	4	(66.67)	713	(49.48)	1.83
Jex	Female	2	(33.33)	728	(50.52)	1.80
	80 or above	3	(50.00)	812	(56.35)	20.45
	70-79	3	(50.00)	397	(27.55)	6.53
	60-69	0	(0.00)	167	(11.59)	1.34
	50-59	0	(0.00)	47	(3.26)	0.32
Age	40-49	0	(0.00)	12	(0.83)	0.11
	30-39	0	(0.00)	6	(0.42)	0.06
	20-29	0	(0.00)	0	(0.00)	0.00
	10-19	0	(0.00)	0	(0.00)	0.00
	0-9	0	(0.00)	0	(0.00)	0.00

#### Deaths by gender and age group

\* Case fatality rate (CFR) (%) = Number of deaths / Number of confirmed cases x 100 % Figures subject to correction based on findings from epidemiological investigations



3 February 2021

	AGE DISTRIBUTION OF SEVERE/CRITICAL CASES										
1.21. 1.22. 1.23. 1.24. 1.25. 1.26. 1.27. 1.28. 1.29. 1.30. 1.31. 2.1. 2.2. 2.3.											
Total 317 299 297 282 275 270 270 251 239 231 229 225 224 220											

	Severe/Critical	(	%	)
Total	220	(	100.0	)
80 and above	54	(	24.5	)
70-79	93	(	42.3	)
60-69	53	(	24.1	)
50-59	14	(	6.4	)
40-49	1	(	0.5	)
30-39	5	(	2.3	)
20-29	0	(	0.0	)
10-19	0	(	0.0	)
0-9	0	(	0.0	)

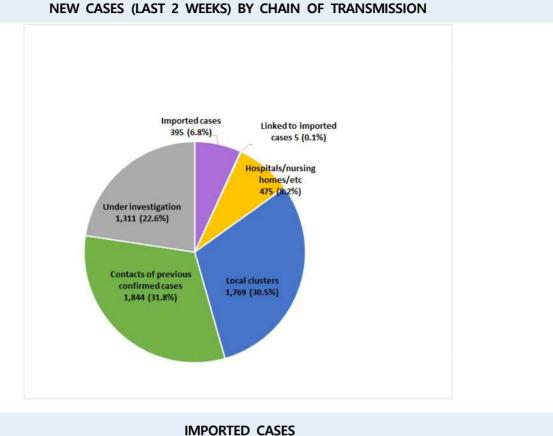
\* Severe/Critical: COVID-19 patients in isolation being treated with high flow oxygen therapy, mechanical ventilator, ECMO (Extracorporeal Membrane Oxygenation), CRRT (Continuous Renal Replacement Therapy)

\* ICU treatment is decided based on the need for intensive care based on factors such as clinical condition and presence of any underlying medical condition and may differ from severe and critical case classification criteria. The number of severe/critical cases may not match the number of patients in ICU.

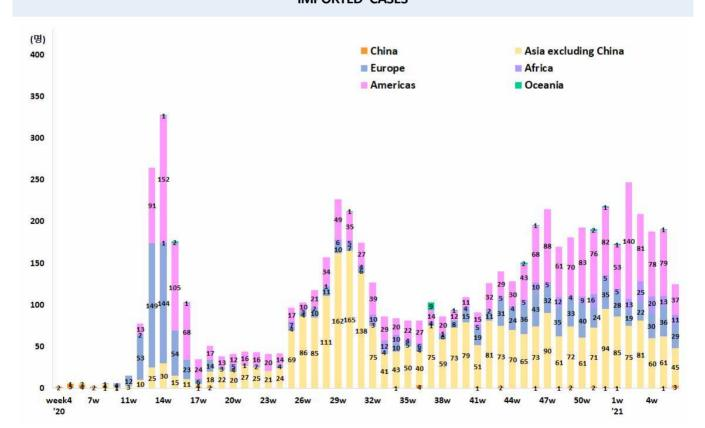
X Figures subject to correction based on findings from epidemiological investigations



3 February 2021









## 3 February 2021

#### REGIONAL DISTRIBUTION AND EPIDEMIOLOGICAL LINKS OF CONFIRMED CASES

Region		Imported		<b>Cl</b> Shin-	usters Other			Under	New	Other major clusters
	Total	cases	Sub- total	cheonii	local clusters	Imported related	Other*	investigation	cases	
Seoul	24,583	807	9,259	8	9,164	87	7,996	6,521	188	Past large clusters: • Sarang Jeil Church (1173)
Busan	2,803	118	1,709	12	1,641	56	595	381	19	<ul> <li>Aug 15 Seoul rallies (650)</li> <li>Seoul Gangseo-gu</li> </ul>
Daegu	8,338	127	6,162	4,512	1,643	7	1,126	923	9	dance lessons (329) • Nightclubs (277)
Incheon	3,853	204	1,825	2	1,814	9	1,178	646	21	<ul> <li>Yongjin Woori Jeil Church (221)</li> <li>Richway (210)</li> </ul>
Gwangju	1,845	110	1,415	9	1,400	6	184	136	6	• Guro-gu call center (170)
Daejeon	1,105	49	595	2	592	1	297	164	7	Coupang fulfillment center (152)
Ulsan	939	83	664	16	644	4	119	73	0	<ul> <li>Gwangju door-to-door sales (150)</li> </ul>
Sejong	197	25	89	1	87	1	45	38	1	<ul> <li>Seoul Noryangjin teacher appointment</li> </ul>
Gyeonggi	20,088	1,371	7,795	29	7,688	78	6,746	4,176	111	exam preparation classes (112) • Newly planted
Gangwon	1,716	64	952	17	934	1	458	242	6	churches group (119)
Chung- buk	1,607	84	853	6	840	7	424	246	9	
Chung- nam	2,061	134	1,009	0	1,008	1	552	366	36	
Jeonbuk	1,054	99	724	1	722	1	132	99	10	
Jeonnam	759	65	518	1	507	10	102	74	6	
Gyeong- buk	3,044	132	2,136	565	1,570	1	467	309	12	
Gyeong- nam	2,034	138	1,262	33	1,197	32	363	271	8	
Jeju	524	32	338	0	337	1	85	69	1	
Points of Entry	2,761	2,761	0	0	0	0	0	0	17	
Total	79,311 (%)	6,403 (8.1)	37,305 (47.0)	5,214 (6.6)	31,788 (40.1)	303 (0.4)	20,869 (26.3)	14,734 (18.6)	467	

\* Includes contacts of confirmed cases X The interim classification is based on the reporting location, which may change depending on further epidemiological investigation.