

4 February 2021

	Local unisitission cases as of 0.00 today (culturative since 5 January 2020)											
	Total	City										
	Total	Seoul	Busan	Daegu	Incheon	Gwangju	Daejeon	Ulsan	Sejong			
New	429	166	26	7	43	12	2	2	0			
Cumulative	73,337	23,942	2,711	8,218	3,692	1,747	1,058	858	172			
	Province											
	Gyeonggi	Gangwon	Chung- buk	Chung- nam	Jeon- buk	Jeon- nam	Gyeong- buk	Gyeong- nam	Jeju			
New	128	8	4	13	1	2	6	7	2			
Cumulative	18,845	1,660	1,527	1,940	956	696	2,918	1,903	494			

Local transmission cases as of 0:00 today (cumulative since 3 January 2020)

Imported cases, as of 0:00 today (cumulative since 3 January 2020)

				Region/	Country	Where	confirmed	Nationality			
	Total	China	Asia ex-China	Europe	America	Africa	Oceania	Point of Entry	Community	Korean	Other
New	22	0	6	3	12	1	0	6	16	10	12
Tatal	6 425	38	2,890	1,112	2,105	257	23	2,767	3,658	3,522	2,903
Total 6	6,425	(0.6%)	(45.0%)	(17.3%)	(32.7%)	(4.0%)	(0.4%)	(43.1%)	(56.9%)	(54.8%)	(45.2%)

Asia excluding China: Russia 1, Kazakhstan 2, UAE 3, Europe: UK 1, Hungary 2, America: US 11, Colombia 1,

Africa: Ghana 1

Case status, as of 0:00 today (cumulative since 3 January 2020)

	Discharged from isolation	Under isolation	Severe/critical cases	Deceased
As of 0:00 3 February 2021 (Wed)	69,299	8,571	220	1,441
As of 0:00 4 February 2021 (Thur)	69,704	8,610	211	1,448
Difference	(+)405	(+)39	(-)9	(+)7

* Based on case data reported to the KDCA

** Severe/Critical: COVID-19 patients in isolation being treated with high flow oxygen therapy, mechanical ventilator, ECMO (Extracorporeal Membrane Oxygenation), CRRT (Continuous Renal Replacement Therapy)

* Figures subject to correction based on findings from epidemiological investigations



4 February 2021

Recent major local clusters as of 12:00 today

Location	Cluster	New cases	Total cases		
Seoul Gwanak-gu	Hospital	16	17		
Seoul Seongddong-gu	University hospital	11	69		
Seoul Gwangjin-gu	Restaurant	8	51		
Seoul Jung-gu	Welfare facility	5	76		
Seoul Dongdaemun-gu	Gositel (mini studios)	5	15		
Gyeonggi Suwon-si	ggi Suwon-si Nursing home 2				
Gyeonggi Namyangju-si	Childcare facility	5	24		
Incheon Jung-gu	Customs-related business	17	18		
Incheon Yeonsu-gu	General trading company	14	15		
Chungnam Dangjin-si	Distributor business	5	39		
Chungbuk Eumseong-gun	Livestock business	2	15		
Chungnam Seocheon-gun	Church	10	42		
Daegu Buk-gu	Office	4	24		
Busan Geumjeong-gu	Convalescent hospital	2	92		
Busan Seo-gu	Port and transport workers union	3	47		

* The specific figures may differ from the daily reported statistics or figures disclosed by local municipalities due to factors such as report timing and differences in the time period considered



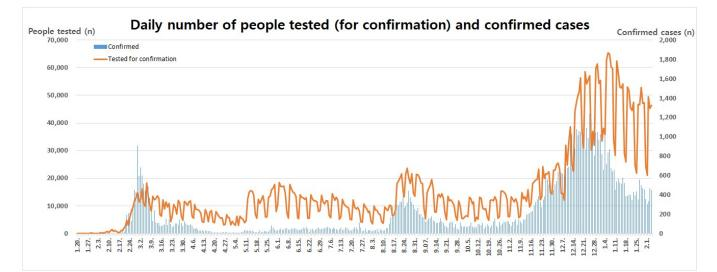
4 February 2021

Overall case and test status as of 0:00 today (cumulative since 3 January 2020)

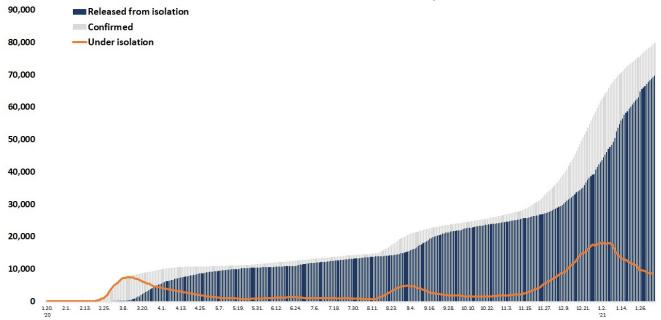
Period			Tested positiv	e (PCR)		Tosting in	Tested negative	
(since 3 Jan)	Total	Confirmed	Discharged from isolation	Under isolation	Deceased		(PCR)	
As of 0:00 3 February 2021 (Wed)	5,756,714	79,311	69,299	8,571	1,441	138,849	5,538,554	
As of 0:00 4 February 2021 (Thur)	5,803,095	79,762	69,704	8,610	1,448	120,538	5,602,795	
Difference	+46,381	+451	+405	+39	+7	-18,311	+64,241	

* Based on case data reported to the KDCA

** Testing in progress includes number of completed tests with negative results that are being recorded with delays *※* Figures subject to correction based on findings from epidemiological investigations



Total confirmed cases of COVID-19 in the Republic of Korea





4 February 2021

Regional distribution of cases as of 0:00 today (cumulative since 3 January 2020)											
Decier	New	cases	Total same	(0/)	Incidence rate*						
Region	Local	Imported	Total cases	(%)	(per 100,000)						
Seoul	166	6	24,755	(31.04)	254.33						
Busan	26	0	2,829	(3.55)	82.92						
Daegu	7	1	8,346	(10.46)	342.54						
Incheon	43	1	3,897	(4.89)	131.83						
Gwangju	12	0	1,857	(2.33)	127.48						
Daejeon	2	0	1,107	(1.39)	75.09						
Ulsan	2	0	941	(1.18)	82.04						
Sejong	0	0	197	(0.25)	57.55						
Gyeonggi	128	6	20,222	(25.35)	152.61						
Gangwon	8	0	1,724	(2.16)	111.91						
Chungbuk	4	0	1,611	(2.02)	100.73						
Chungnam	13	0	2,074	(2.60)	97.72						
Jeonbuk	1	0	1,055	(1.32)	58.05						
Jeonnam	2	0	761	(0.95)	40.81						
Gyeongbuk	6	0	3,050	(3.82)	114.55						
Gyeongnam	7	1	2,042	(2.56)	60.75						
Jeju	2	1	527	(0.66)	78.57						
Border Screening	0	6	2,767	(3.47)	-						
Total	429	22	79,762	(100)	153.84						

Regional distribution of cases as of 0:00 today (cumulative since 3 January 2020)

* Total (cumulative) number of cases reported since January 2020 of region / Population of region (based on resident registration data of the Ministry of the Interior as of January 2020)

* Incidence rate based on the number of confirmed cases with the address of the reporting institution



4 February 2021

		New cases	ew cases (%)		(%)	Incidence rate* (per 100,000)
Total		451	(100)	79,762	(100)	153.84
Sex	Male	212	(47.01)	39,172	(49.11)	151.46
Sex	Female	239	(52.99)	40,590	(50.89)	156.21
	80 or above	26	(5.76)	3,997	(5.01)	210.45
	70-79	37	(8.20)	6,113	(7.66)	169.47
	60-69	69	(15.30)	12,504	(15.68)	197.09
	50-59	75	(16.63)	14,944	(18.74)	172.42
Age	40-49	76	(16.85)	11,472	(14.38)	136.75
	30-39	64	(14.19)	10,183	(12.77)	144.54
	20-29	50	(11.09)	12,156	(15.24)	178.60
	10-19	27	(5.99)	5,331	(6.68)	107.91
	0-9	27	(5.99)	3,062	(3.84)	73.81

Confirmed cases by gender and age group

* Total (cumulative) number of cases reported since January 2020 by sex and age / Population by sex and age (based on resident registration data of the Ministry of the Interior as of January 2020) *※* Figures subject to correction based on findings from epidemiological investigations

			genaer a	na age greap		
		New	(0/)	Total	(0/)	Case fatality
		deaths	(%)	deaths	(%)	rate (%)
Total		7	(100)	1,448	(100)	1.82
Sex	Male	4	(57.14)	717	(49.52)	1.83
Sex	Female	3	(42.86)	731	(50.48)	1.80
	80 or above	6	(85.71)	818	(56.49)	20.47
	70-79	1	(14.29)	398	(27.49)	6.51
	60-69	0	(0.00)	167	(11.53)	1.34
	50-59	0	(0.00)	47	(3.25)	0.31
Age	40-49	0	(0.00)	12	(0.83)	0.10
	30-39	0	(0.00)	6	(0.41)	0.06
	20-29	0	(0.00)	0	(0.00)	0.00
	10-19	0	(0.00)	0	(0.00)	0.00
	0-9	0	(0.00)	0	(0.00)	0.00

Deaths by gender and age group

* Case fatality rate (CFR) (%) = Number of deaths / Number of confirmed cases x 100 % Figures subject to correction based on findings from epidemiological investigations



4 February 2021

	AGE DISTRIBUTION OF SEVERE/CRITICAL CASES											
1.22. 1.23. 1.24. 1.25. 1.26. 1.27. 1.28. 1.29. 1.30. 1.31. 2.1. 2.2. 2.3. 2.4.												
Total 299 297 282 275 270 270 251 239 231 229 225 224 220 211												

	Severe/Critical	(%)
Total	211	(100.0)
80 and above	48	(22.7)
70-79	90	(42.7)
60-69	51	(24.2)
50-59	14	(6.6)
40-49	3	(1.4)
30-39	5	(2.4)
20-29	0	(0.0)
10-19	0	(0.0)
0-9	0	(0.0)

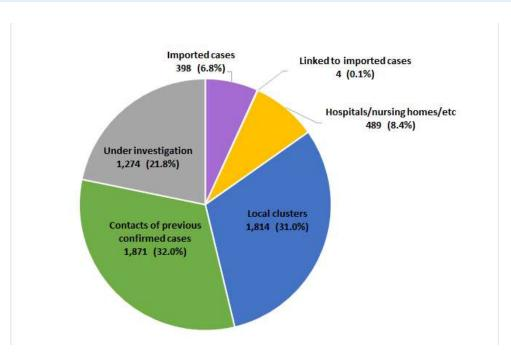
* Severe/Critical: COVID-19 patients in isolation being treated with high flow oxygen therapy, mechanical ventilator, ECMO (Extracorporeal Membrane Oxygenation), CRRT (Continuous Renal Replacement Therapy)

* ICU treatment is decided based on the need for intensive care based on factors such as clinical condition and presence of any underlying medical condition and may differ from severe and critical case classification criteria. The number of severe/critical cases may not match the number of patients in ICU.

X Figures subject to correction based on findings from epidemiological investigations

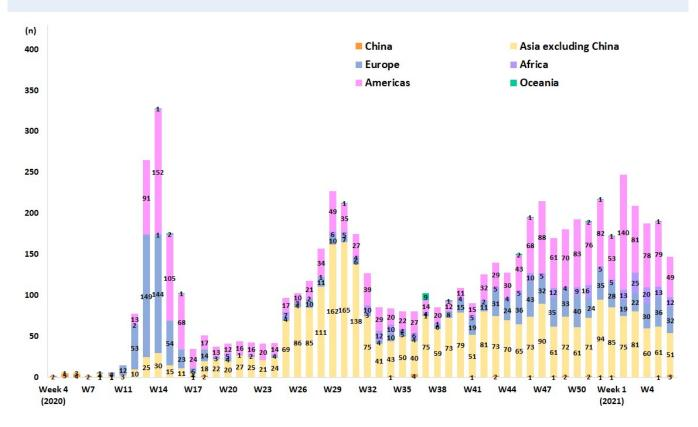


4 February 2021



NEW CASES (LAST 2 WEEKS) BY CHAIN OF TRANSMISSION

IMPORTED CASES





4 February 2021

REGIONAL DISTRIBUTION AND EPIDEMIOLOGICAL LINKS OF CONFIRMED CASES

		1								
Region	Total	Imported cases	Sub- total	Shin- cheonii	Usters Other local clusters	Imported related	Other*	Under investigation	New cases	Other major clusters
Seoul	24,755	813	9,344	8	9,248	88	8,066	6,532	172	Past large clusters: • Sarang Jeil Church (1173)
Busan	2,829	118	1,729	12	1,661	56	596	386	26	 Aug 15 Seoul rallies (650) Seoul Gangseo-gu
Daegu	8,346	128	6,164	4,512	1,645	7	1,131	923	8	 dance lessons (329) Nightclubs (277)
Incheon	3,897	205	1,842	2	1,831	9	1,201	649	44	Yongjin Woori Jeil Church (221)
Gwangju	1,857	110	1,447	9	1,432	6	169	131	12	 Richway (210) Guro-gu call center (170)
Daejeon	1,107	49	595	2	592	1	298	165	2	Coupang fulfillment center (152)
Ulsan	941	83	664	16	644	4	119	75	2	 Gwangju door-to-door sales (150)
Sejong	197	25	89	1	87	1	45	38	0	 Seoul Noryangjin teacher appointment
Gyeonggi	20,222	1,377	7,828	29	7,721	78	6,796	4,221	134	exam preparation classes (112) • Newly planted
Gangwon	1,724	64	953	17	935	1	465	242	8	churches group (119) • Yongsan-gu
Chung- buk	1,611	84	857	6	844	7	423	247	4	construction site (123) • Gangseo-gu religious
Chung- nam	2,074	134	1,011	0	1,010	1	563	366	13	facility (258)
Jeonbuk	1,055	99	724	1	722	1	135	97	1	
Jeonnam	761	65	528	1	517	10	95	73	2	
Gyeong- buk	3,050	132	2,142	565	1,576	1	465	311	6	
Gyeong- nam	2,042	139	1,266	33	1,201	32	364	273	8	
Jeju	527	33	338	0	337	1	87	69	3	
Points of Entry	2,767	2,767	0	0	0	0	0	0	6	
Total	79,762 (%)	6,425 (8.1)	37,521 (47.0)	5,214 (6.5)	32,003 (40.1)	304 (0.4)	21,018 (26.4)	14,798 (18.6)	451	

* Includes contacts of confirmed cases * The interim classification is based on the reporting location, which may change depending on further epidemiological investigation.