

14 February 2021

Local transmission cases as of 0:00 today (cumulative since 3 January 2020)

	Total	City									
	i Otai	Seoul	Busan	Daegu	Incheon	Gwangju	Daejeon	Ulsan	Sejong		
New	304	147	12	3	19	2	2	3	2		
Cumulative	76,827	25,322	2,892	8,341	3,919	1,832	1,088	870	185		
	Province										
	Gyeonggi	Gangwon	Chung- buk	Chung- nam	Jeon- buk	Jeon- nam	Gyeong- buk	Gyeong- nam	Jeju		
New	77	5	5	11	5	1	4	6	0		
Cumulative	19,982	1,707	1,554	2,020	981	707	2,953	1,960	514		

Imported cases, as of 0:00 today (cumulative since 3 January 2020)

		Region/Country					Where	confirmed	Nationality		
	Total	China	Asia ex-China	Europe	America	Africa	Oceania	Point of Entry	Community	Korean	Other
New	22	0	6	5	8	3	0	7	15	13	9
Takal	6.600	39	2,994	1,158	2,193	291	23	2,870	3,828	3,661	3,037
Total	6,698	(0.6%)	(44.7%)	(17.3%)	(32.8%)	(4.3%)	(0.3%)	(42.8%)	(57.2%)	(54.7%)	(45.3%)

^{*} Asia excluding China: Philippines 1, India 1, Indonesia 1, Uzbekistan 1, Myanmar 1, Pakistan 1, Europe: Germany 1, Austria 1, Italia 1, Slovakia 1, Denmark 1

America: US 5, Mexico 3

Africa: Tanzania 1, Nigeria 1, Senegal 1

Case status, as of 0:00 today (cumulative since 3 January 2020)

	Discharged from isolation	Under isolation	Severe/critical cases	Deceased
As of 0:00 13 February 2021 (Sat)	73,227	8,458	157	1,514
As of 0:00 14 February 2021 (Sun)	73,559	8,444	156	1,522
Difference	(+)332	(-)14	(-)1	8(+)

^{*} Based on case data reported to the KDCA

^{**} Severe/Critical: COVID-19 patients in isolation being treated with high flow oxygen therapy, mechanical ventilator, ECMO (Extracorporeal Membrane Oxygenation), CRRT (Continuous Renal Replacement Therapy)

^{*} Figures subject to correction based on findings from epidemiological investigations



14 February 2021

Recent major local clusters as of 12:00 today

Location	Cluster	New cases	Total cases
Seoul Yongsan-gu	University hospital	55	56
Seoul Guro-gu	Physical exercise facility	11	25
Seoul Seongdong-gu	University hospital	3	101
Seoul Yongsan-gu	Friends gathering	5	62
Incheon Seo-gu	Medical facility	10	11
Incheon Seo-gu	Family and friends	7	30
Gyeonggi Yeoju-si	Relative gathering 2	15	16
Gyeonggi Seongnam-si	Savings bank	9	10
Gyeonggi Bucheon-si	Yeongsaeng Region/Afterschool hakwon	5	128
Gyeonggi Ansan-si	Manufacturing / Islamic mosque	2	27
Gyeonggi Pyeongtaek	Restaurant / Islamic mosque	5	16
Chungcheong Sejong-si	Construction site	1	12
Daegu Buk-gu	Family	1	32
Daegu Buk-gu	Office	1	47
Busan Jung-gu	Rehabilitation hospital	2	24
Busan Haeundae-gu	Care facility	5	28
Busan Seo-gu	Freight labor union	2	65

^{*} The specific figures may differ from the daily reported statistics or figures disclosed by local municipalities due to factors such as report timing and differences in the time period considered



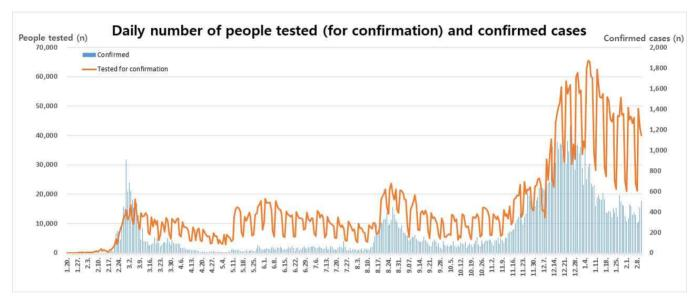
14 February 2021

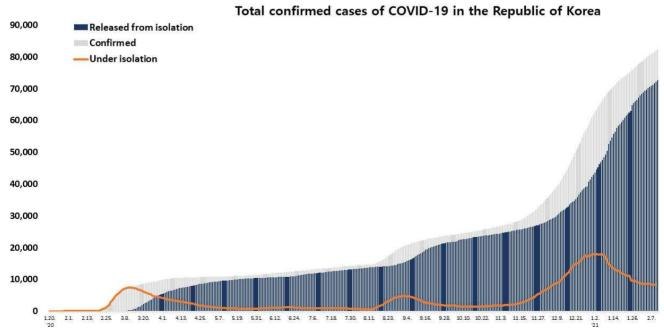
Overall case and test status as of 0:00 today (cumulative since 3 January 2020)

Period			Tocting in	Tested negative			
(since 3 Jan)	Total Discharged Under		Deceased		(PCR)		
As of 0:00 13 February 2021 (Sat)	6,115,337	83,199	73,227	8,458	1,514	70,251	5,961,887
As of 0:00 14 February 2021 (Sun)	6,140,086	83,525	73,559	8,444	1,522	78,200	5,978,361
Difference	+24,749	+326	+332	-14	+8	+7,949	+16,474

^{*} Based on case data reported to the KDCA

^{**} Testing in progress includes number of completed tests with negative results that are being recorded with delays ** Figures subject to correction based on findings from epidemiological investigations







14 February 2021

Regional distribution of cases as of 0:00 today (cumulative since 3 January 2020)

Davies	New	cases	Total saces	(0/)	Incidence rate*
Region	Local	Imported	Total cases	(%)	(per 100,000)
Seoul	147	5	26,173	(31.34)	268.90
Busan	12	3	3,020	(3.62)	88.52
Daegu	3	0	8,478	(10.15)	347.96
Incheon	19	0	4,136	(4.95)	139.91
Gwangju	2	0	1,946	(2.33)	133.59
Daejeon	2	0	1,138	(1.36)	77.20
Ulsan	3	0	955	(1.14)	83.26
Sejong	2	0	210	(0.25)	61.34
Gyeonggi	77	3	21,412	(25.64)	161.60
Gangwon	5	0	1,772	(2.12)	115.02
Chungbuk	5	0	1,642	(1.97)	102.66
Chungnam	11	1	2,172	(2.60)	102.33
Jeonbuk	5	1	1,084	(1.30)	59.65
Jeonnam	1	1	774	(0.93)	41.51
Gyeongbuk	4	1	3,093	(3.70)	116.17
Gyeongnam	6	0	2,103	(2.52)	62.56
Jeju	0	0	547	(0.65)	81.55
Border Screening	0	7	2,870	(3.44)	-
Total	304	22	83,525	(100)	161.10

^{*} Total (cumulative) number of cases reported since January 2020 of region / Population of region (based on resident registration data of the Ministry of the Interior as of January 2020)

^{*} Incidence rate based on the number of confirmed cases with the address of the reporting institution



14 February 2021

Confirmed cases by gender and age group

		Now cases	(9/.)	Total cases	(%)	Incidence rate*
		New cases (%)		TOTAL CASES	(%)	(per 100,000)
Total		326	(100)	83,525	(100)	161.10
Sex	Male	160	(49.08)	41,123	(49.23)	159.00
Sex	Female	166	(50.92)	42,402	(50.77)	163.18
	80 or above	12	(3.68)	4,134	(4.95)	217.67
	70-79	39	(11.96)	6,426	(7.69)	178.15
	60-69	52	(15.95)	13,130	(15.72)	206.96
	50-59	52	(15.95)	15,639	(18.72)	180.44
Age	40-49	40	(12.27)	11,993	(14.36)	142.96
	30-39	41	(12.58)	10,685	(12.79)	151.67
	20-29	49	(15.03)	12,630	(15.12)	185.56
	10-19	21	(6.44)	5,606	(6.71)	113.47
	0-9	20	(6.13)	3,282	(3.93)	79.11

^{*} Total (cumulative) number of cases reported since January 2020 by sex and age / Population by sex and age (based on resident registration data of the Ministry of the Interior as of January 2020)

** Figures subject to correction based on findings from epidemiological investigations

Deaths by gender and age group

		New	(0/)	Total	(0/)	Case fatality
		deaths (%)		(%)	rate (%)	
Total		8	(100)	1,522	(100)	1.82
Sex	Male	4	(50.00)	756	(49.67)	1.84
Sex	Female	4	(50.00)	766	(50.33)	1.81
	80 or above	4	(50.00)	865	(56.83)	20.92
	70-79	3	(37.50)	414	(27.20)	6.44
	60-69	1	(12.50)	175	(11.50)	1.33
	50-59	0	(0.00)	49	(3.22)	0.31
Age	40-49	0	(0.00)	12	(0.79)	0.10
	30-39	0	(0.00)	6	(0.39)	0.06
	20-29	0	(0.00)	1	(0.07)	0.01
	10-19	0	(0.00)	0	(0.00)	0.00
	0-9	0	(0.00)	0	(0.00)	0.00

^{*} Case fatality rate (CFR) (%) = Number of deaths / Number of confirmed cases x 100 ** Figures subject to correction based on findings from epidemiological investigations



14 February 2021

AGE DISTRIBUTION OF SEVERE/CRITICAL CASES

2.1. 2.2. 2.3. 2.5. 2.10. 2.11. 2.12. 2.13. 2.14. 2.4. 2.6. 2.7. 2.8. 2.9. **Total** 225 224 220 211 200 197 190 188 189 184 170 161 157 156

	Severe/Critical	(%)
Total	156	(100.0)
80 and above	30	(19.2)
70-79	59	(37.8)
60-69	52	(33.3)
50-59	11	(7.1)
40-49	2	(1.3)
30-39	2	(1.3)
20-29	0	(0.0)
10-19	0	(0.0)
0-9	0	(0.0)

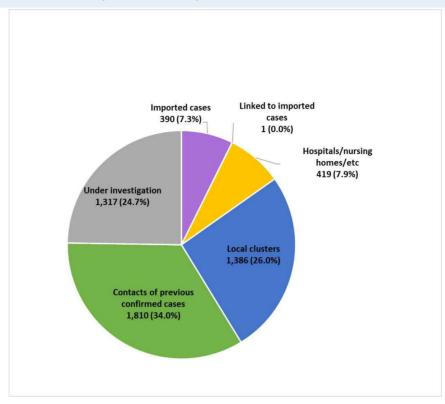
^{*} Severe/Critical: COVID-19 patients in isolation being treated with high flow oxygen therapy, mechanical ventilator, ECMO (Extracorporeal Membrane Oxygenation), CRRT (Continuous Renal Replacement Therapy)

^{*} ICU treatment is decided based on the need for intensive care based on factors such as clinical condition and presence of any underlying medical condition and may differ from severe and critical case classification criteria. The number of severe/critical cases may not match the number of patients in ICU.

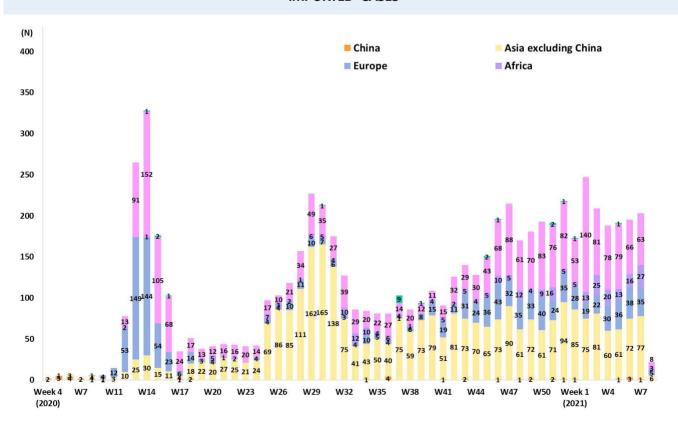
^{*} Figures subject to correction based on findings from epidemiological investigations

14 February 2021

NEW CASES (LAST 2 WEEKS) BY CHAIN OF TRANSMISSION



IMPORTED CASES





14 February 2021

REGIONAL DISTRIBUTION AND EPIDEMIOLOGICAL LINKS OF CONFIRMED CASES

				С	onfirmed	cases				
				Clı	usters	:				
Region	Total	Imported cases	Sub- total	Shin- cheonji cluster	Other local clusters	Imported related	Other*	Under investigation	New cases	Other major clusters
Seoul	26,173	851	9,780	8	9,683	89	8,552	6,990	152	Past large clusters: • Sarang Jeil Church (1173)
Busan	3,020	128	1,874	12	1,806	56	612	406	15	Aug 15 Seoul rallies (650)Seoul Gangseo-gu
Daegu	8,478	137	6,242	4,512	1,723	7	1,159	940	3	dance lessons (329) • Nightclubs (277)
Incheon	4,136	217	1,944	2	1,932	10	1,283	692	19	Yongjin Woori Jeil Church (221) Richway (210)
Gwangju	1,946	114	1,540	9	1,525	6	160	132	2	• Guro-gu call center (170)
Daejeon	1,138	50	610	2	607	1	302	176	2	Coupang fulfillment center (152)
Ulsan	955	85	677	16	657	4	116	77	3	Gwangju door-to-door sales (150)
Sejong	210	25	96	1	94	1	48	41	2	Seoul Noryangjin teacher appointment
Gyeonggi	21,412	1,430	8,311	29	8,204	78	7,182	4,489	80	exam preparation classes (112) • Newly planted
Gangwon	1,772	65	1,000	17	982	1	464	243	5	churches group (119)
Chung- buk	1,642	88	869	6	856	7	433	252	5	
Chung- nam	2,172	152	1,077	0	1,076	1	564	379	12	
Jeonbuk	1,084	103	741	1	739	1	134	106	6	
Jeonnam	774	67	536	1	525	10	96	75	2	
Gyeong- buk	3,093	140	2,163	565	1,597	1	473	317	5	
Gyeong- nam	2,103	143	1,309	33	1,244	32	368	283	6	
Jeju	547	33	347	0	346	1	93	74	0	
Points of Entry	2,870	2,870	0	0	0	0	0	0	7	
Total	83,525 (%)	6,698 (8.0)	39,116 (46.8)	5,214 (6.2)	33,596 (40.2)	306 (0.4)	22,039 (26.4)	15,672 (18.8)	326	

^{*} Includes contacts of confirmed cases ** The interim classification is based on the reporting location, which may change depending on further epidemiological investigation.