

15 February 2020

Local transmission cases as of 0:00 today (cumulative since 3 January 2020)

	Total	City								
	iotai	Seoul	Busan	Daegu	Incheon	Gwangju	Daejeon	Ulsan	Sejong	
New	323	147	15	12	9	3	6	3	0	
Cumulative	77,150	25,469	2,907	8,353	3,928	1,835	1,094	873	185	
					Province					
	Gyeonggi	Gangwon	Chung- buk	Chung- nam	Jeon- buk	Jeon- nam	Gyeong- buk	Gyeong- nam	Jeju	
New	99	1	0	9	4	4	8	3	0	
Cumulative	20,081	1,708	1,554	2,029	985	711	2,961	1,963	514	

Imported cases, as of 0:00 today (cumulative since 3 January 2020)

	Region/Country						Where	confirmed	Nationality		
	Total	China	Asia ex-China	Europe	America	Africa	Oceania	Point of Entry	Community	Korean	Other
New	21	0	7	6	5	3	0	6	15	9	12
Tatal	6710	39	3,001	1,164	2,198	294	23	2,876	3,843	3,670	3,049
Total	6,719	(0.6%)	(44.7%)	(17.3%)	(32.7%)	(4.4%)	(0.3%)	(42.8%)	(57.2%)	(54.6%)	(45.4%)

Asia excluding China: India 1, Russia 2, Indonesia 2, Arab Emirates 1, Singapore 1, Europe: France 2, Turkey 2, Serbia 2,

America: US 5,

Africa: Nigeria 2, Madagascar 1

Case status, as of 0:00 today (cumulative since 3 January 2020)

	Discharged from isolation	Under isolation	Severe/critical cases	Deceased
As of 0:00 14 February 2021 (Sun)	73,559	8,444	156	1,522
As of 0:00 15 February 2021 (Mon)	73,794	8,548	156	1,527
Difference	(+)235	(+)104	0	(+)5

^{*} Based on case data reported to the KDCA

^{**} Severe/Critical: COVID-19 patients in isolation being treated with high flow oxygen therapy, mechanical ventilator, ECMO (Extracorporeal Membrane Oxygenation), CRRT (Continuous Renal Replacement Therapy) ** Figures subject to correction based on findings from epidemiological investigations



15 February 2020

Recent major local clusters as of 12:00 today

Location	Cluster	New cases	Total cases
Seoul Yongsan-gu	University hospital	31	87
Seoul Guro-gu	Physical exercise facility	9	34
Seoul Seongdong-gu	University hospital	3	104
Seoul Yongsan-gu	Friends gathering	2	64
Seoul Gangdong-gu	Sauna	7	26
Gyeonggi Namyangju	Night protection center/Pocheon Manufacturer	19	20
Gyeonggi Goyang-si	Dancing room	2	75
Gyeonggi Yeoju-si	Relative gathering 2	6	22
Gyeonggi Seongnam-si	Savings bank	9	10
Gyeonggi Bucheon-si	Yeongsaeng Region/Afterschool hakwon	4	132
Gyeonggi Ansan-si	Childcare center	4	18
Daegu Jung-gu	Community center	4	21
Daegu Buk-gu	Hospital	8	14
Daegu Buk-gu	Family	2	34
Busan Jung-gu	Rehabilitation hospital	4	28
Busan Haeundae-gu	Nursing facility	2	30

^{*} The specific figures may differ from the daily reported statistics or figures disclosed by local municipalities due to factors such as report timing and differences in the time period considered



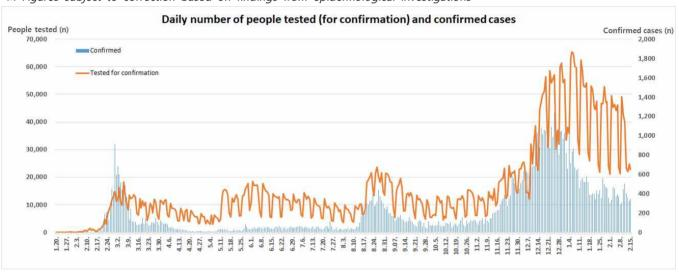
15 February 2020

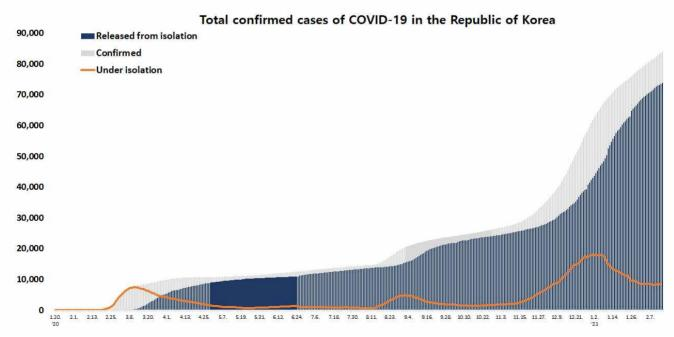
Overall case and test status as of 0:00 today (cumulative since 3 January 2020)

Period			Tested positiv	Tocting in	Tested negative		
(since 3 Jan)	Total	Confirmed	Discharged from isolation	Under isolation	Deceased		(PCR)
As of 0:00 14 February 2021 (Sun)	6,140,086	83,525	73,559	8,444	1,522	78,200	5,978,361
As of 0:00 15 February 2021 (Mon)	6,162,860	83,869	73,794	8,548	1,527	80,146	5,998,845
Difference	+22,774	+344	+235	+104	+5	+1,946	+20,484

^{*} Based on case data reported to the KDCA

^{**} Testing in progress includes number of completed tests with negative results that are being recorded with delays ** Figures subject to correction based on findings from epidemiological investigations







15 February 2020

Regional distribution of cases as of 0:00 today (cumulative since 3 January 2020)

Danier	New	cases	Total sassa	(0/)	Incidence rate*
Region	Local	Imported	Total cases	(%)	(per 100,000)
Seoul	147	4	26,324	(31.39)	270.45
Busan	15	0	3,035	(3.62)	88.96
Daegu	12	1	8,491	(10.12)	348.49
Incheon	9	3	4,148	(4.95)	140.32
Gwangju	3	0	1,949	(2.32)	133.80
Daejeon	6	2	1,146	(1.37)	77.74
Ulsan	3	1	959	(1.14)	83.61
Sejong	0	0	210	(0.25)	61.34
Gyeonggi	99	3	21,514	(25.65)	162.37
Gangwon	1	0	1,773	(2.11)	115.09
Chungbuk	0	0	1,642	(1.96)	102.66
Chungnam	9	0	2,181	(2.60)	102.76
Jeonbuk	4	0	1,088	(1.30)	59.87
Jeonnam	4	1	779	(0.93)	41.78
Gyeongbuk	8	0	3,101	(3.70)	116.47
Gyeongnam	3	0	2,106	(2.51)	62.65
Jeju	0	0	547	(0.65)	81.55
Border Screening	0	6	2,876	(3.43)	-
Total	323	21	83,869	(100)	161.76

^{*} Total (cumulative) number of cases reported since January 2020 of region / Population of region (based on resident registration data of the Ministry of the Interior as of January 2020)

^{*} Incidence rate based on the number of confirmed cases with the address of the reporting institution



15 February 2020

Confirmed cases by gender and age group

		New cases	(%)	Total cases	(%)	Incidence rate*
		ivew cases (70)		Total Cases	(70)	(per 100,000)
Total		344	(100)	83,869	(100)	161.76
Sex	Male	167	(48.55)	41,290	(49.23)	159.65
	Female	177	(51.45)	42,579	(50.77)	163.86
	80 or above	21	(6.10)	4,155	(4.95)	218.77
	70-79	32	(9.30)	6,458	(7.70)	179.04
	60-69	51	(14.83)	13,181	(15.72)	207.76
	50-59	53	(15.41)	15,692	(18.71)	181.06
Age	40-49	47	(13.66)	12,040	(14.36)	143.52
	30-39	49	(14.24)	10,734	(12.80)	152.36
	20-29	43	(12.50)	12,673	(15.11)	186.19
	10-19	29	(8.43)	5,635	(6.72)	114.06
	0-9	19	(5.52)	3,301	(3.94)	79.57

Deaths by gender and age group

		New	(9/.)	Total	(%)	Case fatality
		deaths (%)		deaths	(70)	rate (%)
Total		5	(100)	1,527	(100)	1.82
Sex	Male	2	(40.00)	758	(49.64)	1.84
Sex	Female	3	(60.00)	769	(50.36)	1.81
	80 or above	3	(60.00)	868	(56.84)	20.89
	70-79	0	(0.00)	414	(27.11)	6.41
	60-69	1	(20.00)	176	(11.53)	1.34
	50-59	1	(20.00)	50	(3.27)	0.32
Age	40-49	0	(0.00)	12	(0.79)	0.10
	30-39	0	(0.00)	6	(0.39)	0.06
	20-29	0	(0.00)	1	(0.07)	0.01
	10-19	0	(0.00)	0	(0.00)	0.00
	0-9	0	(0.00)	0	(0.00)	0.00

^{*} Case fatality rate (CFR) (%) = Number of deaths / Number of confirmed cases x 100 ** Figures subject to correction based on findings from epidemiological investigations



15 February 2020

AGE DISTRIBUTION OF SEVERE/CRITICAL CASES

2.2. 2.3. 2.4. 2.5. 2.6. 2.7. 2.8. 2.9. 2.10. 2.11. 2.12. 2.13. 2.14. 2.15. Total 224 220 211 200 197 190 188 189 184 170 161 157 156 156

	Severe/Critical	(%)
Total	156	(100.0)
80 and above	30	(19.2)
70-79	57	(36.5)
60-69	53	(34.0)
50-59	12	(7.7)
40-49	2	(1.3)
30-39	2	(1.3)
20-29	0	(0.0)
10-19	0	(0.0)
0-9	0	(0.0)

^{*} Severe/Critical: COVID-19 patients in isolation being treated with high flow oxygen therapy, mechanical ventilator, ECMO (Extracorporeal Membrane Oxygenation), CRRT (Continuous Renal Replacement Therapy)

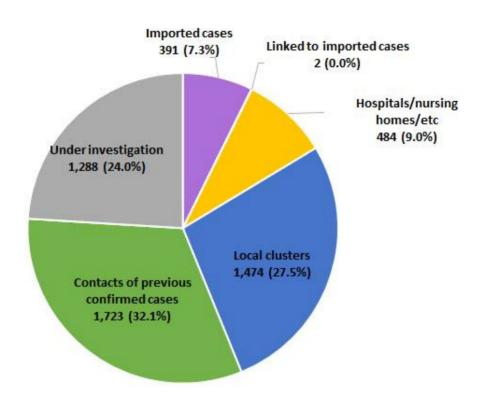
^{*} ICU treatment is decided based on the need for intensive care based on factors such as clinical condition and presence of any underlying medical condition and may differ from severe and critical case classification criteria. The number of severe/critical cases may not match the number of patients in ICU.

^{*} Figures subject to correction based on findings from epidemiological investigations

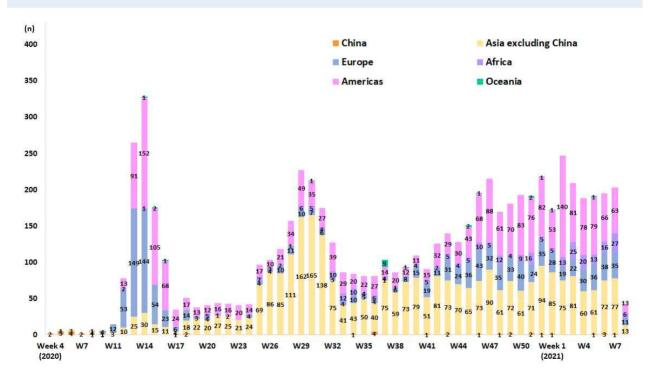


15 February 2020

NEW CASES (LAST 2 WEEKS) BY CHAIN OF TRANSMISSION









15 February 2020

REGIONAL DISTRIBUTION AND EPIDEMIOLOGICAL LINKS OF CONFIRMED CASES

					onfirmed	cases				
Pogion					usters			l la alan	Nierre	Other major clusters
Region	Total	Imported cases	Sub- total	Shin- cheonji cluster		Imported related	Other*	Under investigation	New cases	·
Seoul	26,324	855	9,857	8	9,760	89	8,580	7,032	151	Past large clusters: • Sarang Jeil Church (1173)
Busan	3,035	128	1,885	12	1,817	56	614	408	15	• Aug 15 Seoul rallies (650)
Daegu	8,491	138	6,253	4,512	1,734	7	1,158	942	13	Seoul Gangseo-gu dance lessons (329)
Incheon	4,148	220	1,955	2	1,943	10	1,276	697	12	Nightclubs (277) Yongjin Woori Jeil Church (221)
Gwangju	1,949	114	1,544	9	1,529	6	158	133	3	Richway (210) Guro-gu call center
Daejeon	1,146	52	612	2	609	1	304	178	8	(170) • Coupang fulfillment
Ulsan	959	86	680	16	660	4	116	77	4	center (152) • Gwangju
Sejong	210	25	96	1	94	1	48	41	0	door-to-door sales (150)
Gyeonggi	21,514	1,433	8,395	29	8,287	79	7,189	4,497	102	Seoul Noryangjin teacher appointment ovam proparation
Gangwon	1,773	65	1,000	17	982	1	464	244	1	exam preparation classes (112) • Newly planted
Chung- buk	1,642	88	870	6	857	7	434	250	0	churches group (119)
Chung- nam	2,181	152	1,085	0	1,084	1	563	381	9	
Jeonbuk	1,088	103	741	1	739	1	137	107	4	
Jeonnam	779	68	536	1	525	10	98	77	5	
Gyeong- buk	3,101	140	2,167	565	1,601	1	475	319	8	
Gyeong- nam	2,106	143	1,314	33	1,249	32	364	285	3	
Jeju	547	33	347	0	346	1	93	74	0	
Points of Entry	2,876	2,876	0	0	0	0	0	0	6	
Total	83,869 (%)	6,719 (8.0)	39,337 (46.9)	5,214 (6.2)	33,816 (40.3)	307 (0.4)	22,071 (26.3)	15,742 (18.8)	344	

^{*} Includes contacts of confirmed cases

* The interim classification is based on the reporting location, which may change depending on further epidemiological investigation.