

18 February 2021

Local transmission cases as of 0:00 today (cumulative since 3 January 2020)

	Total				Ci	ity			
	i otai	Seoul	Busan	Daegu	Incheon	Gwangju	Daejeon	Ulsan	Sejong
New	590	179	28	9	16	12	12	6	1
Cumulative	78,758	26,049	2,970	8,385	3,984	1,851	1,117	895	188
					Province				
	Gyeonggi	Gangwon	Chung- buk	Chung- nam	Jeon- buk	Jeon- nam	Gyeong- buk	Gyeong- nam	Jeju
New	237	3	16	28	5	4	22	7	5
Cumulative	20,594	1,718	1,583	2,189	1,001	732	2,999	1,983	520

	Region/Country						Where	confirmed	Nationality		
	Total	China	Asia ex-China	Europe	America	Africa	Oceania	Point of Entry	Community	Korean	Other
New	31	0	10	6	14	1	0	12	19	19	12
Tatal	C 000	40	3,031	1,188	2,226	301	23	2,902	3,907	3,706	3,103
Total	6,809	(0.6%)	(44.5%)	(17.4%)	(32.8%)	(4.4%)	(0.3%)	(42.6%)	(57.4%)	(54.4%)	(45.6%)

Asia excluding China: Philippines 2, Nepal 1, Indonesia 2, Jordan 3, Japan 2, Europe: UK 1, Hungary 2, France 1, Germany 1, Lithuania 1, America: US 11, Mexico 1, Argentina 1, Paraguay 1,

Africa: Tanzania 1

Case status, as of 0:00 today (cumulative since 3 January 2020)

	Discharged from isolation	Under isolation	Severe/critical cases	Deceased
As of 0:00 17 February 2021 (Wed)	75,360	8,048	169	1,538
As of 0:00 18 February 2021 (Thur)	75,896	8,127	161	1,544
Difference	(+)536	(+)79	(-)8	(+)6

^{*} Based on case data reported to the KDCA

^{**} Severe/Critical: COVID-19 patients in isolation being treated with high flow oxygen therapy, mechanical ventilator, ECMO (Extracorporeal Membrane Oxygenation), CRRT (Continuous Renal Replacement Therapy)

^{*} Figures subject to correction based on findings from epidemiological investigations



18 February 2021

Recent major local clusters as of 12:00 today

Location	Cluster	New cases	Total cases
Seoul Yongsan-gu	University hospital	31	171
Seoul Songpa-gu	Hagwon	5	23
Seoul Yongsan-gu	Social gathering	5	77
Incheon Bupyeong-gu	Healthcare facility	11	12
Incheon Seo-gu	Family/friends	2	39
Gyeonggi Namyangju	Plastic factory	121	122
Gyeonggi Seongnam-si	Convalescent hospital	16	17
Gyeonggi Goyang-si	Ballroom dancing	2	81
Gyeonggi Bucheon-si	Victory Altar religious group / supplementary learning hagwon	3	154
Gyeonggi Siheung-si	Manufacturing	6	17
Chungnam Asan-si	Heater factory	21	135
Chungnam Gongju-si	Hospital	12	13
Chungnam Jinchoen	Meat processing business	13	14
Gwangju Gwangsan-gu	Family gathering	8	9
Jeonbuk Namwon-si	Family 2	3	15
Daegu Buk-gu	Hospital	1	19
Gyeongbuk Bonghwa-gun	Family gathering	6	7
Gyeongbuk Uiseong-gun	Hot spring	6	7
Gyeongbuk Gyeongsan-si	Family 3	16	22
Busan Yeongdo-gu	Family gathering	5	6
Busan Dongnae-gu	Public bath house	1	11
Busan	Funeral home / insurance company	15	32
Busan Buk-gu	Funeral home	12	26
Busan Jung-gu	Nursing home	3	31

^{*} The specific figures may differ from the daily reported statistics or figures disclosed by local municipalities due to factors such as report timing and differences in the time period considered



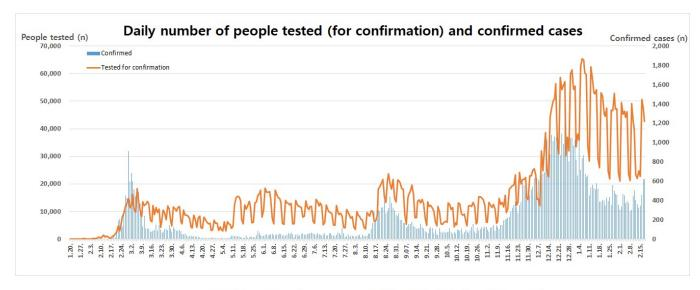
18 February 2021

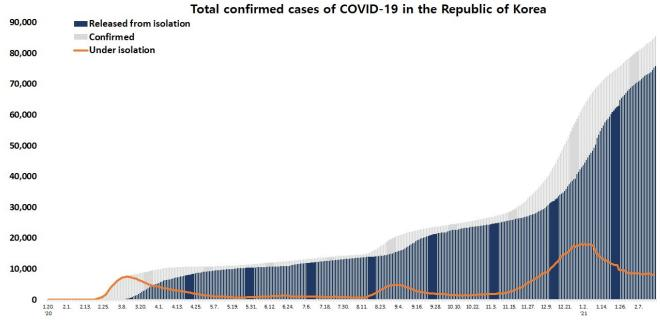
Overall case and test status as of 0:00 today (cumulative since 3 January 2020)

Period			Tosting in	Tested negative			
(since 3 Jan)	Total	otal Confirmed Discharged from isolation isola		Under isolation	Deceased		(PCR)
As of 0:00 17 February 2021 (Wed)	C 200 FC7	84,946	75,360	8,048	1,538	72,410	6,103,211
As of 0:00 18 February 2021 (Thur)	6,303,214	85,567	75,896	8,127	1,544	70,720	6,146,927
Difference	+42,647	+621	+536	+79	+6	-1,690	+43,716

^{*} Based on case data reported to the KDCA

^{**} Testing in progress includes number of completed tests with negative results that are being recorded with delays ** Figures subject to correction based on findings from epidemiological investigations







18 February 2021

Regional distribution of cases as of 0:00 today (cumulative since 3 January 2020)

Domina	New	cases	Total cases	(%)	Incidence rate*
Region	Local	Imported	rotal cases	(%)	(per 100,000)
Seoul	179	6	26,927	(31.47)	276.64
Busan	28	0	3,101	(3.62)	90.89
Daegu	9	0	8,526	(9.96)	349.93
Incheon	16	1	4,207	(4.92)	142.31
Gwangju	12	4	1,970	(2.30)	135.24
Daejeon	12	0	1,169	(1.37)	79.30
Ulsan	6	0	981	(1.15)	85.52
Sejong	1	0	213	(0.25)	62.22
Gyeonggi	237	4	22,043	(25.76)	166.36
Gangwon	3	1	1,785	(2.09)	115.87
Chungbuk	16	1	1,672	(1.95)	104.54
Chungnam	28	0	2,342	(2.74)	110.34
Jeonbuk	5	1	1,105	(1.29)	60.80
Jeonnam	4	0	800	(0.93)	42.90
Gyeongbuk	22	1	3,142	(3.67)	118.01
Gyeongnam	7	0	2,129	(2.49)	63.34
Jeju	5	0	553	(0.65)	82.45
Border Screening	0	12	2,902	(3.39)	-
Total	590	31	85,567	(100)	165.04

^{*} Total (cumulative) number of cases reported since January 2020 of region / Population of region (based on resident registration data of the Ministry of the Interior as of January 2020)

^{*} Incidence rate based on the number of confirmed cases with the address of the reporting institution



18 February 2021

Confirmed cases by gender and age group

		Now cases	(0/)	Total cases	(0/)	Incidence rate*
		New cases (%)		Total cases	(%)	(per 100,000)
Total		621	(100)	85,567	(100)	165.04
Sex	Male	321	(51.69)	42,164	(49.28)	163.03
Sex	Female	300	(48.31)	43,403	(50.72)	167.03
	80 or above	19	(3.06)	4,204	(4.91)	221.35
	70-79	28	(4.51)	6,549	(7.65)	181.56
	60-69	96	(15.46)	13,439	(15.71)	211.83
	50-59	125	(20.13)	15,990	(18.69)	184.49
Age	40-49	77	(12.40)	12,283	(14.35)	146.41
	30-39	127	(20.45)	11,060	(12.93)	156.99
	20-29	83	(13.37)	12,914	(15.09)	189.73
	10-19	29	(4.67)	5,733	(6.70)	116.04
	0-9	37	(5.96)	3,395	(3.97)	81.83

^{*} Total (cumulative) number of cases reported since January 2020 by sex and age / Population by sex and age (based on resident registration data of the Ministry of the Interior as of January 2020)

** Figures subject to correction based on findings from epidemiological investigations

Deaths by gender and age group

		New	(%)	Total	(%)	Case fatality
		deaths	(70)	deaths	(70)	rate (%)
Total		6	(100)	1,544	(100)	1.80
Sex	Male	5	(83.33)	769	(49.81)	1.82
	Female	1	(16.67)	775	(50.19)	1.79
	80 or above	1	(16.67)	875	(56.67)	20.81
	70-79	2	(33.33)	420	(27.20)	6.41
	60-69	2	(33.33)	179	(11.59)	1.33
	50-59	1	(16.67)	51	(3.30)	0.32
Age	40-49	0	(0.00)	12	(0.78)	0.10
	30-39	0	(0.00)	6	(0.39)	0.05
	20-29	0	(0.00)	1	(0.06)	0.01
	10-19	0	(0.00)	0	(0.00)	0.00
	0-9	0	(0.00)	0	(0.00)	0.00

^{*} Case fatality rate (CFR) (%) = Number of deaths / Number of confirmed cases x 100 ** Figures subject to correction based on findings from epidemiological investigations



18 February 2021

AGE DISTRIBUTION OF SEVERE/CRITICAL CASES

2.5. 2.6. 2.7. 2.8. 2.9. 2.10. 2.11. 2.12. 2.13. 2.14. 2.15. 2.16. 2.17. 2.18. 200 197 190 188 189 184 170 161 157 156 156 166 169 **Total** 161

	Severe/Critical	(%)
Total	161	(100.0)
80 and above	33	(20.5)
70-79	59	(36.6)
60-69	53	(32.9)
50-59	13	(8.1)
40-49	3	(1.9)
30-39	0	(0.0)
20-29	0	(0.0)
10-19	0	(0.0)
0-9	0	(0.0)

^{*} Severe/Critical: COVID-19 patients in isolation being treated with high flow oxygen therapy, mechanical ventilator, ECMO (Extracorporeal Membrane Oxygenation), CRRT (Continuous Renal Replacement Therapy)

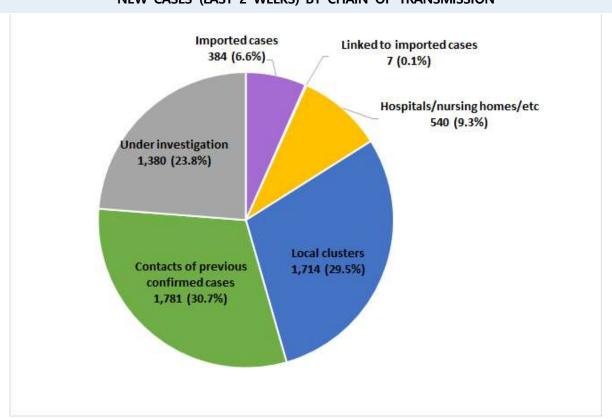
^{*} ICU treatment is decided based on the need for intensive care based on factors such as clinical condition and presence of any underlying medical condition and may differ from severe and critical case classification criteria. The number of severe/critical cases may not match the number of patients in ICU.

^{*} Figures subject to correction based on findings from epidemiological investigations

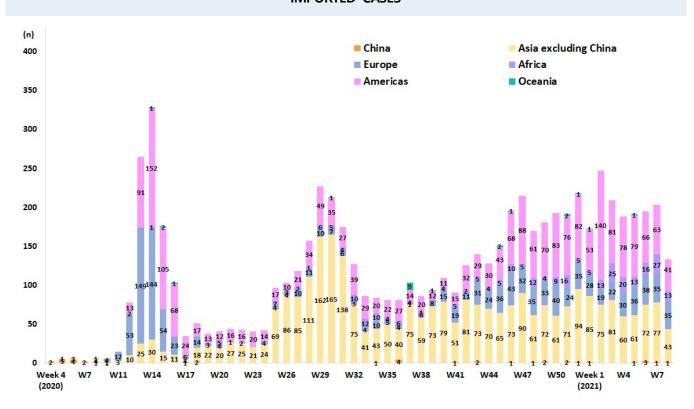


18 February 2021

NEW CASES (LAST 2 WEEKS) BY CHAIN OF TRANSMISSION



IMPORTED CASES





18 February 2021

REGIONAL DISTRIBUTION AND EPIDEMIOLOGICAL LINKS OF CONFIRMED CASES

				C	Confirmed	cases				
				Cl	usters	:				
Region	Total	Imported cases	Sub- total	Shin- cheonji cluster	Other local clusters	Imported related	Other*	Under investigation	New cases	Other major clusters
Seoul	26,927	878	10,025	8	9,923	94	8,827	7,197	185	Past large clusters: • Sarang Jeil Church (1173)
Busan	3,101	131	1,929	12	1,861	56	624	417	28	• Aug 15 Seoul rallies (650) • Seoul Gangseo-gu
Daegu 	8,526	141	6,295	4,512	1,776	7	1,152	938	9	dance lessons (329) • Seoul Jongno-gu
Incheon	4,207	223	1,987	2	1,975	10	1,289	708	17	restaurant / singing class (315) • Nightclubs (277)
Gwangju	1,970	119	1,589	9	1,574	6	127	135	16	Yongjin Woori Jeil Church (221)
Daejeon 	1,169	52	623	2	620	1	313	181	12	• Richway (210) • Guro-gu call center (170)
Ulsan	981	86	688	16	668	4	129	78	6	• Coupang fulfillment center (152)
Sejong 	213	25	96	1	94	1	50	42	1	 Gwangju door-to-door sales
Gyeonggi	22,043	1,449	8,650	29	8,542	79	7,315	4,629	241	(150)Seoul Noryangjin teacher appointment
Gangwon	1,785	67	1,023	17	1,005	1	449	246	4	exam preparation classes (112)
Chung- buk	1,672	89	885	6	872	7	439	259	17	Newly planted churches group (119)Gangseo-gu religious
Chung- nam	2,342	153	1,220	0	1,219	1	580	389	28	facility (258) • Chungbuk hospitals
Jeonbuk	1,105	104	774	1	772	1	122	105	6	(472) • Gyeongbuk Sangju-si BTJ (808)
Jeonnam	800	68	564	1	552	11	92	76	4	Busan/Ulsan janggu lessons (268)
Gyeong- buk	3,142	143	2,195	565	1,629	1	479	325	23	Gyeongnam Jinju-si prayer house (120)
Gyeong- nam	2,129	146	1,326	33	1,261	32	367	290	7	Yongsan-gu construction site (123)
Jeju	553	33	350	0	349	1	96	74	5	(.=-,
Points of Entry	2,902	2,902	0	0	0	0	0	0	12	
Total	85,567 (%)	6,809 (8.0)	40,219 (47.0)	5,214 (6.1)	34,692 (40.5)	313 (0.4)	22,450 (26.2)	16,089 (18.8)	621	

^{*} Includes contacts of confirmed cases ** The interim classification is based on the reporting location, which may change depending on further epidemiological investigation.