

19 February 2021

Local transmission cases as of 0:00 today (cumulative since 3 January 2020)

	Total	City								
	iotai	Seoul	Busan	Daegu	Incheon	Gwangju	Daejeon	Ulsan	Sejong	
New	533	177	16	10	37	3	4	12	1	
Cumulative	79,291	26,226	2,986	8,395	4,021	1,854	1,121	907	189	
		Province								
	Gyeonggi	Gangwon	Chung- buk	Chung- nam	Jeon- buk	Jeon- nam	Gyeong- buk	Gyeong- nam	Jeju	
New	182	5	18	21	3	10	22	9	3	
Cumulative	20,776	1,723	1,601	2,210	1,004	742	3,021	1,992	523	

Imported cases, as of 0:00 today (cumulative since 3 January 2020	Imported cases,	as of 0:00	today (cumul	ative since 3	3 January	2020)
---	-----------------	------------	--------------	---------------	-----------	-------

								,			
	Region/Country						Where	confirmed	Nationality		
	Total	China	Asia ex-China	Europe	America	Africa	Oceania	Point of Entry	Community	Korean	Other
New	28	0	15	4	7	2	0	10	18	17	11
Total	6 927	40	3,046	1,192	2,233	303	23	2,912	3,925	3,723	3,114
Total	6,837	(0.6%)	(44.6%)	(17.4%)	(32.7%)	(4.4%)	(0.3%)	(42.6%)	(57.4%)	(54.5%)	(45.5%)

^{*} Asia excluding China: Philippines 1, Russia 2, UAE 1, Uzbekistan 1, Indonesia 6, Japan 3, Kazakhstan 1, Europe: Hungary 2, Ukraine 1, Czechia 1,

America: US 7, Africa: Ghana 2

Case status, as of 0:00 today (cumulative since 3 January 2020)

	Discharged from isolation	Under isolation	Severe/critical cases	Deceased
As of 0:00 18 February 2021 (Thur)	75,896	8,127	161	1,544
As of 0:00 19 February 2021 (Fri)	76,513	8,065	153	1,550
Difference	(+)617	(-)62	(-)8	(+)6

^{*} Based on case data reported to the KDCA

^{**} Severe/Critical: COVID-19 patients in isolation being treated with high flow oxygen therapy, mechanical ventilator, ECMO (Extracorporeal Membrane Oxygenation), CRRT (Continuous Renal Replacement Therapy)

^{**} Figures subject to correction based on findings from epidemiological investigations



19 February 2021

Recent major local clusters as of 12:00 today

Location	Cluster	New cases	Total cases
Seoul Guro-gu	Workplace	11	12
Seoul Yongsan-gu	University hospital	19	189
Seoul Seongdong-gu	University hospital	4	113
Seoul Songpa-gu	Hagwon	5	28
Seoul Gangbuk-gu	Sauna	5	49
Seoul Goyang-si	Church	16	17
Gyeonggi Pocheon-si	Meat processing factory	11	12
Gyeonggi Namyangju-si	Plastic factory	7	129
Gyeonggi Seongnam-si	Convalescent hospital	18	35
Gyeonggi Yeoju-si	Extended family gathering 2	1	25
Gyeonggi Namyangju / Pocheon	Day and night care center / Manufacturing	4	27
Daejeon Jung-gu	Community center	6	27
Chungnam Asan-si	Heater factory	25	160
Chungbuk Jincheon	Meat processing factory	3	17
Daegu Buk-gu	Hospital	4	23
Gyeongbuk Uiseong-gun	Family gathering	9	10
Gyeongbuk Gyeongsan-si	Family 3	12	34
Busan Yeongdo-gu	Hospital	4	5
Busan Haeundae-gu	Care facility	3	33
Busan Dongnae-gu	Hagwon	6	7
Busan Buk-gu / Ulsan	Funeral home / Golf practice	10	36
Busan Haeundae-gu	Funeral home / Insurance company	5	37

^{*} The specific figures may differ from the daily reported statistics or figures disclosed by local municipalities due to factors such as report timing and differences in the time period considered



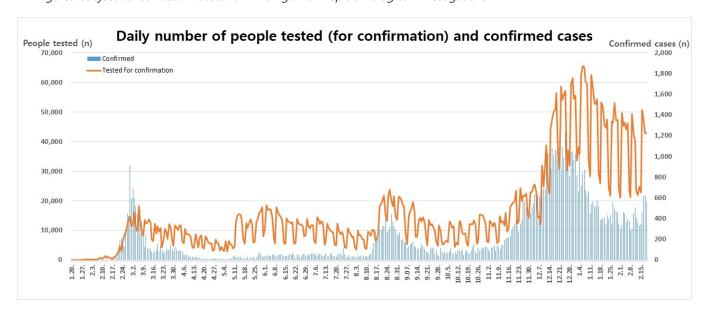
19 February 2021

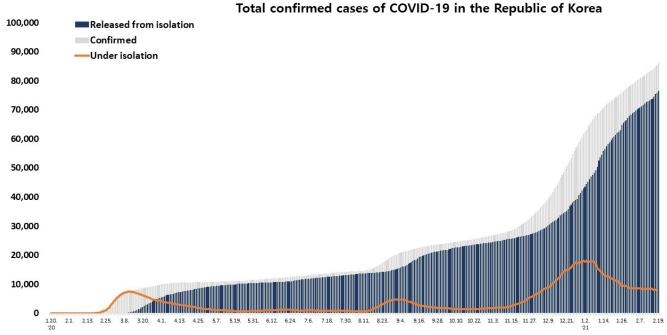
Overall case and test status as of 0:00 today (cumulative since 3 January 2020)

Period			Tocting in	Tested negative				
(since 3 Jan)	Total	Confirmed	Discharged from isolation	Under isolation	Deceased		(PCR)	
As of 0:00 18 February 2021 (Thur)	6,303,214	85,567	75,896	8,127	1,544	70,720	6,146,927	
As of 0:00 19 February 2021 (Fri)	6,345,992	86,128	76,513	8,065	1,550	71,116	6,188,748	
Difference	+42,778	+561	+614	-62	+6	+396	+41,821	

^{*} Based on case data reported to the KDCA

^{**} Testing in progress includes number of completed tests with negative results that are being recorded with delays ** Figures subject to correction based on findings from epidemiological investigations







19 February 2021

Regional distribution of cases as of 0:00 today (cumulative since 3 January 2020)

Danier	New	cases	Tatal asses	(0/)	Incidence rate*	
Region	Local	Imported	Total cases	(%)	(per 100,000)	
Seoul	177	3	27,107	(31.47)	278.49	
Busan	16	0	3,117	(3.62)	91.36	
Daegu	10	1	8,537	(9.91)	350.38	
Incheon	37	1	4,245	(4.93)	143.60	
Gwangju	3	1	1,974	(2.29)	135.51	
Daejeon	4	0	1,173	(1.36)	79.57	
Ulsan	12	0	993	(1.15)	86.57	
Sejong	1	0	214	(0.25)	62.51	
Gyeonggi	182	7	22,232	(25.81)	167.78	
Gangwon	5	2	1,792	(2.08)	116.32	
Chungbuk	18	0	1,690	(1.96)	105.67	
Chungnam	21	3	2,366	(2.75)	111.47	
Jeonbuk	3	0	1,108	(1.29)	60.97	
Jeonnam	10	0	810	(0.94)	43.44	
Gyeongbuk	22	0	3,164	(3.67)	118.84	
Gyeongnam	9	0	2,138	(2.48)	63.61	
Jeju	3	0	556	(0.65)	82.89	
Border Screening	0	10	2,912	(3.38)	-	
Total	533	28	86,128	(100)	166.12	

^{*} Total (cumulative) number of cases reported since January 2020 of region / Population of region (based on resident registration data of the Ministry of the Interior as of January 2020)

^{*} Incidence rate based on the number of confirmed cases with the address of the reporting institution



19 February 2021

Confirmed cases by gender and age group

		New cases (%)		Total cases	(%)	Incidence rate*
		New Cases (76)		Total cases	(70)	(per 100,000)
Total		561	(100)	86,128	(100)	166.12
Sex	Male	268	(47.77)	42,430	(49.26)	164.06
	Female	293	(52.23)	43,698	(50.74)	168.17
	80 or above	36	(6.42)	4,240	(4.92)	223.25
	70-79	33	(5.88)	6,582	(7.64)	182.47
	60-69	72	(12.83)	13,511	(15.69)	212.96
	50-59	93	(16.58)	16,083	(18.67)	185.57
Age	40-49	79	(14.08)	12,362	(14.35)	147.35
	30-39	84	(14.97)	11,145	(12.94)	158.19
	20-29	91	(16.22)	13,004	(15.10)	191.06
	10-19	38	(6.77)	5,771	(6.70)	116.81
	0-9	35	(6.24)	3,430	(3.98)	82.68

^{*} Total (cumulative) number of cases reported since January 2020 by sex and age / Population by sex and age (based on resident registration data of the Ministry of the Interior as of January 2020)

** Figures subject to correction based on findings from epidemiological investigations

Deaths by gender and age group

		New	(%)	Total	(%)	Case fatality
		deaths	(70)	deaths	(70)	rate (%)
Total		6	(100)	1,550	(100)	1.80
Sex	Male	2	(33.33)	772	(49.81)	1.82
	Female	4	(66.67)	778	(50.19)	1.78
	80 or above	4	(66.67)	879	(56.71)	20.73
	70-79	2	(33.33)	422	(27.23)	6.41
	60-69	0	(0.00)	179	(11.55)	1.32
	50-59	0	(0.00)	51	(3.29)	0.32
Age	40-49	0	(0.00)	12	(0.77)	0.10
	30-39	0	(0.00)	6	(0.39)	0.05
	20-29	0	(0.00)	1	(0.06)	0.01
	10-19	0	(0.00)	0	(0.00)	0.00
	0-9	0	(0.00)	0	(0.00)	0.00

^{*} Case fatality rate (CFR) (%) = Number of deaths / Number of confirmed cases x 100 ** Figures subject to correction based on findings from epidemiological investigations



19 February 2021

AGE DISTRIBUTION OF SEVERE/CRITICAL CASES

2.6. 2.7. 2.8. 2.9. 2.10. 2.11. 2.12. 2.13. 2.14. 2.15. 2.16. 2.17. 2.18. 2.19. 197 190 188 189 184 170 161 157 156 156 166 169 153 **Total** 161

	Severe/Critical	(%)
Total	153	(100.0)
80 and above	31	(20.3)
70-79	56	(36.6)
60-69	51	(33.3)
50-59	12	(7.8)
40-49	3	(2.0)
30-39	0	(0.0)
20-29	0	(0.0)
10-19	0	(0.0)
0-9	0	(0.0)

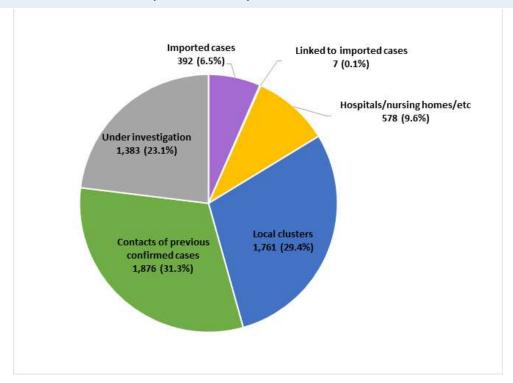
^{*} Severe/Critical: COVID-19 patients in isolation being treated with high flow oxygen therapy, mechanical ventilator, ECMO (Extracorporeal Membrane Oxygenation), CRRT (Continuous Renal Replacement Therapy)

^{*} ICU treatment is decided based on the need for intensive care based on factors such as clinical condition and presence of any underlying medical condition and may differ from severe and critical case classification criteria. The number of severe/critical cases may not match the number of patients in ICU.

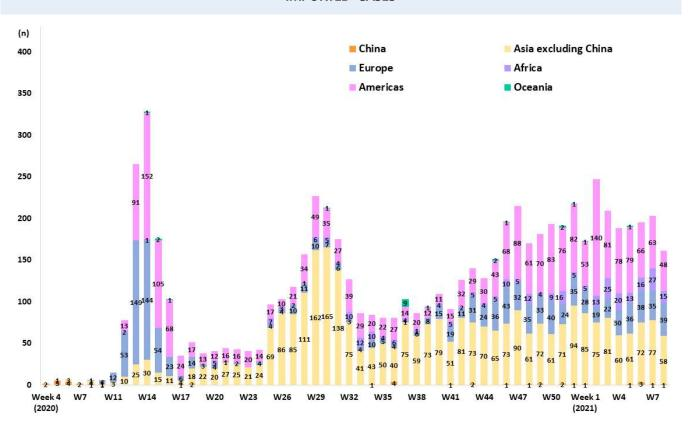
^{*} Figures subject to correction based on findings from epidemiological investigations

19 February 2021

NEW CASES (LAST 2 WEEKS) BY CHAIN OF TRANSMISSION



IMPORTED CASES





19 February 2021

REGIONAL DISTRIBUTION AND EPIDEMIOLOGICAL LINKS OF CONFIRMED CASES

				C	Confirmed	cases				
				Cl	usters					
Region	Total	Imported cases	Sub- total	Shin- cheonji cluster	Other local clusters	Imported related	Other*	Under investigation	New cases	Other major clusters
Seoul	27,107	881	10,095	8	9,993	94	8,912	7,219	180	Past large clusters: • Sarang Jeil Church (1173)
Busan	3,117	131	1,946	12	1,878	56	621	419	16	• Aug 15 Seoul rallies (650) • Seoul Gangseo-gu
Daegu 	8,537	142	6,305	4,512	1,786	7	1,154	936	11	dance lessons (329) • Seoul Jongno-gu
Incheon	4,245	224	2,008	2	1,996	10	1,296	717	38	restaurant / singing class (315) • Nightclubs (277)
Gwangju	1,974	120	1,593	9	1,578	6	126	135	4	Yongjin Woori Jeil Church (221)
Daejeon 	1,173	52	633	2	630	1	308	180	4	Richway (210)Guro-gu call center
Ulsan	993	86	698	16	678	4	131	78	12	 (170) Coupang fulfillment center (152) Gwangju door-to-door sales (150) Seoul Noryangjin teacher appointment
Sejong 	214	25	97	1	95	1	50	42	1	
Gyeonggi	22,232	1,456	8,716	29	8,608	79	7,395	4,665	189	
Gangwon	1,792	69	1,024	17	1,006	1	454	245	7	exam preparation classes (112)
Chung- buk	1,690	89	886	6	873	7	449	266	18	Newly planted churches group (119)Gangseo-gu religious
Chung- nam	2,366	156	1,229	0	1,228	1	591	390	24	facility (258) • Chungbuk hospitals
Jeonbuk	1,108	104	777	1	775	1	121	106	3	(472) • Gyeongbuk Sangju-si BTJ (808)
Jeonnam	810	68	567	1	555	11	97	78	10	Busan/Ulsan janggu lessons (268)
Gyeong- buk	3,164	143	2,216	565	1,650	1	480	325	22	Gyeongnam Jinju-si prayer house (120)
Gyeong- nam	2,138	146	1,330	33	1,265	32	370	292	9	 Yongsan-gu construction site (123)
Jeju	556	33	351	0	350	1	99	73	3	()
Points of Entry	2,912	2,912	0	0	0	0	0	0	10	
Total	86,128 (%)	6,837 (7.9)	40,471 (47.0)	5,214 (6.1)	34,944 (40.6)	313 (0.4)	22,654 (26.3)	16,166 (18.8)	561	

^{*} Includes contacts of confirmed cases ** The interim classification is based on the reporting location, which may change depending on further epidemiological investigation.