

### 3 November 2020

Eocal datisfission cases as of 0.00 today (cumulative since 5 sandary 2020)											
	Total	City									
	TOLAI	Seoul	Busan	Daegu	Incheon	Gwangju	Daejeon	Ulsan	Sejong		
New	46	21	0	0	0	2	0	0	0		
Cumulative	22,982	5,641	534	7,089	940	450	406	120	64		
	Province										
	Gyeonggi	Gangwon	Chung- buk	Chung- nam	Jeon- buk	Jeon- nam	Gyeong- buk	Gyeong- nam	Jeju		
New	15	1	1	6	0	0	0	0	0		
Cumulative	4,788	253	148	495	119	145	1,517	234	39		

### Local transmission cases as of 0:00 today (cumulative since 3 January 2020)

#### Imported cases, as of 0:00 today (cumulative since 3 January 2020)

Region/Country									confirmed	Nationality	
	Total	China	Asia ex-China	Europe	America	Africa	Oceania	Point of Entry	Community	Korean	Other
New	29	0	7	8	13	1	0	12	17	13	16
Tatal	2.025	26	1,927	682	1,071	104	15	1,799	2,026	2,146	1,679
Total	3,825	(0.7%)	(50.4%)	(17.8%)	(28.0%)	(2.7%)	(0.4%)	(47.0%)	(53.0%)	(56.1%)	(43.9%)

\* Asia excluding China: India 2, Russia 3, UAE 1, Japan 1 / Europe: Poland 5, Turkey 1, Hungary 1, Greece 1 / America:: US 13 / Africa: Ethiopia 1

#### Case status, as of 0:00 today (cumulative since 3 January 2020)

	Discharged from isolation	Under isolation	Severe/critical cases	Deceased
As of 0:00 2 November (Mon)	24,395	1,869	49	468
As of 0:00 3 November (Tues)	24,510	1,825	52	472
Difference	(+)115	(-)44	(+)3	(+)4

\* Based on case data reported to the KDCA

\*\* Severe/Critical: patients treated with high flow oxygen therapy, mechanical ventilator, ECMO (Extracorporeal Membrane Oxygenation), CRRT (Continuous Renal Replacement Therapy)

\* Figures subject to correction based on findings from epidemiological investigations



Cluster	Location	New cases	Total cases
Ace Hope Care Center	Seoul Dongdaemun-gu	1	14
Music lessons	Seoul	4	22
Medical clinic	Seoul Songpa-gu	2	17
Lucky Sauna	Seoul Gangnam-gu	1	38
Family	Seoul Guro-gu	1	47
Middle school / fitness facility	Seoul and Gyeonggi	6	40
Alumni golf group	Gyeonggi Province	2	56
Healthcare facility in Gunpo-si and care facility in Anyang-si	Gyeonggi Province	3	62
SRC Convalescent Hospital	Gyeonggi Province Gwangju-si	2	156
Workplace in Asan	Chungnam Province Asan-si	4	23

#### Recent major local clusters as of 12:00 today

\* The specific figures may differ from the daily reported statistics or figures disclosed by local municipalities due to factors such as report timing and differences in the time period considered

- □ Remdesivir has been supplied to 729 patients in 65 hospitals.
- □ Convalescent plasma has been administered to 47 patients in 8 hospitals.
- □ With the end of the year approaching, KDCA reminded the public of infection prevention measures during hiking trips and end-of-the-year social gatherings.



# **Updates on COVID-19 in Republic of Korea**

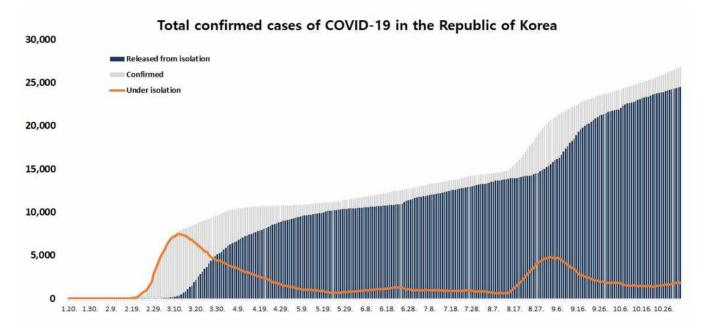
#### 3 November 2020

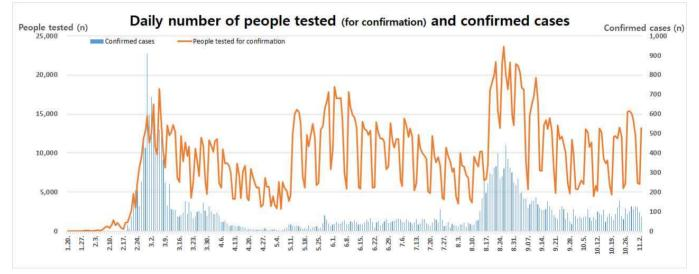
#### Overall case and test status as of 0:00 today (cumulative since 3 January 2020)

Period			Tosting in	Tested negative				
(since 3 Jan)	Total	Confirmed	Discharged from isolation	Under isolation	Deceased	-	(PCR)	
As of 0:00 2 November (Mon)	2,636,650	26,732	24,395	1,869	468	25,524	2,584,394	
As of 0:00 3 November (Tues)	2,649,859	26,807	24,510	1,825	472	25,815	2,597,237	
Difference	+13,209	+75	+115	-44	+4	+291	+12,843	

\* Based on case data reported to the KDCA

\*\* Testing in progress includes number of completed tests with negative results that are being recorded with delays % Figures subject to correction based on findings from epidemiological investigations





#### - 3 -



Total

# **Updates on COVID-19 in Republic of Korea**

### 3 November 2020

51.70

#### Regional distribution of cases as of 0:00 today (cumulative since 3 January 2020) New cases Incidence rate\* Region **Total cases** (%) (per 100,000) Local Imported 21 1 Seoul (22.77)6,103 62.70 0 1 Busan 593 (2.21)17.38 0 0 7,179 (26.78) 294.65 Daegu 0 1 1,052 (3.92) 35.59 Incheon 2 Gwangju 0 516 (1.92) 35.42 0 0 442 (1.65) 29.98 Daejeon 0 0 Ulsan 164 (0.61) 14.30 0 Sejong 0 82 (0.31) 23.95 Gyeonggi 15 12 5,509 (20.55) 41.58 1 0 Gangwon 284 (1.06)18.44 Chungbuk 1 0 193 (0.72) 12.07 Chungnam 6 1 568 (2.12) 26.76 Jeonbuk 0 0 166 (0.62) 9.13 Jeonnam 0 0 190 (0.71)10.19 0 0 Gyeongbuk 1,588 (5.92) 59.64 0 1 320 9.52 Gyeongnam (1.19)0 0 59 Jeju (0.22) 8.80 Border 0 12 1,799 (6.71) \_ Screening

\* Total (cumulative) number of cases reported since January 2020 of region / Population of region (based on resident registration data of the Ministry of the Interior as of January 2020)

26,807

(100)

29

\* Incidence rate based on the number of confirmed cases with the address of the reporting institution

46



#### 3 November 2020

		New cases	(%)	Total cases	(%)	Incidence rate* (per 100,000)
Total		75	(100)	26,807	(100)	51.70
Sov	Male	43	(57.33)	12,503	(46.64)	48.34
Sex	Female	32	(42.67)	14,304	(53.36)	55.05
	80 or above	1	(1.33)	1,158	(4.32)	60.97
	70-79	3	(4.00)	2,133	(7.96)	59.13
	60-69	12	(16.00)	4,253	(15.87)	67.04
	50-59	14	(18.67)	4,909	(18.31)	56.64
Age	40-49	7	(9.33)	3,614	(13.48)	43.08
	30-39	13	(17.33)	3,330	(12.42)	47.27
	20-29	17	(22.67)	5,218	(19.47)	76.66
	10-19	5	(6.67)	1,485	(5.54)	30.06
	0-9	0	(0.00)	707	(2.64)	17.04

### Confirmed cases by gender and age group

\* Total (cumulative) number of cases reported since January 2020 by sex and age / Population by sex and age (based on resident registration data of the Ministry of the Interior as of January 2020)

Deaths by gender and age group										
		New (%) deaths		Total deaths	(%)	Case fatality rate (%)				
Total		4	(100)	472	(100)	1.76				
Sex	Male	0	(0.00)	249	(52.75)	1.99				
Sex	Female	4	(100)	223	(47.25)	1.56				
	80 or above	1	(25.00)	237	(50.21)	20.47				
	70-79	1	(25.00)	153	(32.42)	7.17				
	60-69	1	(25.00)	54	(11.44)	1.27				
	50-59	1	(25.00)	22	(4.66)	0.45				
Age	40-49	0	(0.00)	4	(0.85)	0.11				
	30-39	0	(0.00)	2	(0.42)	0.06				
	20-29	0	(0.00)	0	(0.00)	0.00				
	10-19	0	(0.00)	0	(0.00)	0.00				
	0-9	0	(0.00)	0	(0.00)	0.00				

### Deaths by gender and age group

\* Case fatality rate (CFR) = Number of deaths / Number of confirmed cases x 100





	AGE DISTRIBUTION OF SEVERE/CRITICAL CASES													
	10.21 10.22 10.23 10.24 10.25 10.26 10.27 10.28 10.29 10.30 10.31 11.1 11.2 11.3													
Total	70	62	62	60	53	53	52	52	53	51	54	51	49	52

	Severe/Critical	(	%	)
Total	52	(	100.0	)
80 and above	11	(	21.2	)
70-79	22	(	42.3	)
60-69	12	(	23.1	)
50-59	5	(	9.6	)
40-49	2	(	3.8	)
30-39	0	(	0.0	)
20-29	0	(	0.0	)
10-19	0	(	0.0	)
0-9	0	(	0.0	)

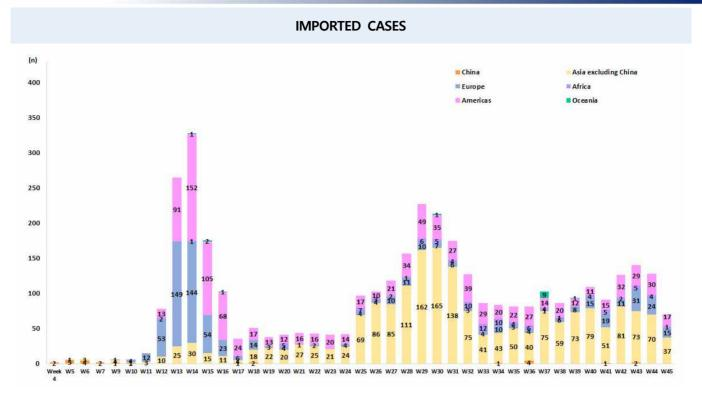
\* Severe/Critical: patients treated with high flow oxygen therapy, mechanical ventilator, ECMO (Extracorporeal Membrane Oxygenation), CRRT (Continuous Renal Replacement Therapy)

\* ICU treatment is decided based on the need for intensive care based on factors such as clinical condition and presence of any underlying medical condition and may differ from severe and critical case classification criteria. The number of severe/critical cases may not match the number of patients in ICU.

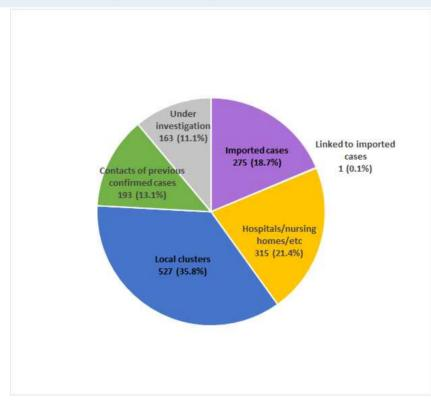
# **Updates on COVID-19 in Republic of Korea**



#### 3 November 2020



#### NEW CASES (LAST 2 WEEKS) BY CHAIN OF TRANSMISSION





# **Updates on COVID-19 in Republic of Korea**

3 November 2020

#### REGIONAL DISTRIBUTION AND EPIDEMIOLOGICAL LINKS OF CONFIRMED CASES

Region	Total	Imported	Sub-	Shin-	usters Other	Imported	Other*	Under	New	Other major clusters
	lota	cases	total	cheonji cluster	local clusters	related	other	investigation	cases	
Seoul	6,103	462	3,364	8	3,282	74	1,184	1,093	22	Past large clusters: • Sarang Jeil Church (1173)
Busan	593	59	423	12	356	55	54	57	1	<ul> <li>Aug 15 Seoul rallies (647)</li> <li>Nightclubs (277)</li> </ul>
Daegu	7,179	90	5,403	4,512	887	4	934	752	0	<ul> <li>Richway (210)</li> <li>Guro-gu call center</li> </ul>
Incheon	1,052	112	690	2	680	8	134	116	1	(170) • Coupang fulfillment
Gwangju	516	66	383	9	368	6	36	31	2	center (152) • Gwangju door-to-door sales (150)
Daejeon	442	36	270	2	268	0	86	50	0	• Fitness/sport facility in Cheonan (123)
Ulsan	164	44	84	16	64	4	21	15	0	<ul> <li>Newly planted churches group (119)</li> <li>SRC Rehabilitation</li> </ul>
Sejong	82	18	50	1	48	1	10	4	0	Hospital
Gyeonggi	5,509	721	3,254	29	3,159	66	848	686	27	
Gangwon	284	31	189	17	171	1	36	28	1	
Chung- buk	193	45	91	6	78	7	32	25	1	
Chung- nam	568	73	350	0	349	1	83	62	7	
Jeonbuk	166	47	75	1	74	0	27	17	0	
Jeonnam	190	45	109	1	106	2	25	11	0	
Gyeong- buk	1,588	71	1,176	565	611	0	200	141	0	
Gyeong- nam	320	86	191	32	156	3	20	23	1	
Jeju	59	20	14	0	13	1	19	6	0	
Ports of Entry	1,799	1,799	0	0	0	0	0	0	12	
Total	26,807 (%)	3,825 (14.2)	16,116 (60.1)	5,213 (19.5)	10,670 (39.7)	233 (0.9)	3,749 (14.1)	3,117 (11.7)	75	

\* Includes contacts of confirmed cases

*X* The interim classification is based on the reporting location, which may change depending on further epidemiological investigation.