

9 November 2020

Local transmission cases as of 0:00 today (cumulative since 3 January 2020)

	Total	City										
	iotai	Seoul	Busan	Daegu	Incheon	Gwangju	Daejeon	Ulsan	Sejong			
New	99	39	0	0 6		0	0	0	0			
Cumulative	23,594	5,891 540 7,106		951	452	409	120	64				
	Province											
	Gyeonggi	Gangwon	Chung- buk	Chung- nam	Jeon- buk	Jeon- nam	Gyeong- buk	Gyeong- nam	Jeju			
New	21	11	2	10	3	2	0	4	0			
Cumulative	4,946	285	154	579	122	150	1,519	266	40			

Imported cases, as of 0:00 today (cumulative since 3 January 2020)

				Where o	onfirmed	Nationality					
	Total	China	Asia ex-China	Europe	America	Africa	Oceania	Point of Entry	Community	Korean	Other
New	27	0	13	8	5	1	0	11	16	16	11
Total	3,959	26	1,975	720	1,110	111	17	1,860	2,099	2,204	1,755
Total	3,333	(0.7%)	(49.9%)	(18.2%)	(28.0%)	(2.8%)	(0.4%)	(47.0%)	(53.0%)	(55.7%)	(44.3%)

^{*} Asia excluding China: Russia 5, Myanmar 2, India 2, Egypt 1, Thailand 1, Philippines 1, Indonesia 1 Europe: Italy 2, Switzerland 1, Slovakia 1, France 1, Poland 1, Ukraine 1, UK 1 America: US 4, Mexico 1 / Africa: Sudan 1

Case status, as of 0:00 today (cumulative since 3 January 2020)

	•		•	
	Discharged from isolation	Under isolation	Severe/critical cases	Deceased
As of 0:00 8 November (Sun)	24,968	1,981	58	478
As of 0:00 9 November (Mon)	25,029	2,044	57	480
Difference	(+)61	(+)63	(-)1	(+)2

^{*} Based on case data reported to the KDCA

^{**} Severe/Critical: patients treated with high flow oxygen therapy, mechanical ventilator, ECMO (Extracorporeal Membrane Oxygenation), CRRT (Continuous Renal Replacement Therapy)

^{*} Figures subject to correction based on findings from epidemiological investigations



9 November 2020

Recent major local clusters as of 12:00 today

Location	Cluster	New cases	Total cases
Seoul Seocho-gu	Building	3	16
Seoul Gangseo-gu	Insurance company	8	34
Seoul Gangnam-gu	Lucky Sauna	2	44
Gyeonggi Yongin-si	Alumni golf group	2	67
Gyeonggi Gunpo-si and Anyang-si	Medical / care facilities	6	110
Seoul, Incheon, and Gyeonggi Province	Middle school / fitness center	2	71
Gangwon Wonju-si	Healthcare device seller business	-	16
Daegu Seo-gu	Daegu Yesu Jungsim Church	5	37
Daegu Dong-gu	Osolgil Dabang Cafe	9	10
Gyeongnam Changwon-si	Family	1	29
Jeonnam Suncheon-si	Bank	6	7

^{*} The specific figures may differ from the daily reported statistics or figures disclosed by local municipalities due to factors such as report timing and differences in the time period considered



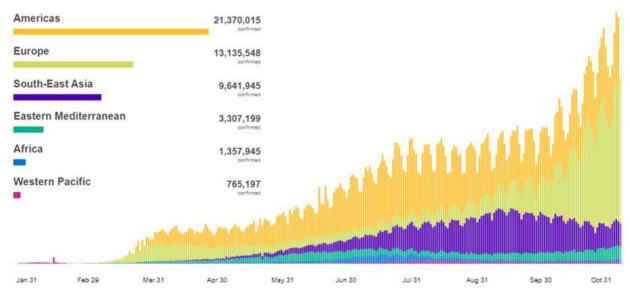
9 November 2020

☐ Weekly risk assessment indicators:

		Week 42 (10.11.~10.17.)	Week 43 (10.18.~10.24.)	Week 44 (10.25.~10.31.)	Week 45 (11.1.~11.7.)
Daily average new	Local	62.1	75.3	86.9	88.7
Daily average new confirmed cases (n)	Imported	18.0	20.0	18.3	21.7
commined cases (ii)	Total	80.1	95.3	105.1	110.4
Transmission chain und investigation (%)(n)	der	11.8(66/561)	8.4(56/667)	12.8(94/736)	12.7(98/773)
Percent of new cases management (i.e. confunder home quaranting	firmed while	Under 80%	Under 80%	Under 80%	Under 80%
New clusters		11	14	16	7
Weekly average severe cases (n)	e/critical	81	69	60	51
Weekly deaths (n)		13	14	7	13

^{*} Figures subject to change based on new findings from epidemiological investigation

☐ As the situation in Europe and other countries become more serious, the global total has recorded 49,578,590 total confirmed cases and 1,245,717 total deaths. There were 441,696 new cases and 6,037 deaths within the last day. (Figures from WHO, as of 8 November)



WHO COVID-19 Dashboard, 8 November 2020



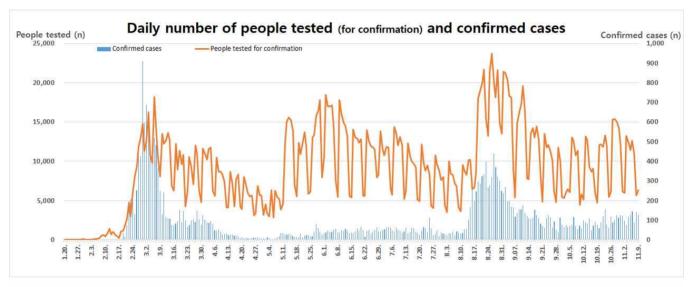
9 November 2020

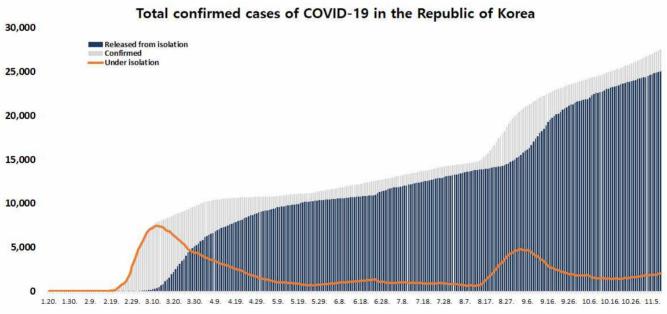
Overall case and test status as of 0:00 today (cumulative since 3 January 2020)

Period			Tested positiv	e (PCR)		Tocting in	Tested negative
(since 3 Jan)	Total	Confirmed	d Discharged Under from isolation isolatio		Deceased		(PCR)
As of 0:00 8 November (Sun)	2,702,880	27,427	24,968	1,981	478	25,648	2,649,805
As of 0:00 9 November (Mon)	2,709,199	27,553	25,029	2,044	480	25,802	2,655,844
Difference	+6,319	+126	+61	+63	+2	+154	+6,039

^{*} Based on case data reported to the KDCA

^{**} Testing in progress includes number of completed tests with negative results that are being recorded with delays ** Figures subject to correction based on findings from epidemiological investigations







9 November 2020

Regional distribution of cases as of 0:00 today (cumulative since 3 January 2020)

Davies	New	cases	Total cases	(0/)	Incidence rate*
Region	Local	Imported	lotal cases	(%)	(per 100,000)
Seoul	39	7	6,372	(23.13)	65.46
Busan	0	2	602	(2.18)	17.64
Daegu	6	0	7,197	(26.12)	295.38
Incheon	1	1	1,067	(3.87)	36.09
Gwangju	0	1	519	(1.88)	35.63
Daejeon	0	0	445	(1.62)	30.19
Ulsan	0	0	166	(0.60)	14.47
Sejong	0	0	82	(0.30)	23.95
Gyeonggi	21	1	5,694	(20.67)	42.97
Gangwon	11	0	316	(1.15)	20.51
Chungbuk	2	2	201	(0.73)	12.57
Chungnam	10	0	654	(2.37)	30.81
Jeonbuk	3	1	171	(0.62)	9.41
Jeonnam	2	0	196	(0.71)	10.51
Gyeongbuk	0	1	1,594	(5.79)	59.87
Gyeongnam	4	0	357	(1.30)	10.62
Jeju	0	0	60	(0.22)	8.95
Border Screening	0	11	1,860	(6.75)	-
Total	99	27	27,553	(100)	53.14

^{*} Total (cumulative) number of cases reported since January 2020 of region / Population of region (based on resident registration data of the Ministry of the Interior as of January 2020)

^{*} Incidence rate based on the number of confirmed cases with the address of the reporting institution



9 November 2020

Confirmed cases by gender and age group

		Now cases	(0/)	Total cases	(0/)	Incidence rate*
		New cases	(%)	Total Cases	(%)	(per 100,000)
Total		126	(100)	27,553	(100)	53.14
Sex	Male	57	(45.24)	12,884	(46.76)	49.82
Sex	Female	69	(54.76)	14,669	(53.24)	56.45
	80 or above	9	(7.14)	1,192	(4.33)	62.76
	70-79	15	(11.90)	2,208	(8.01)	61.21
	60-69	15	(11.90)	4,356	(15.81)	68.66
	50-59	19	(15.08)	5,036	(18.28)	58.11
Age	40-49	19	(15.08)	3,736	(13.56)	44.53
	30-39	25	(19.84)	3,465	(12.58)	49.18
	20-29	15	(11.90)	5,316	(19.29)	78.10
	10-19	6	(4.76)	1,518	(5.51)	30.73
	0-9	3	(2.38)	726	(2.63)	17.50

^{*} Total (cumulative) number of cases reported since January 2020 by sex and age / Population by sex and age (based on resident registration data of the Ministry of the Interior as of January 2020)

Deaths by gender and age group

		New deaths	(%)	Total deaths	(%)	Case fatality rate (%)
Total		2	(100)	480	(100)	1.74
Sex	Male	0	(0.00)	252	(52.50)	1.96
Sex	Female	2	(100)	228	(47.50)	1.55
	80 or above	1	(50.00)	242	(50.42)	20.30
	70-79	1	(50.00)	156	(32.50)	7.07
	60-69	0	(0.00)	54	(11.25)	1.24
	50-59	0	(0.00)	22	(4.58)	0.44
Age	40-49	0	(0.00)	4	(0.83)	0.11
	30-39	0	(0.00)	2	(0.42)	0.06
	20-29	0	(0.00)	0	(0.00)	0.00
	10-19	0	(0.00)	0	(0.00)	0.00
	0-9	0	(0.00)	0	(0.00)	0.00

^{*} Case fatality rate (CFR) = Number of deaths / Number of confirmed cases x 100



9 November 2020

	AGE DISTRIBUTION OF SEVERE/CRITICAL CASES											
	10.27 10.28 10.29 10.30 10.31 11.1 11.2 11.3 11.4 11.5 11.6 11.7 11.8 11.9											
Total	Total 52 52 53 51 54 51 49 52 53 51 50 53 58 57											

	Severe/Critical	(%)
Total	57	(100.0)
80 and above	12	(21.1)
70-79	26	(45.6)
60-69	13	(22.8)
50-59	4	(7.0)
40-49	2	(3.5)
30-39	0	(0.0)
20-29	0	(0.0)
10-19	0	(0.0)
0-9	0	(0.0)

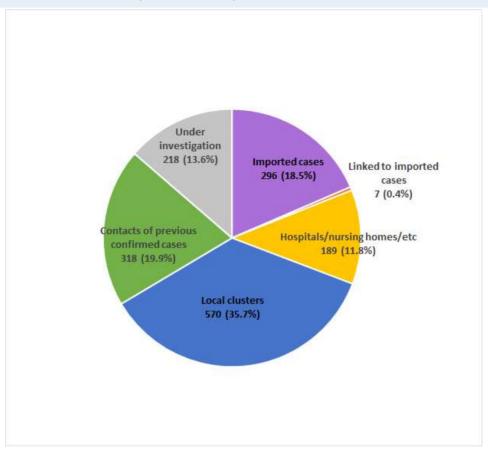
^{*} Severe/Critical: patients treated with high flow oxygen therapy, mechanical ventilator, ECMO (Extracorporeal Membrane Oxygenation), CRRT (Continuous Renal Replacement Therapy)

^{*} ICU treatment is decided based on the need for intensive care based on factors such as clinical condition and presence of any underlying medical condition and may differ from severe and critical case classification criteria. The number of severe/critical cases may not match the number of patients in ICU.

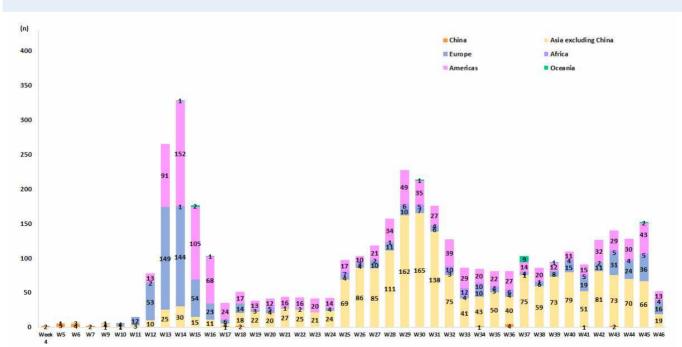


9 November 2020

NEW CASES (LAST 2 WEEKS) BY CHAIN OF TRANSMISSION



IMPORTED CASES





9 November 2020

REGIONAL DISTRIBUTION AND EPIDEMIOLOGICAL LINKS OF CONFIRMED CASES

Confirmed cases										
					usters	a cases				
Region	Total	Imported cases	Sub- total	Shin- cheonji cluster	Other local clusters	Imported related	Other*	Under investigation	New cases	Other major clusters
Seoul	6,372	481	3,505	8	3,420	77	1,246	1,140	46	Past large clusters: • Sarang Jeil Church (1,173)
Busan	602	62	424	12	357	55	57	59	2	• Aug 15 Seoul rallies (650) • Nightclubs (277)
Daegu	7,197	91	5,413	4,512	897	4	938	755	6	• Yong-in Woori Jeil Church (221)
Incheon	1,067	116	698	2	687	9	135	118	2	Richway (210)Guro-gu call center (170)
Gwangju	519	67	385	9	370	6	35	32	1	• Coupang fulfillment center (152)
Daejeon	445	36	270	2	268	0	87	52	0	Gwangju door-to-door sales (150)
Ulsan	166	46	84	16	64	4	21	15	0	Newly planted churches group (119)
Sejong	82	18	50	1	48	1	10	4	0	
Gyeonggi	5,694	748	3,348	29	3,251	68	888	710	22	
Gangwon	316	31	196	17	178	1	51	38	11	
Chung- buk	201	47	94	6	81	7	39	21	4	
Chung- nam	654	75	391	0	390	1	113	75	10	
Jeonbuk	171	49	76	1	75	0	28	18	4	
Jeonnam	196	46	109	1	106	2	30	11	2	
Gyeong- buk	1,594	75	1,177	565	612	0	200	142	1	
Gyeong- nam	357	91	219	32	184	3	21	26	4	
Jeju	60	20	15	0	14	1	19	6	0	
Ports of Entry	1,860	1,860	0	0	0	0	0	0	11	
Total	27,553 (%)	3,959 (14.4)	16,454 (59.7)	5,213 (18.9)	11,002 (39.9)	239 (0.9)	3,918 (14.2)	3,222 (11.7)	126	

^{*} Includes contacts of confirmed cases

^{**} The interim classification is based on the reporting location, which may change depending on further epidemiological investigation.