

6 November 2020

	Total	City										
	I Otal	Seoul	Busan	Daegu	Incheon	Gwangju	Daejeon	Ulsan	Sejong			
New	117	38	0	0	0	0	0	0	0			
Cumulative	23,305	5,764	538	7,092	947	450	407	120	64			
	Province											
	Gyeonggi	Gangwon	Chung- buk	Chung- nam	Jeon- buk	Jeon- nam	Gyeong- buk	Gyeong- nam	Jeju			
New	34	7	0	25	0	0	0	13	0			
Cumulative	4,886	261	150	553	119	145	1,517	252	40			

Local transmission cases as of 0:00 today (cumulative since 3 January 2020)

Imported cases, as of 0:00 today (cumulative since 3 January 2020)

	Region/Country								confirmed	Nationality	
	Total	China	Asia ex-China	Europe	America	Africa	Oceania	Point of Entry	Community	Korean	Other
New	28	0	9	4	12	1	2	11	17	5	23
Tatal	2 000	26	1,952	699	1,091	105	17	1,827	2,063	2,165	1,725
Total	3,890	(0.7%)	(50.2%)	(18.0%)	(28.0%)	(2.7%)	(0.4%)	(47.0%)	(53.0%)	(55.7%)	(44.3%)

* Asia excluding China: Uzbekistan 1, India 1, Indonesia 3, Russia 3, Myanmar 1, Europe: Turkey 1, Germany 2, Austria 1, America: US 12, Africa: Tunisia 1, Oceania: Australia 2

Case status, as of 0:00 today (cumulative since 3 January 2020)

	Discharged from isolation	Under isolation	Severe/critical cases	Deceased
As of 0:00 5 November (Thur)	24,735	1,840	51	475
As of 0:00 6 November (Fri)	24,821	1,898	50	476
Difference	(+)86	(+)58	(-)1	(+)1

* Based on case data reported to the KDCA

** Severe/Critical: patients treated with high flow oxygen therapy, mechanical ventilator, ECMO (Extracorporeal Membrane Oxygenation), CRRT (Continuous Renal Replacement Therapy)

* Figures subject to correction based on findings from epidemiological investigations



6 November 2020

Recent major local clusters as of 12:00 today

Cluster	Location	New cases	Total cases
Insurance company	Seoul Gangseo-gu	-	17
Marketplace	Seoul Songpa-gu	-	8
Securities brokerage firm	Seoul Yeongdeungpo-gu	3	14
Ace Hope Care Center	Seoul Dongdaemun-gu	2	25
Social gathering	Seoul Gangnam-gu and Seocho-gu	2	33
Middleschool/fitness center in Seoul Metropolitan area	Seoul, Gyeonggi province	2	64
Alumni golf group	Gyeonggi Province Yongin-si	3	59
Call center	Chungnam Province Sinbu-dong	9	30
Family in Changwon-si	Gyeongnam Province Changwon-si	12	21

* The specific figures may differ from the daily reported statistics or figures disclosed by local municipalities due to factors such as report timing and differences in the time period considered



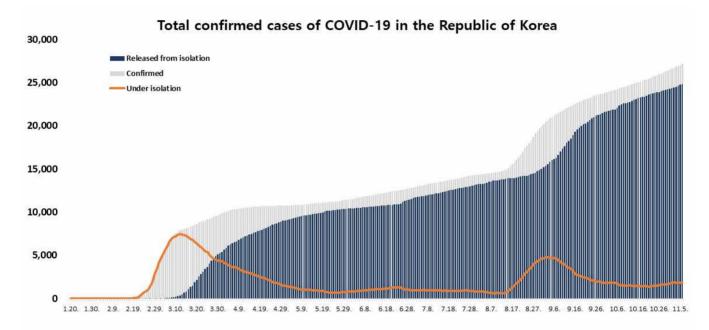
6 November 2020

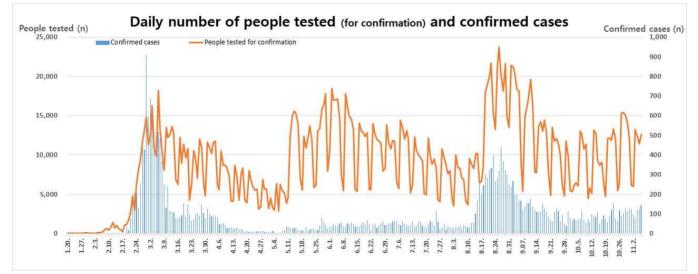
Overall case and test status as of 0:00 today (cumulative since 3 January 2020)

Period			Tested positiv	Tosting in	Tested negative		
(since 3 Jan)	Total	Confirmed	Discharged from isolation	Under isolation	Deceased	-	(PCR)
As of 0:00 5 November (Thur)	2,673,706	27,050	24,735	1,840	475	25,062	2,621,594
As of 0:00 6 November (Fri)	2,686,314	27,195	24,821	1,898	476	25,629	2,633,490
Difference	+12,608	+145	+86	+58	+1	+567	+11,896

* Based on case data reported to the KDCA

** Testing in progress includes number of completed tests with negative results that are being recorded with delays % Figures subject to correction based on findings from epidemiological investigations





- 3 -



6 November 2020

			day (cumulative			
Region	New	cases	Total cases	(%)	Incidence rate*	
	Local	Imported		(10)	(per 100,000)	
Seoul	38	2	6,235	(22.93)	64.06	
Busan	0	0	598	(2.20)	17.53	
Daegu	0	0	7,183	(26.41)	294.81	
Incheon	0	0	1,061	(3.90)	35.89	
Gwangju	0	0	516	(1.90)	35.42	
Daejeon	0	0	443	(1.63)	30.05	
Ulsan	0	0	165	(0.61)	14.38	
Sejong	0	0	82	(0.30)	23.95	
Gyeonggi	34	13	5,626	(20.69)	42.46	
Gangwon	7	0	292	(1.07)	18.95	
Chungbuk	0	0	195	(0.72)	12.19	
Chungnam	25	0	626	(2.30)	29.49	
Jeonbuk	0	1	167	(0.61)	9.19	
Jeonnam	0	0	190	(0.70)	10.19	
Gyeongbuk	0	1	1,591	(5.85)	59.76	
Gyeongnam	13	0	338	(1.24)	10.06	
Jeju	0	0	60	(0.22)	8.95	
Border Screening	0	11	1,827	(6.72)	-	
Total	117	28	27,195	(100)	52.45	

Regional distribution of cases as of 0:00 today (cumulative since 3 January 2020)

* Total (cumulative) number of cases reported since January 2020 of region / Population of region (based on resident registration data of the Ministry of the Interior as of January 2020)

* Incidence rate based on the number of confirmed cases with the address of the reporting institution



6 November 2020

		New cases	(%)	Total cases	(%)	Incidence rate* (per 100,000)
Total		145	(100)	27,195	(100)	52.45
Sov	Male	74	(51.03)	12,701	(46.70)	49.11
Sex	Female	71	(48.97)	14,494	(53.30)	55.78
	80 or above	5	(3.45)	1,170	(4.30)	61.60
	70-79	9	(6.21)	2,158	(7.94)	59.83
	60-69	13	(8.97)	4,304	(15.83)	67.84
	50-59	28	(19.31)	4,986	(18.33)	57.53
Age	40-49	26	(17.93)	3,674	(13.51)	43.79
	30-39	24	(16.55)	3,399	(12.50)	48.25
	20-29	24	(16.55)	5,282	(19.42)	77.60
	10-19	7	(4.83)	1,503	(5.53)	30.42
	0-9	9	(6.21)	719	(2.64)	17.33

Confirmed cases by gender and age group

* Total (cumulative) number of cases reported since January 2020 by sex and age / Population by sex and age (based on resident registration data of the Ministry of the Interior as of January 2020)

Deaths by gender and age group										
		New (%) deaths		Total deaths	(%)	Case fatality rate (%)				
Total		1	(100)	476	(100)	1.75				
Sex	Male	1	(100)	251	(52.73)	1.98				
Sex	Female	0	(0.00)	225	(47.27)	1.55				
	80 or above	0	(0.00)	239	(50.21)	20.43				
	70-79	1	(100)	155	(32.56)	7.18				
	60-69	0	(0.00)	54	(11.34)	1.25				
	50-59	0	(0.00)	22	(4.62)	0.44				
Age	40-49	0	(0.00)	4	(0.84)	0.11				
	30-39	0	(0.00)	2	(0.42)	0.06				
	20-29	0	(0.00)	0	(0.00)	0.00				
	10-19	0	(0.00)	0	(0.00)	0.00				
	0-9	0	(0.00)	0	(0.00)	0.00				

Deaths by gender and age group

* Case fatality rate (CFR) = Number of deaths / Number of confirmed cases x 100



6 November 2020

	AGE DISTRIBUTION OF SEVERE/CRITICAL CASES													
	10.24	10.25	10.26	10.27	10.28	10.29	10.30	10.31	11.1	11.2	11.3	11.4	11.5	11.6
Total	60	53	53	52	52	53	51	54	51	49	52	53	51	50

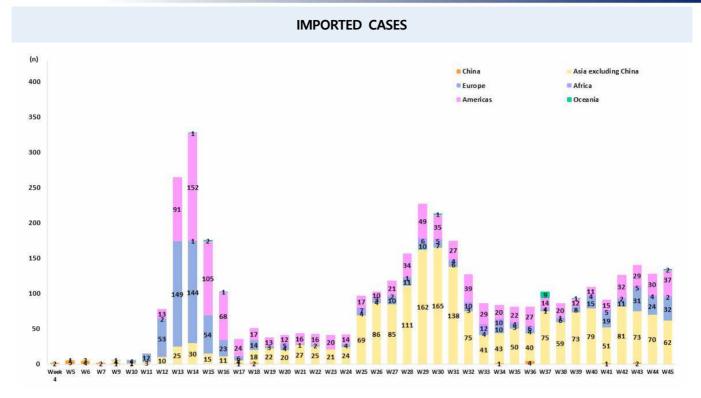
	Severe/Critical	(%)
Total	50	(100.0)
80 and above	11	(22.0)
70-79	23	(46.0)
60-69	12	(24.0)
50-59	3	(6.0)
40-49	1	(2.0)
30-39	0	(0.0)
20-29	0	(0.0)
10-19	0	(0.0)
0-9	0	(0.0)

* Severe/Critical: patients treated with high flow oxygen therapy, mechanical ventilator, ECMO (Extracorporeal Membrane Oxygenation), CRRT (Continuous Renal Replacement Therapy)

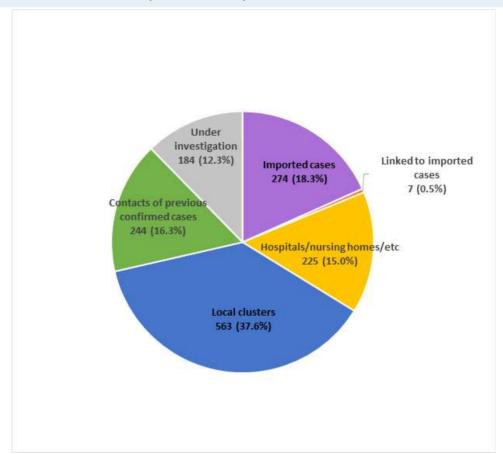
* ICU treatment is decided based on the need for intensive care based on factors such as clinical condition and presence of any underlying medical condition and may differ from severe and critical case classification criteria. The number of severe/critical cases may not match the number of patients in ICU.



6 November 2020



NEW CASES (LAST 2 WEEKS) BY CHAIN OF TRANSMISSION





6 November 2020

REGIONAL DISTRIBUTION AND EPIDEMIOLOGICAL LINKS OF CONFIRMED CASES

Region	Total	Imported cases	Sub- total	Shin- cheonji cluster	Usters Other local clusters	Imported related	Other*	Under investigation	New cases	Other major clusters
Seoul	6,235	471	3,423	8	3,338	77	1,225	1,116	40	Past large clusters: • Sarang Jeil Church (1173)
Busan	598	60	424	12	357	55	56	58	0	 Aug 15 Seoul rallies (647) Nightclubs (277)
Daegu	7,183	91	5,405	4,512	889	4	934	753	0	• Richway (210) • Guro-gu call center
Incheon	1,061	114	696	2	685	9	134	117	0	(170) • Coupang fulfillment center (152)
Gwangju	516	66	385	9	370	6	34	31	0	• Gwangju door-to-door sales (150)
Daejeon	443	36	270	2	268	0	87	50	0	Fitness/sport facility in Cheonan (123)
Ulsan	165	45	84	16	64	4	21	15	0	 Newly planted churches group (119) SRC Rehabilitation
Sejong	82	18	50	1	48	1	10	4	0	Hospital
Gyeonggi	5,626	740	3,320	29	3,223	68	866	700	47	
Gangwon	292	31	191	17	173	1	38	32	7	
Chung- buk	195	45	94	6	81	7	35	21	0	
Chung- nam	626	73	387	0	386	1	99	67	25	
Jeonbuk	167	48	75	1	74	0	27	17	1	
Jeonnam	190	45	109	1	106	2	25	11	0	
Gyeong- buk	1,591	74	1,176	565	611	0	200	141	1	
Gyeong- nam	338	86	208	32	173	3	20	24	13	
Jeju	60	20	15	0	14	1	19	6	0	
Ports of Entry	1,827	1,827	0	0	0	0	0	0	11	
Total	27,195 (%)	3,890 (14.3)	16,312 (60.0)	5,213 (19.2)	10,860 (39.9)	239 (0.9)	3,830 (14.1)	3,163 (11.6)	145	

* Includes contacts of confirmed cases X The interim classification is based on the reporting location, which may change depending on further epidemiological investigation.