

18 December 2020

## Local transmission cases as of 0:00 today (cumulative since 3 January 2020)

	Total	City								
		Seoul	Busan	Daegu	Incheon	Gwangju	Daejeon	Ulsan	Sejong	
New	1,036	393	39	20	64	3	5	30	0	
Cumulative	42,483	13,256	1,340	7,349	1,995	755	645	471	106	
	Province									
	Gyeonggi	Gangwon	Chung- buk	Chung- nam	Jeon- buk	Jeon- nam	Gyeong- buk	Gyeong- nam	Jeju	
New	300	18	30	16	12	5	31	43	27	
Cumulative	10,169	828	588	1,123	560	436	1,838	871	153	

### Imported cases, as of 0:00 today (cumulative since 3 January 2020)

	Region/Country							Where	confirmed	Nationality	
	Total	China	Asia ex-China	Europe	America	Africa	Oceania	Point of Entry	Community	Korean	Other
New	26	0	9	2	13	1	1	9	17	17	9
Total	5,032	32	2,379	908	1,530	163	20	2,320	2,712	2,737	2,295
iotai	3,032	(0.6%)	(47.3%)	(18.1%)	(30.4%)	(3.2%)	(0.4%)	(46.1%)	(53.9%)	(54.4%)	(45.6%)

<sup>\*</sup> Asia (excluding China): Myanmar 1, Indonesia 7, Japan 1 / Europe: Germany 2 / Americas: US 13 / Africa: South Africa 1 / Oceania: Australia 1

### Case status, as of 0:00 today (cumulative since 3 January 2020)

	Discharged from isolation	Under isolation	Severe/critical cases	Deceased
As of 0:00 17 December (Thur)	33,610	12,209	242	634
As of 0:00 18 December (Fri)	33,982	12,888	246	645
Difference	(+)372	(+)679	(+)4	(+)11

<sup>\*</sup> Based on case data reported to the KDCA

<sup>\*\*</sup> Severe/Critical: patients treated with high flow oxygen therapy, mechanical ventilator, ECMO (Extracorporeal Membrane Oxygenation), CRRT (Continuous Renal Replacement Therapy)

<sup>\*</sup> Figures subject to correction based on findings from epidemiological investigations



18 December 2020

## Recent major local clusters as of 12:00 today

Location	Cluster	New cases	Total cases
Seoul Seongbuk-gu	Religious facility	14	15
Seoul Jung-gu	Financial company	12	13
Seoul Yongsan-gu	Construction site	12	88
Gyeonggi Bucheon-si	Semiconductor company	13	14
Gyeonggi Ansan-si	Fabric manufacturing plant	23	24
Gyeonggi Goyang-si	Convalescent hospital	7	37
Gangwon Pyeongchang-gun	Ski resort	6	17
Daejeon Yuseong-gu	Manufacturing company	11	12
Chungnam Dangjin-si	Religious facility	6	125
Chungbuk Goesan-gun	Hospital	14	22
Daegu Nam-gu	Religious facility	11	12
Daegu Jung-gu	Religious facility	8	30
Gyeongbuk Gyeongju-si	Family	5	17
Busan Dong-gu	Building office	6	23
Busan Dongnae-gu	Public bath	9	18
Ulsan Nam-gu	Convalescent hospital	22	229
Jeju Jeju-si	Religious facility	25	44
Jeju Jeju-si	Mission group	2	8

<sup>\*</sup> The specific figures may differ from the daily reported statistics or figures disclosed by local municipalities due to factors such as report timing and differences in the time period considered



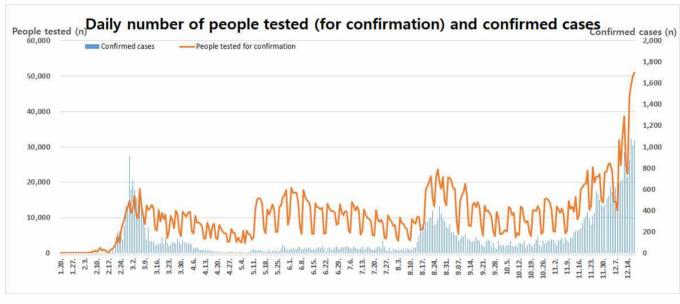
18 December 2020

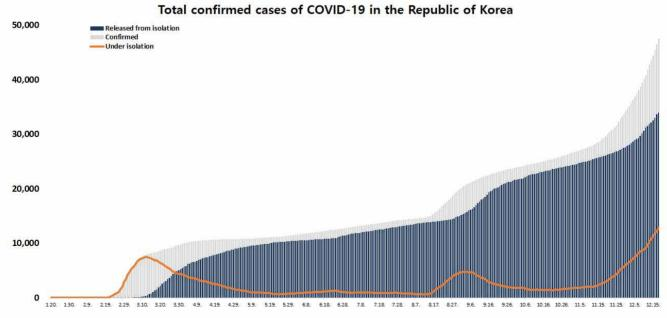
## Overall case and test status as of 0:00 today (cumulative since 3 January 2020)

Period	Tested positive (PCR)						Tested negative	
(since 3 Jan)	Total	Confirmed		Under isolation	Deceased		(PCR)	
As of 0:00 17 December (Thur)	3,538,840	46,453	33,610	12,209	634	99,258	3,393,129	
As of 0:00 18 December (Fri)	3,589,795	47,515	33,982	12,888	645	110,618	3,431,662	
Difference	+50,955	+1,062	+372	+679	+11	+11,360	+38,533	

<sup>\*</sup> Based on case data reported to the KDCA

<sup>\*\*</sup> Testing in progress includes number of completed tests with negative results that are being recorded with delays \*\* Figures subject to correction based on findings from epidemiological investigations







18 December 2020

## Regional distribution of cases as of 0:00 today (cumulative since 3 January 2020)

Davies	New	cases	Total cases	(0/)	Incidence rate*	
Region	Local	Imported	lotal cases	(%)	(per 100,000)	
Seoul	393	5	13,856	(29.16)	142.35	
Busan	39	0	1,421	(2.99)	41.65	
Daegu	20	0	7,452	(15.68)	305.85	
Incheon	64	1	2,141	(4.51)	72.43	
Gwangju	3	1	843	(1.77)	57.87	
Daejeon	5	0	688	(1.45)	46.67	
Ulsan	30	1	530	(1.12)	46.21	
Sejong	0	0	128	(0.27)	37.39	
Gyeonggi	300	1	11,172	(23.51)	84.31	
Gangwon	18	0	869	(1.83)	56.41	
Chungbuk	30	1	653	(1.37)	40.83	
Chungnam	16	2	1,228	(2.58)	57.86	
Jeonbuk	12	4	631	(1.33)	34.72	
Jeonnam	5	0	490	(1.03)	26.28	
Gyeongbuk	31	0	1,933	(4.07)	72.60	
Gyeongnam	43	1	979	(2.06)	29.13	
Jeju	27	0	181	(0.38)	26.98	
Border Screening	0	9	2,320	(4.88)	-	
Total	1,036	26	47,515	(100)	91.64	

<sup>\*</sup> Total (cumulative) number of cases reported since January 2020 of region / Population of region (based on resident registration data of the Ministry of the Interior as of January 2020)

<sup>\*</sup> Incidence rate based on the number of confirmed cases with the address of the reporting institution



18 December 2020

## Confirmed cases by gender and age group

		Now sasas	(0/)	Total cases	(%)	Incidence rate*
		New cases (%)		Total Cases	(70)	(per 100,000)
Total		1,062	(100)	47,515	(100)	91.64
Sex	Male	485	(45.67)	22,771	(47.92)	88.05
Sex	Female	577	(54.33)	24,744	(52.08)	95.23
	80 or above	66	(6.21)	2,250	(4.74)	118.47
	70-79	90	(8.47)	3,730	(7.85)	103.41
	60-69	186	(17.51)	7,358	(15.49)	115.98
	50-59	225	(21.19)	8,754	(18.42)	101.00
Age	40-49	134	(12.62)	6,669	(14.04)	79.49
	30-39	132	(12.43)	6,044	(12.72)	85.79
	20-29	123	(11.58)	8,183	(17.22)	120.22
	10-19	66	(6.21)	2,969	(6.25)	60.10
	0-9	40	(3.77)	1,558	(3.28)	37.55

<sup>\*</sup> Total (cumulative) number of cases reported since January 2020 by sex and age / Population by sex and age (based on resident registration data of the Ministry of the Interior as of January 2020)

\*\* Figures subject to correction based on findings from epidemiological investigations

## Deaths by gender and age group

		New deaths	(%)	Total deaths	(%)	Case fatality rate (%)
Total		11	(100)	645	(100)	1.36
	Male	5	(45.45)	336	(52.09)	1.48
Sex	Female	6	(54.55)	309	(47.91)	1.25
	80 or above	8	(72.73)	337	(52.25)	14.98
	70-79	3	(27.27)	197	(30.54)	5.28
	60-69	0	(0.00)	77	(11.94)	1.05
	50-59	0	(0.00)	26	(4.03)	0.30
Age	40-49	0	(0.00)	6	(0.93)	0.09
	30-39	0	(0.00)	2	(0.31)	0.03
	20-29	0	(0.00)	0	(0.00)	0.00
	10-19	0	(0.00)	0	(0.00)	0.00
	0-9	0	(0.00)	0	(0.00)	0.00

<sup>\*</sup> Case fatality rate (CFR) (%) = Number of deaths / Number of confirmed cases x 100 \*\* Figures subject to correction based on findings from epidemiological investigations



18 December 2020

### AGE DISTRIBUTION OF SEVERE/CRITICAL CASES

12.5. 12.6. 12.7. 12.8. 12.9. 12.10. 12.11. 12.12. 12.13. 12.14. 12.15. 12.16. 12.17. 12.18.

**Total** 121 125 126 134 149 172 169 179 179 185 205 226 242 246

	Severe/Critical	(	%	)
Total	246	(	100.0	)
80 and above	51	(	20.7	)
70-79	93	(	37.8	)
60-69	66	(	26.8	)
50-59	29	(	11.8	)
40-49	4	(	1.6	)
30-39	2	(	0.8	)
20-29	1	(	0.4	)
10-19	0	(	0.0	)
0-9	0	(	0.0	)

<sup>\*</sup> Severe/Critical: patients treated with high flow oxygen therapy, mechanical ventilator, ECMO (Extracorporeal Membrane Oxygenation), CRRT (Continuous Renal Replacement Therapy)

<sup>\*</sup> ICU treatment is decided based on the need for intensive care based on factors such as clinical condition and presence of any underlying medical condition and may differ from severe and critical case classification criteria. The number of severe/critical cases may not match the number of patients in ICU.

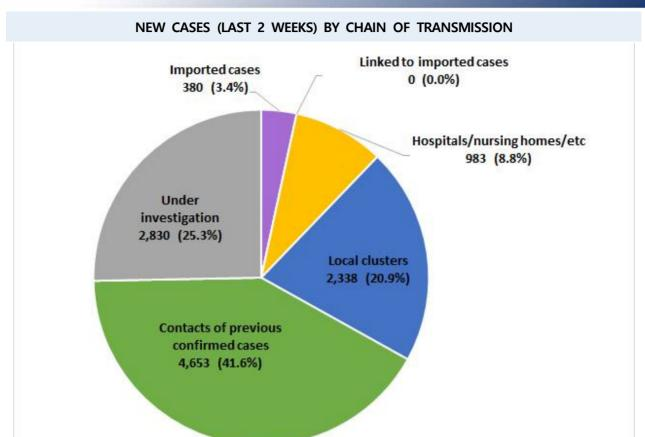
<sup>\*</sup> Figures subject to correction based on findings from epidemiological investigations



50

## **Updates on COVID-19 in Republic of Korea**

18 December 2020





**IMPORTED CASES** 



18 December 2020

### REGIONAL DISTRIBUTION AND EPIDEMIOLOGICAL LINKS OF CONFIRMED CASES

Confirmed cases										
				Cl	usters	:				
Region	Total	Imported cases	Sub- total	Shin- cheonji cluster	Other local clusters	Imported related	Other*	Under investigation	New cases	Other major clusters
Seoul	13,856	600	5,953	8	5,865	80	4,239	3,064	398	Past large clusters: • Sarang Jeil Church (1173)
Busan	1,421	81	935	12	868	55	257	148	39	<ul><li>Aug 15 Seoul rallies (650)</li><li>Nightclubs (277)</li></ul>
Daegu	7,452	103	5,578	4,512	1,059	7	984	787	20	Yongjin Woori Jeil     Church (221)
Incheon	2,141	146	1,105	2	1,094	9	574	316	65	• Richway (210) • Guro-gu call center (170)
Gwangju	843	88	618	9	603	6	74	63	4	• Gyeonggi SRC Convalescent Hospital
Daejeon	688	43	375	2	372	1	177	93	5	(163) • Coupang fulfillment
Ulsan	530	59	389	16	369	4	53	29	31	center (152) • Gwangju door-to-door sales
Sejong	128	22	70	1	68	1	20	16	0	(150) • Newly planted
Gyeonggi	11,172	1,003	4,810	29	4,713	68	3,368	1,991	301	churches group (119)
Gangwon	869	41	576	17	558	1	152	100	18	
Chung- buk	653	65	264	6	251	7	218	106	31	
Chung- nam	1,228	105	686	0	685	1	273	164	18	
Jeonbuk	631	71	414	1	413	0	95	51	16	
Jeonnam	490	54	337	1	334	2	59	40	5	
Gyeong- buk	1,933	95	1,390	565	825	0	273	175	31	
Gyeong- nam	979	108	591	32	556	3	164	116	44	
Jeju	181	28	62	0	61	1	58	33	27	
Ports of Entry	2,320	2,320	0	0	0	0	0	0	9	
Total	47,515 (%)	5,032 (10.6)	24,153 (50.8)	5,213 (11.0)	18,694 (39.3)	246 (0.5)	11,038 (23.2)	7,292 (15.3)	1,062	

<sup>\*</sup> Includes contacts of confirmed cases \*\* The interim classification is based on the reporting location, which may change depending on further epidemiological investigation.